

MTL / SEC / 2023-24 / 57

Date: 10.11.2023

To, The Secretary, Bombay Stock Exchange Limited, Floor 25, P. J. Towers Dalal Street Mumbai- 400001 (MH)

Dear Sir/Madam,

SCRIP Code No.: 511768 (MASTERTR)

Subject: GLIMPSE OF FINANCIAL PERFORMANCE AND HIGHLIGHTS FOR THE QUARTER AND HALF YEAR ENDED SEPTEMBER 30, 2023.

In pursuance to the provisions of Regulations 30 of SEBI (Listing Obligations and Disclosure Requirements) Regulations, 2015, please find attached herewith Glimpse of Financial Performance and highlights for the Quarter and half year ended September 30, 2023.

You are requested to take the above mentioned information on your records.

Thanking You

Yours Faithfully
For Master Trust Limited

Vikas Gupta Company Secretary and Compliance Officer

Encl.: as above



# HIGHLIGHTS



MASTER TRUST LIMITED



Snapshot

Wide range of Trading & Investment Solutions

Presence Across India

Q2'24 Performance

Daily Average Trading Turnover

Online & Offline Broking Share Ratio

Financial Highlights





## About us

mastertrust Group is one of India's leading diversified financial services conglomerate. It provides a broad range of financial products and services to individuals and corporates. Established in 1985, mastertrust Group has been driven by a vision to be a well-diversified financial shop for wealth creation and to be an ideal service provider in the domain of business.





Snapshot

Wide range of Trading & Investment Solutions


Presence Across India

Q2'24 Performance

Daily Average Trading Turnover

Online & Offline Broking Share Ratio

Financial Highlights





## Snapshot



One of the leading Brokers in Indian Market



Offer Opportunities in wide range of Asset Classes



1300+ Business Partners



1250+ Employees



38 Years of Professional Services



3,20,000 + Customers



Snapshot

Wide range of Trading & Investment Solutions

Presence Across India

Q2'24 Performance

Daily Average Trading Turnover

Online & Offline Broking Share Ratio

Financial Highlights





## Wide Range of Trading & Investment Solutions

mastertrust offers a wide range of Wealth Products & Trading Solutions.

### Online Trading

- Instant Trading & Demat Account
- Trading in Equity, Currency & Commodity
- Personalised Pricing Plans
- Reports & Analysis

#### Fixed Income Securities

 Tax Free bonds, PSU & Corporate Bonds, Sovereign Gold Bonds & Corporate FDs

#### Mutual Funds

- Access to Top Mutual Funds
- Expert Assistance
- Reports & Analysis

#### **PMS**

- Personalised Assistance
- In-House & Outsourced products
- Market & Research based products

#### Insurance

- Compare & Buy from the bucket of the leading Insurance products
- Life, Health & General Insurance

#### Structured Products

Real estate funds & private equity



Snapshot

Wide range of Trading & Investment Solutions

Presence Across India

Q2'24 Performance

Daily Average Trading Turnover

Online & Offline Broking Share Ratio

Financial Highlights





## Presence Across India

Andhra Pradesh

Assam

Bihar

Chandigarh

Chhattisgarh

Delhi

Goa

Gujarat

Haryana

Himachal Pradesh

Jammu and Kashmir

Jharkhand

Karnataka

Madhya Pradesh

Maharashtra

Orissa

Puducherry

Punjab

Rajasthan

Tamil Nadu

Telangana

Uttar Pradesh

Uttarakhand

West Bengal





Snapshot

Wide range of Trading & Investment Solutions

Presence Across India

> Q2'24 Performance

Daily Average Trading Turnover

Online & Offline Broking Share Ratio

Financial Highlights





## Q2'24 Performance

Total Number Of Orders (Executed)

QOQ increase

46%

(from Q1'24 to Q2'24)

Clients below the age of 50

60%

Growth in Demat A/C

QOQ

16.05%

(from Q1'24 to Q2'24)



Snapshot

Wide range of Trading & Investment Solutions

Presence Across India

Q2'24 Performance

Daily Average Trading Turnover
 Online & Offline Broking Share Ratio
 Financial Highlights
 Exploring Growth & Servicing Opportunities







In Daily Average Trading Turnover, the options turnover is based on Strike plus Premium basis



\*Gross Value rounded off to '000



Snapshot

Wide range of Trading & Investment Solutions

Presence Across India

Q2'24 Performance

Daily Average Trading Turnover

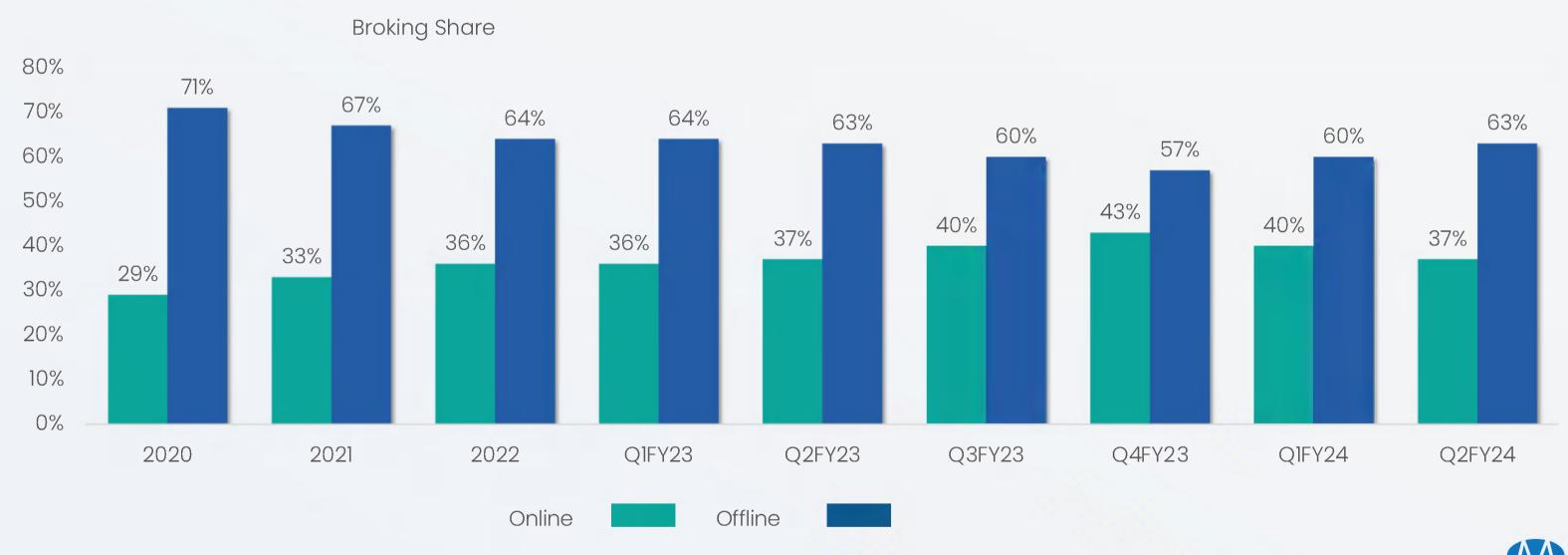
Online & Offline Broking Share Ratio

Financial Highlights





## Online & Offline Broking Share Ratio





Snapshot

Wide range of Trading & Investment Solutions


Presence Across India

Q2'24 Performance

Daily Average Trading Turnover

Online & Offline Broking Share Ratio

Financial HighlightsExploring Growth & Servicing Opportunities





## Consolidated Financial Highlights

(In Rs. Millions)

Particulars	Quarter Ended 30th Sept, 2023	Quarter Ended 30th Sept, 2022	Half Year Ended 30th Sept, 2023	Half Year Ended 30th Sept, 2022
Total Income	1202.9	816.8	2127.2	1611.2
EBITDA	455.4	304.8	826.1	552.4
Profit Before Tax	305.4	221.6	554.0	400.0
Profit After Tax	233.3	170.5	424.7	304.9
EPS* (In Rs.)	10.7	7.8	19.5	14.0

<sup>\*</sup>EPS is calculated on Face Value of Rs. 5 each per share.

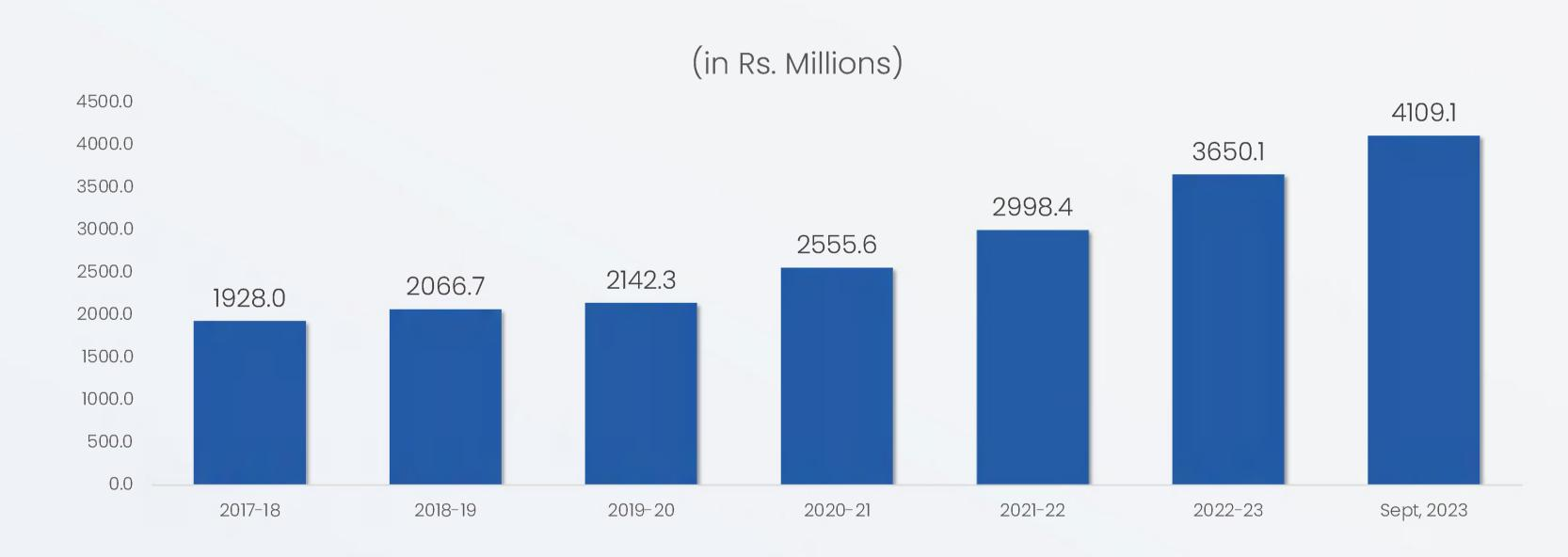


## Consolidated Growth Numbers

		From Q2FY23 to Q2FY24	to HYFY24
	TOTAL INCOME INCREASED BY	47.3%	32.0%
	EBITDA INCREASED BY	49.4%	49.5%
ııl	PBT INCREASED BY	37.8%	38.5%
	PAT INCREASED BY	36.8%	39.3%
	EPS INCREASED BY	37.2%	39.3%



## Net Worth





Snapshot

Wide range of Trading & Investment Solutions

Presence Across India

Q2'24 Performance

Daily Average Trading Turnover

Online & Offline Broking Share Ratio

Financial Highlights





## Exploring Growth & Servicing Opportunities

### Webengage

A Comprehensive Engagement Automation Platform, which offers manifold benefits to our businesses to enhance customer engagement, personalize communication and analyse user behaviour. Through its multi-channel approach, it will help us streamline communication strategies, boosting customer retention and acquisition. This tool will facilitate data-driven decision-making by providing actionable insights, thus optimizing efforts and improving overall ROI. Its integration empowers the management to drive targeted campaigns, improve customer satisfaction & ultimately, drive business growth.

### Singlepoint

By embracing SinglePoint, a unified web portal for client servicing, details management, modifications, and activations, we are simplifying our operational processes. This innovative platform centralizes all client interactions and updates within a single interface. The implementation of SinglePoint streamlines our operations, reducing complexity and the time required for making modifications or activating new clients. This results in enhanced efficiency, as we now have a unified platform that facilitates quicker responses and minimizes errors in client management.

#### **New Web Trading Portal**

Introducing our New Web Trading Portal which provides our clients with an innovative tool to expand market reach and improve trading accessibility. It enables seamless trading experiences, offering real-time data and a user-friendly interface for better decision-making. mastertrust gains a competitive edge through the portal's advanced features, fostering higher client satisfaction and retention. Overall, this implementation bolsters the company's position by offering a modern and robust trading platform.



## Street × perts

AGRA SEMINAR



ALITPUR SEMINAR



LUCKNOW SEMINAR



ONSE NSDL

**Investor's Meet** 



This quarter, we proudly introduced our exciting new initiative, StreetXperts, with a core mission to ensure that financial services and education are within everyone's reach.

StreetXperts offers an extensive array of resources and immersive workshops, thoughtfully crafted to democratize financial knowledge. Our initiative provides expert-led seminars and interactive online materials that cover a wide spectrum, from fundamental budgeting principles to advanced investment strategies. Our team of seasoned financial experts is wholeheartedly committed to simplifying the complexities of investing and trading, ultimately empowering clients to forge a robust and secure financial future.





## Disclaimer

This information may contain certain forward-looking statements/details in the current scenario and contains selected information about the activities of "Master Trust Limited" (the "Company") and its subsidiaries (the "Group") as at the date of the presentation. It does not purport to present a comprehensive overview of the Group or contain all the information necessary to evaluate an investment in the Company. This is for information purposes only and is not a prospectus, disclosure document or other offering document under any law, nor does it form part of any present or future invitation, recommendation or offer to purchase or sell securities of the Group in any jurisdiction. No part of this information, nor the fact of its distribution, should form the basis of, or be relied on in connection with any contract or commitment or investment decision whatsoever. In addition, as this contains general, summary and selected information about the Group, it may omit material information about the Group and is not a complete description of the Group's business and the risks relating to it. Therefore, this information should not form the basis of any investment decision to purchase or sell the Group's securities. The Company under takes no obligation to publicly update or revise any of the opinions or forward looking statements expressed in this section, consequent to new information, future events or otherwise.





#### Call us

080-69991111

#### Write to us

helpdesk@mastertrust.co.in

#### Website

www.mastertrust.co.in

## Registered Office

Master Trust Ltd.

Master Chambers, SCO-19, Feroze
Gandhi Market, Ludhiana-141001

