

CIN: L31901HP2009PLC031083

Corporate Office: INOX Towers, Plot No. 17, Sector-16A, Noida-201301, Uttar Pradesh, India. Fax: +91-120-6149610 | www.inoxwind.com

Tel: +91-120-6149600

IWL: NOI: 2023 11th October, 2023

The Secretary **BSE Limited** Phiroze Jeejeebhoy Towers Dalal Street, Mumbai 400 001

The Secretary National Stock Exchange of India Limited Exchange Plaza, Bandra Kurla Complex Bandra (E), Mumbai 400 051

Scrip code: 539083 Scrip code: INOXWIND

Sub: Schedule of Analyst/Institutional Investor Meetings

Dear Sir/ Madam,

We would like to inform you that the Company has scheduled one-on-One meetings with various Analysts/ Investors from 17th to 19th October, 2023 at Singapore and Hong Kong.

A copy of the Presentation which the Company shall make to the Analysts/ Investors during these meetings is enclosed herewith. This Presentation is also being uploaded on the Company's website; www.inoxwind.com.

Please note that the above schedule may undergo change(s) due to exigencies on part of the Analysts/ Investors/ Company.

We request you to take the above on record.

Thanking You

Yours faithfully, For Inox Wind Limited

Deepak Banga **Company Secretary**

Encls: A/a





GROUP & COMPANY OVERVIEW



PART OF THE STRONG INOXGFL GROUP



Inox Wind is part of the INOXGFL group. The Group with a legacy of more than 90 years is one of the largest business Groups in India. The Group is a forerunner in diversified business segments comprising specialty chemicals, fluoropolymers, gases, wind turbines and renewables. The Group currently with 3 listed entities has a market capitalization of ~ 5 bn USD.



- Gujarat Fluorochemicals Ltd. is a leading Indian Chemicals Company
- Business verticals: Fluoropolymers, Fluorospecialities & Chemicals
- The only PTFE / fluoropolymer manufacturer in India
- Developing products / grades catering to new age businesses viz. EV - Batteries, Solar Panels & Hydrogen Fuel Cells





INOX WIND ENERGY LTD

Inox Wind Ltd is a fully integrated player in the wind energy market and provides end-to-end turnkey solutions

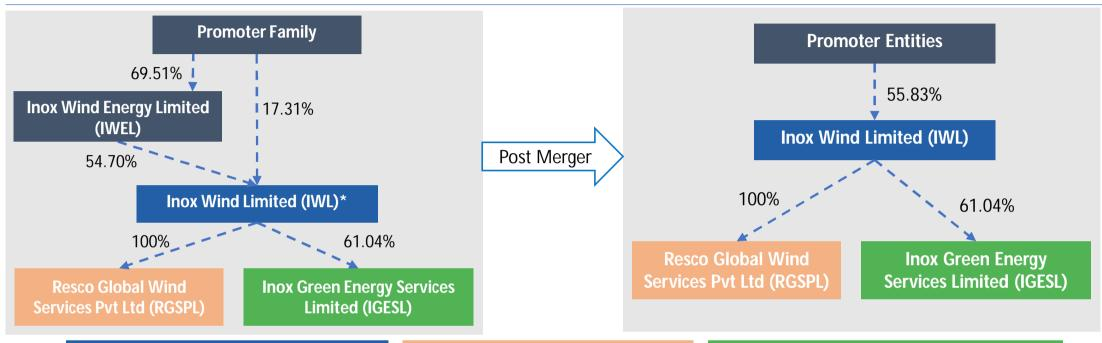
INOX Green Energy Services Ltd. is India's leading wind O&M services player with more than 3.14 GW of assets under management. The Company is India's only listed renewable O&M service company.

Inox Wind Energy Ltd. is the holding company of the wind business. The company is in process of amalgamation into IWL.





INOX WIND – MERGER TO SIMPLIFY BUSINESS STRUCTURE



Manufacturing

- Among the largest WTG manufacturers in India
- Exclusive licenses and agreements in place to leverage AMSC technology
- 4 plants to manufacture nacelles & hubs, blades and towers
- Sufficient land bank to install ~5000 MW capacity

Infrastructure (EPC)

- End-to-end services leading up to installation of turbines
- Constructing sub-stations for power evacuation, high grid availability and minimum power losses

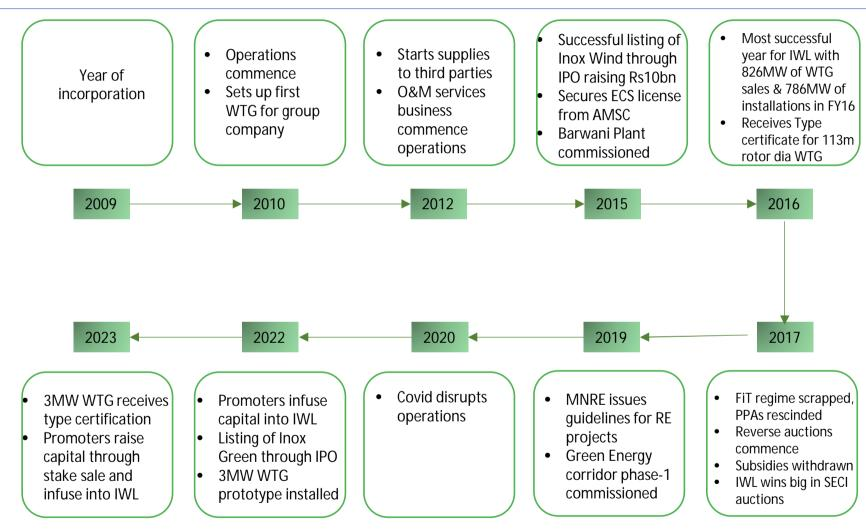
0&M

- Retains O&M contracts for almost all project sites
- Contracts with third-party suppliers for spares
- ✓ In-house manufactured inventory maintained at sites/ warehouses
- ✓ Skilled O&M team with regular trainings



INOX WIND – KEY HISTORICAL MILESTONES





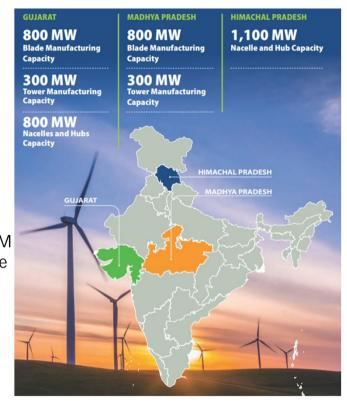


INOX WIND – A FULLY INTEGRATED WIND SOLUTIONS PROVIDER



Present

- ✓ Fully integrated wind energy player providing end-to-end turnkey solutions to customers – from conception to commissioning to O&M
- Capacity to manufacture 1,900MW of nacelle and hubs, 1,600MW of blades and 600MW of towers for 2MW WTG. Capacity will increase once 3.3MW WTG production starts.*
- ✓ WTG net order book stands at ~1,327MW (Q1 FY24-end).
- ✓ Owns ~61%[#] in IGESL, India's leading wind O&M services player, and a natural beneficiary of the WTG business.
- Rated BBB+/Positive for long term and A2 for short term by CRISIL – Rs 1,250 crores of total bank loan facilities rated.
- ✓ Strong operational track record of ~13 years.
- Robust relationships with RE developers which includes PSUs, IPPs and private investors.



Future

- ✓ Ramping up supplies of our state-of-the-art 3MW WTGs
- Completing the deleveraging process to achieve net-debt free status
- Term Sheet for sale of Nani Virani SPV signed; IGESL to become net debt-free post completion of the transaction
- Improving profitability and margins
- Eyeing O&M portfolio acquisition opportunities through subsidiary IGESL

INOXGEL GROUP BEYOND INFINITY



MACRO ENVIRONMENT TURNING FAVORABLE FOR THE WIND SECTOR



FAVORABLE MACRO ENVIRONMENT EXPECTED TO SIGNIFICANTLY BOOST WIND SECTOR INVESTMENTS



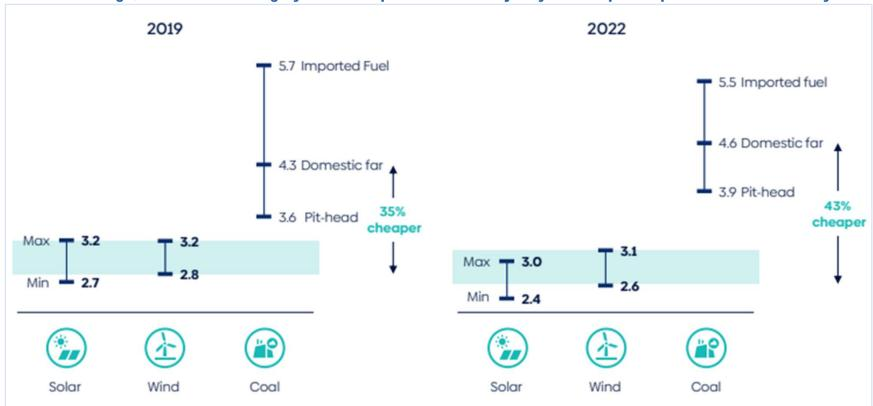
- Higher bidding targets: Gol's 50GW annual RE bids issue for FY24-28 period includes at least 10GW of wind as part of the target to reach 500GW of non-fossil fuel capacity by 2030
- Bidding trajectory for FY24 issued by the MNRE includes 10GW of exclusive wind bids and 40GW of solar / hybrid / RTC bids
- Discontinuation of e-reverse bidding paves way for single-stage two-envelope closed bids to set up capacity across all 8 windy states
- Demand arising from **Green Hydrogen** ecosystem (which require 20-25GW of RE RTC capacity per million ton of GH production) and from the **C&I** segment (for greening their captive power requirements) are over and above the 500GW target.
- Stimulating Green Financing
 - RBI study estimates India's green financing requirement to be at least 2.5% of GDP annually till 2030
 - 37% increase in IREDA, SECI FY24 budgeted investments at Rs 37,828 crores
 - RBI's framework for banks to accept green deposits (interest-bearing deposits earmarked for use by banks in green finance projects) to come into effect from Jun'23. It is aimed at developing a green finance ecosystem in India
- Declaration of trajectory for **Wind RPO** up to 2030 by the Gol
- ★ 25.4GW of wind repowering potential identified by the NIWE
- Yesh towards hybrid, hybrid + storage for RE RTC power, vs plain vanilla solar auctions conducted earlier
- * Renewable Generation Obligation made mandatory for coal-fired power plants (minimum of 40% of the total power generated at the power plants to be through renewable sources)
- Development of **UMREPPs** to provide land and transmission to RE developers on plug and play basis, expediting commissioning
- Green Energy open access rules 2022 reduced limit of Open Access Transaction has been reduced from 1 MW to 100 kW for green energy and obligates discoms to procure and supply green energy to eligible customers
 - India's first offshore wind tender expected to be floated soon; may include viability gap funding (VGF) by the central government. Estimated offshore wind potential off the coast of Tamil Nadu and Gujarat is ~70GW.





WIND IS AMONGST THE CHEAPEST SOURCES OF POWER IN INDIA

On average, wind LCoE is roughly 43% cheaper than the majority of coal plants present in the country



Source: GWEC, MEC+ Report - India Wind Outlook Towards 2022 Note:

- Figures in Rs/unit
- Wind and solar LCoE calculations done at 11% internal rate of return while coal calculations done at 16% return on equity
- Does not include transmission and distribution charges for any source
- Pit-head are coal plants using domestic coal and located near the mine; domestic far plants also use domestic coal but are located far from the mine (~500 km); Imported fuel plants make use of imported Australian coal

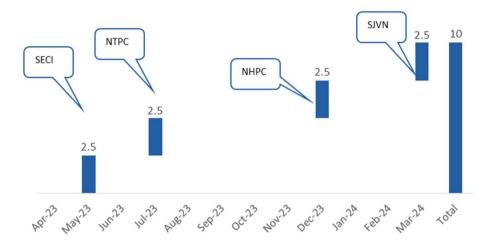




OPPORTUNITIES FOR THE INDIAN WIND SECTOR ARE IMMENSE

RENEWABLE ENERGY IMPLEMENTATION AGENCY-WISE BIDDING CALENDAR FOR FY24

Bids for Wind (GW)



Bids for Solar, Hybrid, RTC etc. (GW)



RENEWABLE PURCHASE OBLIGATION TRAJECTORY NOTIFIED BY THE MOP

Year	Wind RPO	НРО	Other RPO	Total RPO	Storage (on energy basis)
FY23	0.81%	0.35%	23.44%	24.61%	-
FY24	1.60%	0.66%	24.81%	27.08%	1.00%
FY25	2.46%	1.08%	26.37%	29.91%	1.50%
FY26	3.36%	1.48%	28.17%	33.01%	2.00%
FY27	4.29%	1.80%	29.86%	35.95%	2.50%
FY28	5.23%	2.15%	31.43%	38.81%	3.00%
FY29	6.16%	2.51%	32.69%	41.36%	3.50%
FY30	6.94%	2.82%	33.57%	43.33%	4.00%

OTHER LARGE-SCALE OPPORTUNITIES

State auctions for wind, hybrid and RTC power

C&I power demand moving towards renewables

>100GW of RE capacity estimated to be set up for India's 2030 Green Hydrogen target

Merchant RE market and RE RTC market are expected to bring in additional demand for wind



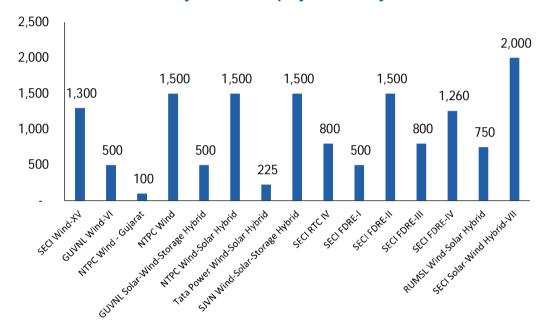


UPDATES ON THE WIND & HYBRID/RTC AUCTION FRONT

990MW of wind projects & 2,350MW of hybrid projects have been awarded in Q1FY24

1,400 1,200 1,200 1,000 1,000 800 690 600 400 300 150 200 SECI Hybrid-VI REMCL RTC RE **CESC Hybrid GUVNL Wind-V** SFCI Wind-XIV (Apr'23) (Apr'23) (May'23) (May'23) (Jun'23)

RFS/NIT for additional 3,400MW of wind projects & 11,335MW of hybrid/RTC RE projects already issued



- Total wind capacity bids (including from hybrid/RTC projects) in FY24 may reach 8-10GW, and the projects awarded through these bids will be developed over the subsequent 24 months.
- We believe India's wind capacity commissioning in FY24 will be ~4GW, which is a substantial increase from 1.1GW/2.3GW in FY22/FY23. From FY25 onwards, wind capacity commissioning may increase to upwards of 5GW.





GUJARAT & RAJASTHAN STATE RENEWABLES POLICIES IN FORCE

GUJARAT RENEWABLE ENERGY POLICY 2023

- Effective From Oct'23 up to 2028
- The policy envisages 50% of cumulative electric power installed capacity in Gujarat from non-fossil fuel-based energy resources by the year 2030
- Expects investments of around Rs. 5 lakh crores
- Policy expects to leverage the state's potential of 36GW of solar and 143 GW wind capacity
- No capacity restrictions for setting up of RE projects for captive use or for selling electricity to third party consumers (earlier 50% cap)
- 4 lakh acres of land is expected to be utilized for renewable energy projects
- Conversion of existing installed wind power plants or standalone wind or solar power plants into hybrid projects will be facilitated under this policy
- Policy will also facilitate wind turbine generator (WTG) manufacturers and RE developers to install prototype WTGs

RAJASTHAN RENEWABLE ENERGY POLICY 2023

- Effective From Oct'23
- The policy aims to develop a total of 90 GW of renewable power projects 65 GW of solar, 15 GW from wind and hybrid sources, and 10 GW from hydro, pump storage plants (PSP), and battery energy storage systems.
- State DISCOMs will purchase RE power as per the RPO as determined by RERC
- State will allow setting up of Wind Power Projects of any capacity for captive use (up to contract demand) or third party sale outside the State or sale through the Power Exchanges
- Non-solar producers will also be eligible for RE (Non-Solar) certificate
- State will promote Repowering of existing wind turbines which have completed at least 10 years in operation
- The State will promote hybridization of existing conventional thermal power plants allowing blending of RE with thermal power

THE POLICIES WILL FACILITATE HUGE INCREASE IN DEMAND FOR WIND POWER FROM C&I SEGMENT





IWL - BENEFITTING FROM THE TAILWINDS







	*
Particulars	Order capacity (MW)
SECI	350
NTPC	500
LOI for 3.3 MW WTG from Adani	501.6
Retail and others	143.1
Total as of FY23-end	1,494.7
Less: supplied	168
Net orderbook as at FY23-end	1,326.7

STRATEGIC ACTIVITIES



Successfully completed IPO of Inox Green Energy Services Ltd (IGESL - O&M subsidiary) in November **Monetization** 2022, raising Rs. 740 crs. Proceeds used to pare debt and deleverage balance sheet O & M Business -**IGESL** IGESL's first inorganic acquisition of 51% stake in Ifox Windtechnik India Limited added over 230 MW of O&M business taking the portfolio to >3.1GW. The Company is in discussion for multiple other strategic **Inorganic Growth** acquisitions. Infusion of Rs. 623 crs by Promoters for the repayment of advance to Group Company in FY23. The Infusion by promoters have infused the capital as long term NCRPS at virtually zero interest (0.01%). Promoters etc. Strengthening the Wind Balance Capitalization/ Over Jan-Mar'23, the company received Rs. ~141 crs from warrant holders Sheet conversion of warrants In August 2023, IWL's promoters raised Rs 500 cr by way of equity share sale on stock exchanges to **Equity capital raise** institutional investors, which was subsequently infused (net of taxes and fees) in IWL to repay debt **New Product –** IWL's 3.3 MW WTG has received type certification from TUV SUD. Serial supplies will commence from Q3 A Game Changer FY24 onwards, given the supply chain is already in place **3.3 MW WTG Product** Term sheet for 100% of divestment of Nani Virani 50MW SPV signed and its sale will result in further **Assets** deleveraging of wind business - IGESL will become net debt-free, while IWL's consolidated debt reduces **Down Selling SPV Monetisation**

by the consideration amount (~ Rs 300 crores).







- Type certification has been received from TUV SUD
- WTG has been developed with globally renowned AMSC as the technology partner, and features a 100 m tubular tower and 145 m rotor diameter. The turbine is built for Indian wind conditions.
- Commercial production and supplies will commence from Q3FY24
- IWL has built its supply chain capabilities in order to ensure smooth manufacturing of 3.3 MW WTGs across its plants
- We are in discussions with multiple PSUs, IPPs and C&I customers for supply of our 3.3 MW WTGs. We have already secured order from NTPC Renewable Energy and ABEnergia Renewables for our 3.3MW WTGs









IGESL - WIND O&M BUSINESS - STABILITY WITH GROWTH



IGESL – A STABLE ANNUITY BUSINESS PROPOSITION



Comprehensive O&M
Solutions Provider for WTG
and common infrastructure
O&M contracts

Strong
support from sponsor, InoxGFL
Group, a ~ US\$ 5 bn m-cap
corporate with interest across
chemicals and renewables

Enjoys synergistic benefits being a subsidiary of Inox Wind Ltd

record in the wind energy
O&M industry of >10 years



Significant
Organic and
Inorganic Growth
Opportunities

Technology driven company with focus on predictive maintenance over reactive maintenance

Reliable & Stable Cash Flows through long-term O&M services for wind farm projects


ESG compliant – ESG report for FY23 is public (link); independently assured by Ernst & Young







O&M Portfolio Growth Journey



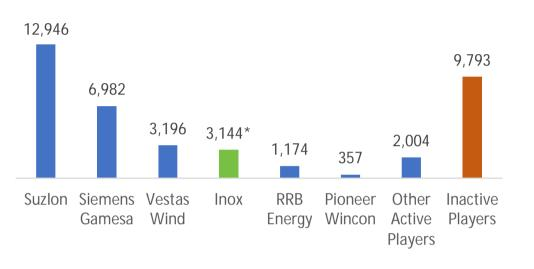
Key Metrics







Inorganic growth prospects#



- ▼ O&M business of inactive/stressed players maintaining ~10GW of capacity provides a significant opportunity for IGESL's inorganic growth. Majority of this fleet is across retail customers.
- Leveraging both company's own and group's existing customer base & relationships
- The Company plans to add ~1,000MW annually over FY24-26, totaling 3000MWs, through a mix of organic and inorganic growth

Organic growth prospects

- Growing portfolio through the entry of new long-term O&M contracts with customers who purchase IWL's WTGs
- * Revision/Reset of Shared Services O&M contracts
- Yalue added services





IGESL – GROWTH STRATEGY GOING FORWARD



- ✓ A. Organic Growth:
- ✓ The execution of orders by Inox Wind shall lead to a firm addition to the existing O&M fleet of ~ 3GW.
 - ❖ **Pricing Reset:** Pricing of O & M contracts be it shared services or comprehensive are reset at the time of renewal of O & M contracts to increase profitability further.
- ✓ B. Inorganic Growth: Inorganic growth driven by:
 - Acquisition of the O & M business of the turbines supplied by other OEMs:
 - There is as much as ~10 GW of wind generation capacity which is now being maintained by players like distressed OEMs, non OEM aggregators/technocrats who are primarily unorganized and financially weak and majority of this fleet is across retail customers.
 - > Customers across the board are looking for a switchover to a strong, credible, renowned and *Indian O & M service provider* and we are sweetly placed to capture this opportunity going forward.

Such acquisition will be done by way of a combination of the following:

- A natural shift over of customers on their own:
- Offering customers free O & M services for a certain period;
- Outright acquiring the business from aggregators





THANK YOU

Anshuman Ashit Contact No: +91 84518 30601

Email: anshuman.ashit@inoxwind.com

Manish Garg

Contact No: +91 98104 36606

Email: Investors.iwl@inoxwind.com

This presentation and the related discussions may contain "forward looking statements" by Inox Wind Limited ("IWL" or "the Company") that are not historical in nature. These forward looking statements, which may include statements relating to future state of affairs, results of operations, financial condition, business prospects, plans and objectives, are based on the current beliefs, assumptions, expectations, estimates, and projections of the management of IWL about the business, industry and markets in which IWL operates.

These statements are not guarantees of future performance, and are subject to known and unknown risks, uncertainties, and other factors, some of which are beyond IWL's control and difficult to predict, that could cause actual results, performance or achievements to differ materially from those in the forward looking statements.

Such statements are not, and should not be construed, as a representation as to future performance or achievements of IWL. In particular, such statements should not be regarded as a projection of future performance or IWL as should be noted that the actual performance or achievements of IWL may vary significantly from such statements.

Accordingly, this presentation is subject to disclaimer and qualified in its entirety, by assumptions and qualifications and therefore, the readers and participants are cautioned not to place undue reliance on forward looking statements as a number of factors could cause assumptions, actual future results and events can differ materially from those expressed in the forward looking statements.

