

31st October, 2024

Ref. No. 51/2024-2025

То,	То,
The Manager - Corporate Compliance	The Manager - Corporate Compliance
BSE Limited	National Stock Exchange of India Limited
25th Floor, P.J. Towers, Dalal Street,	Exchange Plaza, Bandra Kurla Complex,
Mumbai-400 001	Bandra (East), Mumbai- 400 051

Ref. Scrip Code: BSE - 500279, NSE - MIRCELECTR

Sub: Newspaper Publications of extract of Unaudited financial results for the quarter and half year ended 30th September, 2024.

Respected Sir/Madam,

Pursuant to provisions of Regulation 47 of SEBI (Listing Obligations and Disclosure Requirements) Regulations, 2015, the extract of the Unaudited financial results for the quarter and half year ended 30th September, 2024 has been published by the Company in Financial Express and Navshakti newspapers on Thursday, 31st October, 2024. Copies of the same are enclosed.

You are requested to kindly take the same on record and oblige.

Thanking You.

for MIRC Electronics Limited

Gulu L. Mirchandani Chairman & Managing Director DIN:- 00026664

Encl: - As above

THURSDAY, OCTOBER 31, 2024

WWW.FINANCIALEXPRESS.COM

CANARA ROBECO

Canara Robeco Mutual Fund

Investment Manager : Canara Robeco Asset Management Co. Ltd. Construction House, 4th Floor, 5, Walchand Hirachand Marg, Ballard Estate, Mumbai 400 001. Tel.: 6658 5000 Fax: 6658 5012/13 www.canararobeco.com CIN No.: U65990MH1993PLC071003

NOTICE NO. 35

Disclosure of Half Yearly Unaudited Financial Results of Schemes of Canara Robeco Mutual Fund:

All unit holders of Canara Robeco Mutual Fund are requested to note that in terms of Regulation 59 of SEBI (Mutual Funds) Regulations, 1996 and SEBI circulars issued in this regard from time to time, the Half Yearly Unaudited Financial Results of the Schemes of Canara Robeco Mutual Fund for the period ended September 30, 2024 have been hosted on the website of Canara Robeco Mutual Fund, www.canararobeco.com.

The unit holders can visit the following link for viewing/downloading the aforesaid results: https://www.canararobeco.com/statutory-disclosures/un-audited-half-yearly-financial-results

Unit holders are requested to visit www.canararobeco.com to claim their Unclaimed Redemption & Dividend/IDCW amounts and follow the procedure prescribed therein.

> For and on behalf of Canara Robeco Asset Management Company Ltd. (Investment manager for Canara Robeco Mutual Fund)

Date: 30-10-2024

Sd/-

Place: Mumbai

Authorised Signatory

Mutual Fund investments are subject to market risks, read all scheme related documents carefully.

JK AGRI GENETICS LTD.

Regd. Office : 7, Council House Street, Kolkata - 700 001 Admn. Office : 1-10-177, 4th Floor, Varun Towers, Begumpet, Hyderabad - 500 016 CIN: L01400WB2000PLC091286 Website : www.jkagri.com, E-mail : info@jkagri.com, Ph. : 040-66316858, Fax : 040-27764943

Extract of Unaudited Financial Results for the Quarter ended 30th September, 2024

for the Quarte	er ended 3	0th Septe	mber, 2024			(₹ in Lacs)		5 Total Comprehensive Income for the period (Comprising Profit and other Comprehensive Income for the period)		
PARTICULARS		Quarter (Unau	1310 NAVEST	0.047.0655	Months E (Unaudite	Ended		Equity Share Capital (Face value ₹10/-) Other Equity excluding Revaluation Reserve Earning per Share (of ₹10/- each)	42	.2
	30	0.09.2024	30.09.2023	30.09.20		30.09.2023	1	(i) Basic (₹)	15	
Total Income from Operations (Net)		3,006.96	1,043.45			9,128.47	Ļ	(ii) Diluted (₹)	15	126
Profit before Interest, Depreciation & Taxes (PBI	DT) ((1,621.49)	(1,250.28)	(122	2.84)	(203.89)	1)	<u>yte</u> : The above is an extract of the detailed format of Unau		
Net Profit / (Loss) before tax from ordinary activi and Exceptional Items	102.001.0	(1,878.15)	(1,538.61)	(655	5.74)	(785.79)	2)	SEBI (Listing Obligations and Disclosure Requirement The full format of the Financial Results are available of (www.nseindia.com) and Company's, website (www.	in the Stock Exc	cha
Net Profit / (Loss) for the period before tax (after Exceptional Items)	8	(1,878.15)	(1,538.61)	(655	5.74)	(785.79)	Pla Da	ce of Signature : Kolkata le : The 29th day of October, 2024		_
Net Profit / (Loss) after tax from Ordinary activitie Exceptional Items	NO 47 000 W 988	(1,331.76)	(1,099.55)	(473	3.56)	(557.33)	ſ	ONIDA MIRC EL		
Total Comprehensive Income for the period [Comprising Profit / (Loss) for the period (after ta and Other Comprehensive Income (after tax)]	· · · · · · · · · · · · · · · · · · ·	(1,335.31)	(1,103.10)	(480).65)	(564.42)	-	Regd. Office : Onida House	32300MH1981	Pl
Equity Share Capital (₹ 10/- per Share)		463.70	463.70		3.70	463.70				_
		405.70	405.10	40	3.70	403.10		Particulars	30.0	20.000
Earning Per Share (of ₹ 10/- each)		100 201	100 74		2220	10.000	Te	tal income from operations	Una 1	15.4
- Basic & Diluted (₹)		(28.72)	(23.71)	(10).21)	(12,02)		et Profit / (Loss) for the period before Tax	allocal	10
:Note::								et Profit / (Loss) for the period before Tax (after Exc id / or Extraordinary items)	spoonal	100
 The above is an extract of the detailed forr Regulation 33 of the SEBI (Listing Obligation the Quarterly and Half Year ended results a Company's website (www.jkagri.com) 	ons and Disck are available o	osure Requi on the Stock	rements) Regu	ulations, 201 bsite (www.	15. The fi .bseindi	ull format of	(In P: R E: (k	tal Comprehensive income for the period [Comprisi Loss) for the period (after tax) and Other Comprehen- come (after tax)] aid Up Equity Share Capital (face value of Re.1/- ear eserves (excluding Revaluation Reserves) amings Per Share (of Re.1/- each) or continuing and discontinued operations) - asic iluted	sive	2,
Manual S	266	u3		FOI JK AG	in Gener	ucs Limited	and the second second	tes :		_
		mite	d		100		2.	The above results as reviewed by the Audit Comm 30th October, 2024	ttee, have been	112
Regd. Office: Plot No.1, Bommasandr Ph: 080 49064300; Email Id: roblr@s STATEMENT OF UNAUDITED FINANCIAL RESULT	ra Industrial A hetrongroup. 'S FOR THE Q	Area, Hosur .com; Websi QUARTER AN	Road, Bangal ite: www.shetro ID HALF YEAR	ongroup.com ENDED 30th	m I SEPTEN	(Rs in lakhs)		ace : Mumbai ite : 30th October, 2024		
Regd. Office: Plot No.1, Bommasandr Ph: 080 49064300; Email Id: roblr@s STATEMENT OF UNAUDITED FINANCIAL RESULT	ra Industrial A hetrongroup. 'S FOR THE Q	Area, Hosur .com; Websi	Road, Bangal ite: www.shetro I D HALF YEAR d	ongroup.co ENDED 30th Half Yea	m I SEPTEN	MBER 2024 (Rs in lakhs) Year ended		ace : Mumbai te : 30th October, 2024	DINGS	11
Regd. Office: Plot No.1, Bommasandr Ph: 080 49064300; Email Id: roblr@s STATEMENT OF UNAUDITED FINANCIAL RESULT SI No Particulars	ra Industrial A hetrongroup. I S FOR THE Q	Area, Hosur .com; Websi QUARTER AN Quarter ende	Road, Bangal ite: www.shetro ID HALF YEAR d 30/09/2023	engroup.com ENDED 30th Half Yea 30/09/2024	m SEPTEN	MBER 2024 (Rs in lakhs) Year ended 3 30/06/2016		ace : Mumbai ite : 30th October, 2024 IIRM HO (formerly	known as Sude	av I
Regd. Office: Plot No.1, Bommasandr Ph: 080 49064300; Email Id: roblr@s STATEMENT OF UNAUDITED FINANCIAL RESULT	ra Industrial A hetrongroup. IS FOR THE Q 30/09/2024	Area, Hosur com; Websi QUARTER AN Quarter ender 30/06/2024	Road, Bangal ite: www.shetro ID HALF YEAR d 30/09/2023	engroup.col ENDED 30th Half Yea 30/09/2024 Unaudited	m SEPTEN ar ended 30/09/2023	MBER 2024 (Rs in lakhs) Year ended 3 30/06/2016		ace : Mumbai Ite : 30th October, 2024 IIRM HO (formerly C Registered Office: 5th Floor, Ashoka My H	known as Sude N: L70200TS19 Iome Chambers	ev I 921 5, S
SI Particulars 1 Income a) Revenue from Operations b) Other Income	ra Industrial A hetrongroup. IS FOR THE Q 30/09/2024 Unaudited 5,791 18	Area, Hosur com; Websi QUARTER AN Quarter ender 30/06/2024 Unaudited 6,457 32	Road, Bangal ite: www.shetro ID HALF YEAR d 30/09/2023 Unaudited 5,954 21	Half Yea 30/09/2024 Unaudited 12,248 50	m SEPTEN ar ended 30/09/2023 Unaudited 13,831 40	TUV MBER 2024 (Rs in lakhs) Year ended 30/06/2016 Audited 23,988 84		ace : Mumbai Ite : 30th October, 2024 IIRM HO (formerly C Registered Office: 5th Floor, Ashoka My H Hyde Website: www.lirmholdings.	known as Sude N: L70200TS199 Iome Chambers rabad-500003, 1 n, E-mail: cs@ili	ev I 92i s, S Tel: irm
SI Particulars 1 Income a) Revenue from Operations b) Other Income Xet Sales/Income from Operations 2 Expenses:	ra Industrial A hetrongroup. S FOR THE Q 30/09/2024 Unaudited 5,791 18 5,809	Area, Hosur com; Websi QUARTER AN Quarter ender 30/06/2024 Unaudited 6,457 32 6,489	Road, Bangal ite: www.shetro ID HALF YEAR d 30/09/2023 Unaudited 5,954 21 5,975	engroup.col ENDED 30th Half Yea 30/09/2024 Unaudited 12,248 50 12,298	m SEPTEN ar ended 30/09/2023 Unaudited 13,831 40 13,871	TÜV IBER 2024 (Rs in lakhs) Year ended 30/06/2016 Audited 23,988 84 24,072		ace : Mumbai Ite : 30th October, 2024 IIRM HO (formerly C Registered Office: 5th Floor, Ashoka My Hyde Hyde	known as Sude N: L70200TS199 Iome Chambers rabad-500003, 1 n, E-mail: cs@ili	ev I 92i s, S Tel: irm
SI No Particulars 1 Income a) Revenue from Operations b) Other Income 2 Expenses: a) Cost of Material Consumed b) Purchase of stock-in-Trade	ra Industrial A hetrongroup. IS FOR THE Q 30/09/2024 Unaudited 5,791 18	Area, Hosur com; Websi QUARTER AN Quarter ender 30/06/2024 Unaudited 6,457 32	Road, Bangal ite: www.shetro ID HALF YEAR d 30/09/2023 Unaudited 5,954 21	engroup.col ENDED 30th Half Yea 30/09/2024 Unaudited 12,248 50 12,298	m SEPTEN ar ended 30/09/2023 Unaudited 13,831 40	TUV MBER 2024 (Rs in lakhs) Year ended 30/06/2016 Audited 23,988 84	s	ace : Mumbai Ite : 30th October, 2024 IIRM HO (formerly C Registered Office: 5th Floor, Ashoka My H Hyde Website: www.lirmholdings. TATEMENT OF CONSOLIDATED UNAUDITED FINANC	known as Sude N: L70200TS199 Iome Chambers rabad-500003, 1 n, E-mail: cs@ili	ev I 92i s, S Tel: irm
Si Particulars 1 Income a) Revenue from Operations b) Other Income Net Sales/Income from Operations 2 Expenses: a) Cost of Material Consumed b) Purchase of stock-in-Trade c) Changes in Inventories of Finished goods, work-in-Progress and Stock-in-Trade	ra Industrial A hetrongroup. S FOR THE Q 30/09/2024 Unaudited 5,791 18 5,809	Area, Hosur com; Websi QUARTER AN Quarter ender 30/06/2024 Unaudited 6,457 32 6,489	Road, Bangal ite: www.shetro ID HALF YEAR d 30/09/2023 Unaudited 5,954 21 5,975	engroup.col ENDED 30th Half Yea 30/09/2024 Unaudited 12,248 50 12,298	m SEPTEN ar ended 30/09/2023 Unaudited 13,831 40 13,871	TÜV IBER 2024 (Rs in lakhs) Year ended 30/06/2016 Audited 23,988 84 24,072		ace : Mumbai Ite : 30th October, 2024 IIRM HO (formerly C Registered Office: 5th Floor, Ashoka My H Hyde Website: www.lirmholdings.	known as Sude IN: L70200TS199 Jome Chambers rabad-500003, 1 n, E-mail: cs@ili AL RESULTS F(30.09.2024	921 921 s, S Tel: irm OR
Si Particulars 1 Income a) Revenue from Operations b) Other Income Regels: a) Cost of Material Consumed b) Purchase of stock-in-Trade c) Changes in Inventories of Finished goods, work-in-Progress and Stock-in-Trade d) Excise Duty	ra Industrial A hetrongroup. S FOR THE Q 30/09/2024 Unaudited 5,791 18 5,809 4,495 -	Area, Hosur com; Websi QUARTER AN Quarter ender 30/06/2024 Unaudited 6,457 32 6,489 4,333	Road, Bangal ite: www.shetro D HALF YEAR d 30/09/2023 Unaudited 5,954 21 5,975 4,369 -	ongroup.col ENDED 30th Half Yea 30/09/2024 Unaudited 12,248 50 12,298 8,828 - (18) -	m SEPTEN 30/09/2023 Unaudited 13,831 40 13,871 10,172 -	TUV (Rs in lakhs) (Rs in lakhs) Year ended 30/06/2016 Audited 23,988 84 24,072 17,420 - (274) -	s	ace : Mumbai Ite : 30th October, 2024 IIRM HO (formerly C Registered Office: 5th Floor, Ashoka My H Hyde Website: www.lirmholdings. TATEMENT OF CONSOLIDATED UNAUDITED FINANC	known as Sude IN: L70200TS199 Iome Chambers rabad-500003, 1 n, E-mail: cs@il AL RESULTS F(921 921 s, S Tel: irm OR
SI Particulars 1 Income a) Revenue from Operations b) Other Income Regel Consumed b) Purchase of stock-in-Trade c) Changes in Inventories of Finished goods, work-in-Progress and Stock-in-Trade d) Excise Duty e) Employee benefits expense f) Finance Costs	ra Industrial A hetrongroup. S FOR THE Q 30/09/2024 Unaudited 5,791 18 5,809 4,495 - (425) - 635 206	Area, Hosur com; Websi QUARTER AN Quarter ender 30/06/2024 Unaudited 6,457 32 6,489 4,333 407 648 235	Road, Bangal ite: www.shetro ID HALF YEAR d 30/09/2023 Unaudited 5,954 21 5,975 4,369 - (89) - 582 201	engroup.col ENDED 30th Half Yea 30/09/2024 Unaudited 12,248 50 12,298 8,828 - (18) - (18) - 1,283 441	m SEPTEN ar ended 30/09/2023 Unaudited 13,831 40 13,871 10,172 - 124 1,180 494	TUV (Rs in lakhs) (Rs in lakhs) Year ended 30/06/2016 Audited 23,988 84 24,072 17,420 - (274) - 2,444 884	s	ace : Mumbai ite : 30th October, 2024 IIRM HO (formerly C Registered Office: 5th Floor, Ashoka My H Hyde Website: www.lirmholdings. TATEMENT OF CONSOLIDATED UNAUDITED FINANC Particulars Total Income from Operations Net Profit / (loss) for the period	known as Sude IN: L70200TS194 fome Chambers rabad-500003, 1 n, E-mail: cs@ili AL RESULTS F(30.09.2024 (Un-Audited)	921 921 s, S Tel: irm OR
SI Particulars 1 Income a) Revenue from Operations b) Other Income Repenses: a) Cost of Material Consumed b) Purchase of stock-in-Trade c) Changes in Inventories of Finished goods, work-in-Progress and Stock-in-Trade d) Excise Duty e) Employee benefits expense f) Finance Costs g) Depreciation and amortisation expenses h) Other Expenses	ra Industrial A hetrongroup. S FOR THE Q 30/09/2024 Unaudited 5,791 18 5,809 4,495 - (425) - (425) - 635 206 150 618	Area, Hosur com; Websi QUARTER AN Quarter ender 30/06/2024 Unaudited 6,457 32 6,489 4,333 407 648	Road, Bangal ite: www.shetro ID HALF YEAR d 30/09/2023 Unaudited 5,954 21 5,975 4,369 - (89) - 582	engroup.col ENDED 30th Half Yea 30/09/2024 Unaudited 12,248 50 12,298 8,828 - (18) - (18) - 1,283	m SEPTEN ar ended 30/09/2023 Unaudited 13,831 40 13,871 10,172 - 124 1,180	TUV (Rs in lakhs) (Rs in lakhs) Year ended 30/06/2016 Audited 23,988 84 24,072 17,420 - (274) - 2,444	S SI. No. 1 2	ace : Mumbai Ite : 30th October, 2024 IIRM HO (formerly C Registered Office: 5th Floor, Ashoka My H Hyde Website: www.lirmholdings. TATEMENT OF CONSOLIDATED UNAUDITED FINANC Particulars Total Income from Operations	known as Sude IN: L70200TS199 fome Chambers rabad-500003, 1 n, E-mail: cs@ili AL RESULTS F(30.09.2024 (Un-Audited) 4,823.32	921 921 s, S Tel: irm OR
SI Particulars 1 Income a) Revenue from Operations b) Other Income 2 Expenses: a) Cost of Material Consumed b) Purchase of stock-in-Trade c) Changes in Inventories of Finished goods, work-in-Progress and Stock-in-Trade d) Excise Duty e) Employee benefits expense f) Finance Costs g) Depreciation and amortisation expenses h) Other Expenses Total Expenses	ra Industrial A hetrongroup. S FOR THE Q 30/09/2024 Unaudited 5,791 18 5,809 4,495 - (425) - (45)	Area, Hosur com; Websi QUARTER AN Quarter ender 30/06/2024 Unaudited 6,457 32 6,489 4,333 407 648 235 147 506 6,276	Road, Bangala ite: www.shetro D HALF YEAR 30/09/2023 Unaudited 5,954 21 5,975 4,369 - (89) - 582 201 138 546 5,747	engroup.col ENDED 30th Half Yea 30/09/2024 12,248 50 12,298 8,828 (18) - (18) - 1,283 441 297 1,124 11,955	m SEPTEN ar ended 30/09/2023 Unaudited 13,831 40 13,871 10,172 - 124 - 1,180 494 290 1,106 13,366	TUV (Rs in lakhs) (Rs in lakhs) Year ended 30/06/2016 Audited 23,988 84 24,072 17,420 - (274) - (274) - 2,444 884 610 2,070 23,154	S SI. No. 1 2 3	ace : Mumbai ite : 30th October, 2024 IIRM HO (formerly C Registered Office: 5th Floor, Ashoka My H Hyde Website: www.lirmholdings. TATEMENT OF CONSOLIDATED UNAUDITED FINANC Particulars Total Income from Operations Net Profit / (loss) for the period (before Tax, Exceptional and/or Extraordinary items) Net Profit for the period before tax Net Profit for the period after tax	known as Sude IN: L70200TS199 fome Chambers rabad-500003, 1 n, E-mail: cs@ili AL RESULTS F(30.09.2024 (Un-Audited) 4,823.32 928.32 928.32 920.52 753.12	921 921 s, S Tel: irm OR
Si Particulars 1 Income a) Revenue from Operations b) Other Income a) Cost of Material Consumed b) Purchase of stock-in-Trade c) Changes in Inventories of Finished goods, work-in-Progress and Stock-in-Trade d) Excise Duty e) Employee benefits expenses f) Finance Costs g) Depreciation and amortisation expenses h) Other Expenses c) Total Expenses 3 Profit/(Loss) before exceptional items and Tax (1-2) 4	ra Industrial A hetrongroup. S FOR THE Q 30/09/2024 Unaudited 5,791 18 5,809 4,495 - (425) - (425) - 635 206 150 618 5,679 130	Area, Hosur com; Websi Quarter ender 30/06/2024 Unaudited 6,457 32 6,489 4,333 407 648 235 147 506 6,276 213 -	Road, Bangala ite: www.shetro D HALF YEAR 30/09/2023 Unaudited 5,954 21 5,975 4,369 - (89) - 582 201 138 546 5,747 228 -	engroup.col ENDED 30th Half Yea 30/09/2024 12,248 50 12,298 8,828 (18) - (18) - 1,283 441 297 1,124 11,955 343 -	m SEPTEN ar ended 30/09/2023 Unaudited 13,831 40 13,871 10,172 - 124 - 1,180 494 290 1,106 13,366 505 -	TUV (Rs in lakhs) (Rs in lakhs) Year ended 30/06/2016 Audited 23,988 84 24,072 17,420 - (274) - (274) - 2,444 884 610 2,070 23,154 918 -	S SI. No. 1 2	ace : Mumbai ite : 30th October, 2024 IIRM HO (formerly C Registered Office: 5th Floor, Ashoka My H Website: www.lirmholdings. TATEMENT OF CONSOLIDATED UNAUDITED FINANC Particulars Total Income from Operations Net Profit / (loss) for the period (before Tax, Exceptional and/or Extraordinary items) Net Profit for the period before tax Net Profit for the period before tax Net Profit for the period after tax Total Comprehensive Income for the period	known as Sude N: L70200TS194 fome Chambers rabad-500003, 1 n, E-mail: cs@iii AL RESULTS F(30.09.2024 (Un-Audited) 4,823.32 928.32 920.52	921 921 s, S Tel: irm OR
Si Particulars 1 Income a) Revenue from Operations b) Other Income a) Cost of Material Consumed b) Purchase of stock-in-Trade c) Changes in Inventories of Finished goods, work-in-Progress and Stock-in-Trade d) Excise Duty e) Employee benefits expense f) Finance Costs g) Depreciation and amortisation expenses h) Other Expenses c) Finance Costs g) Depreciation and amortisation expenses h) Other Expenses 3 Profit/(Loss) before exceptional items and Tax (1-2) 4 Exceptional Items 5	ra Industrial A hetrongroup. S FOR THE Q 30/09/2024 Unaudited 5,791 18 5,809 4,495 - (425) - (45)	Area, Hosur com; Websi QUARTER AN Quarter ender 30/06/2024 Unaudited 6,457 32 6,489 4,333 407 648 235 147 506 6,276	Road, Bangala ite: www.shetro D HALF YEAR 30/09/2023 Unaudited 5,954 21 5,975 4,369 - (89) - 582 201 138 546 5,747	engroup.col ENDED 30th Half Yea 30/09/2024 12,248 50 12,298 8,828 (18) - (18) - 1,283 441 297 1,124 11,955	m SEPTEN ar ended 30/09/2023 Unaudited 13,831 40 13,871 10,172 - 124 - 1,180 494 290 1,106 13,366	TUV (Rs in lakhs) (Rs in lakhs) Year ended 30/06/2016 Audited 23,988 84 24,072 17,420 - (274) - (274) - 2,444 884 610 2,070 23,154	S SI. No. 1 2 3 4	ace : Mumbai ite : 30th October, 2024 IIRM HO (formerly C Registered Office: 5th Floor, Ashoka My H Hyde Website: www.lirmholdings.J TATEMENT OF CONSOLIDATED UNAUDITED FINANC Particulars Total Income from Operations Net Profit / (loss) for the period (before Tax, Exceptional and/or Extraordinary items) Net Profit for the period before tax Net Profit for the period before tax Net Profit for the period after tax Total Comprehensive Income for the period [Comprising Profit for the period (after tax)]	known as Sude N: L70200TS194 fome Chambers rabad-500003, 1 n, E-mail: cs@ili AL RESULTS F(30.09.2024 (Un-Audited) 4,823.32 928.32 928.32 920.52 753.12 753.12	921 921 s, S Tel: irm OR
Regd. Office: Plot No.1, Bommasandr Ph: 080 49064300; Email Id: roblr@s STATEMENT OF UNAUDITED FINANCIAL RESULT SI Particulars 1 Income a) Revenue from Operations b) Other Income Net Sales/Income from Operations 2 Expenses: a) Cost of Material Consumed b) Purchase of stock-in-Trade c) Changes in Inventories of Finished goods, work-in-Progress and Stock-in-Trade d) Excise Duty e) Employee benefits expense f) Finance Costs g) Depreciation and amortisation expenses h) Other Expenses Total Expenses 3 Profit/(Loss) before exceptional items and Tax (1-2) Exceptional Items 5 Profit/(Loss) before Tax (3+4) 6 a) Current Tax	ra Industrial A hetrongroup. S FOR THE Q 30/09/2024 Unaudited 5,791 18 5,809 4,495 - (425) - (425) - 635 206 150 618 5,679 130	Area, Hosur com; Websi Quarter ender 30/06/2024 Unaudited 6,457 32 6,489 4,333 407 648 235 147 506 6,276 213 -	Road, Bangala ite: www.shetro D HALF YEAR 30/09/2023 Unaudited 5,954 21 5,975 4,369 - (89) - 582 201 138 546 5,747 228 -	engroup.col ENDED 30th Half Yea 30/09/2024 12,248 50 12,298 8,828 (18) - (18) - 1,283 441 297 1,124 11,955 343 -	m SEPTEN ar ended 30/09/2023 Unaudited 13,831 40 13,871 10,172 - 124 - 1,180 494 290 1,106 13,366 505 -	TUV (Rs in lakhs) (Rs in lakhs) Year ended 30/06/2016 Audited 23,988 84 24,072 17,420 - (274) - (274) - 2,444 884 610 2,070 23,154 918 -	S SI. No. 1 2 2 3 4 5	Ace : Mumbai Ite : 30th October, 2024 IIRM HO (formerly C Registered Office: 5th Floor, Ashoka My H Hyde Website: www.lirmholdings. TATEMENT OF CONSOLIDATED UNAUDITED FINANC Particulars Total Income from Operations Net Profit / (loss) for the period (before Tax, Exceptional and/or Extraordinary items) Net Profit for the period before tax Net Profit for the period after tax Total Comprehensive Income for the period (Comprising Profit for the period (after tax) and Other Comprehensive Income (after tax)] Equity Share Capital	known as Sude IN: L70200TS199 fome Chambers rabad-500003, 1 n, E-mail: cs@ili AL RESULTS F(30.09.2024 (Un-Audited) 4,823.32 928.32 928.32 920.52 753.12	921 921 s, S Tel: irm OR
Si Particulars 1 Income a) Revenue from Operations b) Other Income A Revenue from Operations b) Other Income Notest Sales/Income from Operations 2 Expenses: a) Cost of Material Consumed b) Purchase of stock-in-Trade c) Changes in Inventories of Finished goods, work-in-Progress and Stock-in-Trade d) Excise Duty e) Employee benefits expense f) Finance Costs g) Depreciation and amortisation expenses h) Other Expenses 3 Profit/(Loss) before exceptional items and Tax (1-2) 4 Exceptional Items 5 Profit/(Loss) before Tax (3+4)	ra Industrial A hetrongroup. S FOR THE Q 30/09/2024 Unaudited 5,791 18 5,809 4,495 - (425) - (Area, Hosur com; Websi 20ARTER AN Quarter ender 30/06/2024 Unaudited 6,457 32 6,489 4,333 407 648 235 147 506 6,276 213 - 213	Road, Bangala ite: www.shetro D HALF YEAR 30/09/2023 Unaudited 5,954 21 5,975 4,369 - (89) - 582 201 138 546 5,747 228 - 228	engroup.col ENDED 30th Half Yea 30/09/2024 Unaudited 12,248 50 12,298 8,828 (18) 1,283 441 297 1,124 11,955 343 - 343	m SEPTEN ar ended 30/09/2023 Unaudited 13,831 40 13,871 10,172 - 124 - 1,180 494 290 1,106 13,366 505 - 505	TUV (Rs in lakhs) (Rs in lakhs) Year ended 30/06/2016 Audited 23,988 84 24,072 17,420 - (274) - 2,444 884 610 2,070 23,154 918	S SI. No. 1 2 3 4	ace : Mumbai ite : 30th October, 2024 IIRM HO (formerly C Registered Office: 5th Floor, Ashoka My H Hyde Website: www.lirmholdings.J TATEMENT OF CONSOLIDATED UNAUDITED FINANC Particulars Total Income from Operations Net Profit / (loss) for the period (before Tax, Exceptional and/or Extraordinary items) Net Profit for the period before tax Net Profit for the period before tax Net Profit for the period after tax Total Comprehensive Income for the period [Comprising Profit for the period (after tax)]	known as Sude N: L70200TS194 fome Chambers rabad-500003, 1 n, E-mail: cs@ili AL RESULTS F(30.09.2024 (Un-Audited) 4,823.32 928.32 928.32 920.52 753.12 753.12	av I 92/ s, S Tel: irm OR
Regd. Office: Plot No.1, Bommasandr Ph: 080 49064300; Email Id: roblr@s STATEMENT OF UNAUDITED FINANCIAL RESULT SI Particulars 1 Income a) Revenue from Operations b) Other Income Net Sales/Income from Operations 2 Expenses: a) Cost of Material Consumed b) Purchase of stock-in-Trade c) Changes in Inventories of Finished goods, work-in-Progress and Stock-in-Trade d) Excise Duty e) Employee benefits expense f) Finance Costs g) Depreciation and amortisation expenses h) Other Expenses Total Expenses 3 Profit/(Loss) before exceptional items and Tax (1-2) 4 Exceptional Items 5 Profit/(Loss) before Tax (3+4) 6 Tax expenses a) Current Tax b) Deferred Tax motal Tax Net Profit/(Loss) from the period/year (5-6)	ra Industrial A hetrongroup. S FOR THE Q 30/09/2024 Unaudited 5,791 18 5,809 4,495 - (425) - (425) - (425) - (425) - 130 130 130 20 -	Area, Hosur com; Websi QUARTER AN Quarter ender 30/06/2024 Unaudited 6,457 32 6,489 4,333 407 648 235 147 506 6,276 213 - 213 60 -	Road, Bangala ite: www.shetro D HALF YEAR 30/09/2023 Unaudited 5,954 21 5,975 4,369 - (89) - (89) - 582 201 138 546 5,747 228 - 228 65 - 228	engroup.col ENDED 30th Half Yea 30/09/2024 Unaudited 12,248 50 12,298 8,828 (18) - (18) - 1,283 441 297 1,124 11,955 343 - 343 80 -	m SEPTEN ar ended 30/09/2023 Unaudited 13,831 40 13,871 10,172 - 124 1,180 494 290 1,106 13,366 505 - 505 140 -	TUV (Rs in lakhs) (Rs in lakhs) Year ended 30/06/2016 Audited 23,988 84 24,072 17,420 - (274) 2,444 884 610 2,070 23,154 918 264 1	Da S SI. No. 1 2 3 4 5 6 Not	Ace : Mumbai It : 30th October, 2024 IIRM HO (formerly C Registered Office: 5th Floor, Ashoka My H Hyde Website: www.lirmholdings. TATEMENT OF CONSOLIDATED UNAUDITED FINANC Particulars Total Income from Operations Net Profit / (loss) for the period (before Tax, Exceptional and/or Extraordinary items) Net Profit for the period before tax Net Profit for the pe	known as Sude N: L70200TS199 fome Chambers rabad-500003, 1 n, E-mail: cs@il AL RESULTS F(30.09.2024 (Un-Audited) 4,823.32 928.32 928.32 928.32 928.32 753.12 753.12 753.12 753.12 1,11	av I 92/ 92/ s, S Tel: irm OR
Regd. Office: Plot No.1, Bommasandr Ph: 080 49064300; Email Id: roblr@s StateMent of UNAUDITED FINANCIAL RESULT SI Particulars 1 Income a) Revenue from Operations b) Other Income Net Sales/Income from Operations 2 Expenses: a) Cost of Material Consumed b) Purchase of stock-in-Trade c) Changes in Inventories of Finished goods, work-in-Progress and Stock-in-Trade d) Excise Duty e) Employee benefits expense f) Finance Costs g) Depreciation and amortisation expenses h) Other Expenses 3 Profit/(Loss) before exceptional items and Tax (1-2) 4 Exceptional Items 5 Profit/(Loss) before Tax (3+4) 6 Tax expenses a) Current Tax b) Deferred Tax Total Tax 7 Net Profit/(Loss) from the period/year (5-6) 8 8 Other Comprehensive Income i) Items that will not be reclassified to profit or loss	ra Industrial A hetrongroup. S FOR THE Q 30/09/2024 Unaudited 5,791 18 5,809 4,495 - (425) - (425) - (425) - (425) - 130 130 130 20 - 20	Area, Hosur com; Websi QUARTER AN Quarter ender 30/06/2024 Unaudited 6,457 32 6,489 4,333 407 648 235 147 506 6,276 213 - 213 60 - 60	Road, Bangala ite: www.shetro D HALF YEAR d 30/09/2023 Unaudited 5,954 21 5,975 4,369 - (89) - (89) - 582 201 138 546 5,747 228 - 228 65 - 228 65 - 65	engroup.col ENDED 30th Half Yea 30/09/2024 Unaudited 12,248 50 12,298 8,828 (18) - 1,283 441 297 1,124 11,955 343 - 343 80 - 80	m SEPTEN ar ended 30/09/2023 Unaudited 13,831 40 13,871 10,172 - 124 1,180 494 290 1,106 13,366 505 - 505 140 - 140 -	TUV (Rs in lakhs) Year ended 30/06/2016 Audited 23,988 84 24,072 17,420 - (274) 2,444 884 610 2,070 23,154 918 918 264 1 264 1	S SI. No. 1 2 3 4 5 6 Not 1 5 6 Not	Ace : Mumbai Ite : 30th October, 2024 IIRM HO (formerly C Registered Office: 5th Floor, Ashoka My H Hyde Website: www.lirmholdings. TATEMENT OF CONSOLIDATED UNAUDITED FINANC Particulars Total Income from Operations Net Profit / (loss) for the period (before Tax, Exceptional and/or Extraordinary items) Net Profit for the period before tax Net Profit for the period before tax Net Profit for the period before tax Net Profit for the period after tax Net Profit for the period after tax Total Comprehensive Income for the period [Comprising Profit for the period (after tax) and Other Comprehensive Income (after tax)] Equity Share Capital Earnings per Equity share (nominal value of Rs. 5/- each) - Basic and Diluted (Rs.) es : he above is an extract of the detailed format of Quarter EBI (Listing and Other Disclosure Requirements) Regula	known as Sude N: L70200TS199 fome Chambers rabad-500003, 1 n, E-mail: cs@iii AL RESULTS FO 30.09.2024 (Un-Audited) 4,823.32 928.32 928.32 928.32 928.32 928.32 928.32 1,11 1,11 ty/Annual Finan ions, 2015.	av I 92) s, S Tel Irm OR
Regd. Office: Plot No.1, Bommasandr Ph: 080 49064300; Email Id: roblr@s Statement of UNAUDITED FINANCIAL RESULT SI No Particulars 1 Income a) Revenue from Operations b) Other Income Net Sales/Income from Operations 2 Expenses: a) Cost of Material Consumed b) Purchase of stock-in-Trade c) Changes in Inventories of Finished goods, work-in-Progress and Stock-in-Trade d) Excise Duty e) Employee benefits expense f) Finance Costs g) Depreciation and amortisation expenses h) Other Expenses 3 Profit/(Loss) before exceptional items and Tax (1-2) 4 Exceptional Items 5 Profit/(Loss) before Tax (3+4) 6 Tax expenses a) Current Tax b) Deferred Tax Total Tax Total Tax 7 Net Profit/(Loss) from the period/year (5-6) 8 Other Comprehensive Income i) Items that will not be reclassified to profit or loss a) Remeasurement of the net defined benefit liability/asset	ra Industrial A hetrongroup. S FOR THE Q 30/09/2024 Unaudited 5,791 18 5,809 4,495 - (425) - (425) - (425) - (425) - 130 130 130 20 - 20	Area, Hosur com; Websi QUARTER AN Quarter ender 30/06/2024 Unaudited 6,457 32 6,489 4,333 407 648 235 147 506 6,276 213 - 213 60 - 60	Road, Bangala ite: www.shetro D HALF YEAR d 30/09/2023 Unaudited 5,954 21 5,975 4,369 - (89) - (89) - 582 201 138 546 5,747 228 - 228 65 - 228 65 - 65	engroup.col ENDED 30th Half Yea 30/09/2024 Unaudited 12,248 50 12,298 8,828 (18) - 1,283 441 297 1,124 11,955 343 - 343 80 - 80	m SEPTEN ar ended 30/09/2023 Unaudited 13,831 40 13,871 10,172 - 124 1,180 494 290 1,106 13,366 505 - 505 140 - 140 -	TUV (Rs in lakhs) Year ended 30/06/2016 Audited 23,988 84 24,072 17,420 - (274) 2,444 884 610 2,070 23,154 918 918 264 1 264 1	Da S SI. No. 1 2 3 4 5 6 Not 1 5 6 Not 1 2 1 2 3 4	Ace : Mumbai Ite : 30th October, 2024 IIRM HO (formerly C Registered Office: 5th Floor, Ashoka My H Hyde Website: www.limholdings. TATEMENT OF CONSOLIDATED UNAUDITED FINANC Particulars Total Income from Operations Net Profit / (loss) for the period (before Tax, Exceptional and/or Extraordinary items) Net Profit for the period before tax Net Profit for the period before tax Net Profit for the period after tax Total Comprehensive Income for the period [Comprising Profit for the period (after tax) and Other Comprehensive Income (after tax)] Equity Share Capital Earnings per Equity share (nominal value of Rs. 5/- each) - Basic and Diluted (Rs.) es : he above is an extract of the detailed format of Quarter	known as Sude IN: L70200TS199 fome Chambers rabad-500003, 1 n, E-mail: cs@ili AL RESULTS FO 30.09.2024 (Un-Audited) 4,823.32 928.32 928.32 928.32 928.32 920.52 753.12 753.12 753.12 753.12 753.12 753.12 753.12 753.12 753.12 753.12 753.12 753.12 753.12 753.12 753.12	av I
Si Particulars 1 Income a) Revenue from Operations b) Other Income Net Sales/Income from Operations 2 Expenses: a) Cost of Material Consumed b) Purchase of stock-in-Trade c) Changes in Inventories of Finished goods, work-in-Progress and Stock-in-Trade d) Excise Duty e) Employee benefits expense f) Finance Costs g) Depreciation and amortisation expenses h) Other Expenses Total Expenses 3 Profit/(Loss) before Tax (3+4) 6 Tax expenses a) Current Tax b) Deferred Tax total Tax 7 Net Profit/(Loss) from the period/year (5-6) 8 0 8 9 9 10 11 12 14 15 16 17 18 19 19 19 10 14 <td>ra Industrial A hetrongroup. S FOR THE Q 30/09/2024 Unaudited 5,791 18 5,809 4,495 - (425) - (425) - (425) - (425) - 130 130 130 20 - 20</td> <td>Area, Hosur com; Websi QUARTER AN Quarter ender 30/06/2024 Unaudited 6,457 32 6,489 4,333 407 648 235 147 506 6,276 213 - 213 60 - 60</td> <td>Road, Bangala ite: www.shetro D HALF YEAR d 30/09/2023 Unaudited 5,954 21 5,975 4,369 - (89) - (89) - 582 201 138 546 5,747 228 - 228 65 - 228 65 - 65</td> <td>engroup.col ENDED 30th Half Yea 30/09/2024 Unaudited 12,248 50 12,298 8,828 (18) - 1,283 441 297 1,124 11,955 343 - 343 80 - 80</td> <td>m SEPTEN ar ended 30/09/2023 Unaudited 13,831 40 13,871 10,172 - 124 1,180 494 290 1,106 13,366 505 - 505 140 - 140 -</td> <td>TUV (Rs in lakhs) Year ended 30/06/2016 Audited 23,988 84 24,072 17,420 - (274) 2,444 884 610 2,070 23,154 918 918 264 1 264 1</td> <td>Da S SI. No. 1 2 3 4 5 6 Not 1 5 6 Not 1 5 7 5 6 Not</td> <td>Ace : Mumbai te : 30th October, 2024 IIRM HOU (formerly C Registered Office: 5th Floor, Ashoka My H Hyde Website: www.lirmholdings.) TATEMENT OF CONSOLIDATED UNAUDITED FINANC Particulars Total Income from Operations Net Profit / (loss) for the period (before Tax, Exceptional and/or Extraordinary items) Net Profit / (loss) for the period (before Tax, Exceptional and/or Extraordinary items) Net Profit for the period before tax Net Profit for the period before tax Net Profit for the period after tax Total Comprehensive Income for the period [Comprising Profit for the period (after tax)] Equity Share Capital Earnings per Equity share (nominal value of Rs. 5/- each) - Basic and Diluted (Rs.) es : he above is an extract of the detailed format of Quarter EBI (Listing and Other Disclosure Requirements) Regula he above unaudited consolidated financial results have b y the Board of Directors at their meeting held on Octo Requirements) Regulations, 2015. The statutory auditors</td> <td>known as Sude IN: L70200TS199 fome Chambers rabad-500003, 1 n, E-mail: cs@ili AL RESULTS FO 30.09.2024 (Un-Audited) 4,823.32 928.32 928.32 928.32 920.52 753.12 753.12 753.12 753.12 753.12 753.12 753.12 753.12 753.12 753.12 753.12 753.12</td> <td>av I av I</td>	ra Industrial A hetrongroup. S FOR THE Q 30/09/2024 Unaudited 5,791 18 5,809 4,495 - (425) - (425) - (425) - (425) - 130 130 130 20 - 20	Area, Hosur com; Websi QUARTER AN Quarter ender 30/06/2024 Unaudited 6,457 32 6,489 4,333 407 648 235 147 506 6,276 213 - 213 60 - 60	Road, Bangala ite: www.shetro D HALF YEAR d 30/09/2023 Unaudited 5,954 21 5,975 4,369 - (89) - (89) - 582 201 138 546 5,747 228 - 228 65 - 228 65 - 65	engroup.col ENDED 30th Half Yea 30/09/2024 Unaudited 12,248 50 12,298 8,828 (18) - 1,283 441 297 1,124 11,955 343 - 343 80 - 80	m SEPTEN ar ended 30/09/2023 Unaudited 13,831 40 13,871 10,172 - 124 1,180 494 290 1,106 13,366 505 - 505 140 - 140 -	TUV (Rs in lakhs) Year ended 30/06/2016 Audited 23,988 84 24,072 17,420 - (274) 2,444 884 610 2,070 23,154 918 918 264 1 264 1	Da S SI. No. 1 2 3 4 5 6 Not 1 5 6 Not 1 5 7 5 6 Not	Ace : Mumbai te : 30th October, 2024 IIRM HOU (formerly C Registered Office: 5th Floor, Ashoka My H Hyde Website: www.lirmholdings.) TATEMENT OF CONSOLIDATED UNAUDITED FINANC Particulars Total Income from Operations Net Profit / (loss) for the period (before Tax, Exceptional and/or Extraordinary items) Net Profit / (loss) for the period (before Tax, Exceptional and/or Extraordinary items) Net Profit for the period before tax Net Profit for the period before tax Net Profit for the period after tax Total Comprehensive Income for the period [Comprising Profit for the period (after tax)] Equity Share Capital Earnings per Equity share (nominal value of Rs. 5/- each) - Basic and Diluted (Rs.) es : he above is an extract of the detailed format of Quarter EBI (Listing and Other Disclosure Requirements) Regula he above unaudited consolidated financial results have b y the Board of Directors at their meeting held on Octo Requirements) Regulations, 2015. The statutory auditors	known as Sude IN: L70200TS199 fome Chambers rabad-500003, 1 n, E-mail: cs@ili AL RESULTS FO 30.09.2024 (Un-Audited) 4,823.32 928.32 928.32 928.32 920.52 753.12 753.12 753.12 753.12 753.12 753.12 753.12 753.12 753.12 753.12 753.12 753.12	av I
Regd. Office: Plot No.1, Bommasandr Ph: 080 49064300; Email Id: roblr@s STATEMENT OF UNAUDITED FINANCIAL RESULT Si Particulars 1 Income a) Revenue from Operations b) Other Income Net Sales/Income from Operations 2 Expenses: a) Cost of Material Consumed b) Purchase of stock-in-Trade c) Changes in Inventories of Finished goods, work-in-Progress and Stock-in-Trade d) Excise Duty e) Employee benefits expense f) Finance Costs g) Depreciation and amortisation expenses h) Other Expenses 3 Profit/(Loss) before exceptional items and Tax (1-2) 4 Exceptional Items 5 Profit/(Loss) before Tax (3+4) 6 Tax expenses a) Current Tax b) Deferred Tax Total Tax 7 Net Profit/(Loss) from the period/year (5-6) 8 Other Comprehensive Income i) Items that will not be reclassified to profit or loss a) Remeasurement of the net defined benefit liability/asset b) Income tax related to above ii) Items that will be reclassified to profit or loss a) Remeasurement of the net defined benefit liability/asset b) Income tax related to above ii) Items that will be reclassified to profit or loss a) Remeasurement of the net defined benefit liability/asset b) Income tax related to above ii) Items that will be reclassified to profit or loss Total other Comprehensive Income 9 Total Comprehensive Income (7+ 8) 10 (i) Earning per Share (before extraordinary items)	ra Industrial A hetrongroup. S FOR THE Q 30/09/2024 Unaudited 5,791 18 5,809 4,495 - (425) - (425) - (425) - (425) - 130 130 130 20 - 20	Area, Hosur com; Websi QUARTER AN Quarter ender 30/06/2024 Unaudited 6,457 32 6,489 4,333 407 648 235 147 506 6,276 213 - 213 60 - 60	Road, Bangala ite: www.shetro D HALF YEAR d 30/09/2023 Unaudited 5,954 21 5,975 4,369 - (89) - (89) - 582 201 138 546 5,747 228 546 5,747 228 - 228 65 - 65	engroup.col ENDED 30th Half Yea 30/09/2024 Unaudited 12,248 50 12,298 8,828 (18) - 1,283 441 297 1,124 11,955 343 - 343 80 - 80	m SEPTEN ar ended 30/09/2023 Unaudited 13,831 40 13,871 10,172 - 124 1,180 494 290 1,106 13,366 505 - 505 140 - 140 -	TUV (Rs in lakhs) Year ended 30/06/2016 Audited 23,988 84 24,072 17,420 - (274) 2,444 884 610 2,070 23,154 918 918 264 1 264 1	S SI. No. 1 2 2 3 4 5 6 Not 1 2 2 1 5 6 1 1 5 5 6 1 1 5 5 6 1 1 5 5 6 1 1 5 7 6 1 1 5 7 6	Ace : Mumbai Ite : 30th October, 2024 IIRM HOO (formerly C Registered Office: 5th Floor, Ashoka My H Hyde Website: www.lirmholdings.i TATEMENT OF CONSOLIDATED UNAUDITED FINANC Particulars Total Income from Operations Net Profit / (loss) for the period (before Tax, Exceptional and/or Extraordinary items) Net Profit for the period before tax Net Profit for the period before tax Net Profit for the period after tax Total Comprehensive Income for the period (Comprehensive Income for the period (Comprehensive Income (after tax) and Other Comprehensive Income (after tax) and Other Comprehensive Income (after tax)] Equity Share Capital Earnings per Equity share (nominal value of Rs. 5/- each) - Basic and Diluted (Rs.) es : he above is an extract of the detailed format of Quarter EBI (Listing and Other Disclosure Requirements) Regula he above unaudited consolidated financial results have b y the Board of Directors at their meeting held on Octor Requirements) Regulations, 2015. The statutory auditors nmodified conclusion thereon. he Company's registered office has been relocated from Registration of Regional Director Order for Change of State	known as Sude N: L70200TS199 fome Chambers rabad-500003, 1 n, E-mail: cs@ili AL RESULTS FO 30.09.2024 (Un-Audited) 4,823.32 928.32 928.32 928.32 928.32 920.52 753.12 753.12 753.12 753.12 753.12 1.11 thy/Annual Finan ions, 2015. een reviewed any ber 29, 2024 in have carried our the state of Utt was granted by F	av I av 1921 s, S Tel: imm OR Q ((((tar RO)
State Particulars 1 Income a) Revenue from Operations b) Other Income A Revenue from Operations 2 Expenses: a) Cost of Material Consumed b) Purchase of stock-in-Trade c) Changes in Inventories of Finished goods, work-in-Progress and Stock-in-Trade d) Excise Duty e) Employee benefits expense f) Finance Costs g) Depreciation and amortisation expenses h) Other Expenses 3 Profit/(Loss) before exceptional items and Tax (1-2) 4 Exceptional Items 5 Profit/(Loss) before Tax (3+4) 6 Tax expenses a) Current Tax b) Deferred Tax Total Tax 7 Net Profit/(Loss) from the period/year (5-6) 8 Other Comprehensive Income i) Items that will not be reclassified to profit or loss a) Remeasurement of the net defined benefit liability/asset b) Income tax related to above ii) Items that will be reclassified to profit or loss Total other Comprehensive Income 9 Total Comprehensive Income (7+ 8) 10 (i) Earning per Share (before extraordinary items) (not annualised)	ra Industrial A hetrongroup. S FOR THE Q 30/09/2024 Unaudited 5,791 18 5,809 4,495 - (425) - (425) - 635 206 150 618 5,679 130 130 130 20 - 20 110 - - 110	Area, Hosur com; Websi Quarter ender 30/06/2024 Unaudited 6,457 32 6,489 4,333 407 648 235 147 506 6,276 213 - 213 60 - 60 153 - - - - - - - - - - - -	Road, Bangala ite: www.shetro D HALF YEAR 30/09/2023 Unaudited 5,954 21 5,975 4,369 - (89) - 582 201 138 546 5,747 228 65 5,747 228 65 65 163 - 163	engroup.col ENDED 30th Half Yea 30/09/2024 Unaudited 12,248 50 12,298 8,828 (18) 1,283 441 297 1,124 11,955 343 80 263 263	m SEPTEN ar ended 30/09/2023 Unaudited 13,831 40 13,871 10,172 124 1,180 494 290 1,106 13,366 505 140 - 140 365 - - - - - - - - - - - - -	TUV (Rs in lakhs) Year ended 30/06/2016 Audited 23,988 84 24,072 17,420 - (274) 2,444 884 610 2,070 23,154 918 - 918 264 1 265 653	Da S SI. No. 1 2 3 4 5 6 Not 1 2 3 4 5 6 Not 1 3 1 5 4 5 6 Not 1 3 1 5 6 Not 1 3 1 5 6 8 Not	Ace : Mumbai It : 30th October, 2024 IIRM HO (formerly C Registered Office: 5th Floor, Ashoka My H Website: www.limholdings. TATEMENT OF CONSOLIDATED UNAUDITED FINANCE Particulars Total Income from Operations Net Profit / (loss) for the period (before Tax, Exceptional and/or Extraordinary items) Net Profit for the period after tax Net Profit for the period after tax Net Profit for the period after tax Total Comprehensive Income for the period (Comprising Profit for the period (after tax) and Other Comprehensive Income (after tax)] Equity Share Capital Earnings per Equity share (nominal value of Rs. 5/- each) - Basic and Diluted (Rs.) es: he above is an extract of the detailed format of Quarter EBI (Listing and Other Disclosure Requirements) Regula he above unaudited consolidated financial results have b y the Board of Directors at their meeting held on Octor Requirements) Regulations, 2015. The statutory auditors nmodified conclusion thereon. he Company's registered office has been relocated from	known as Sude N: L70200TS199 fome Chambers rabad-500003, 1 n, E-mail: cs@ili AL RESULTS FO 30.09.2024 (Un-Audited) 4,823.32 928.32 928.32 928.32 928.32 928.32 928.32 928.32 928.32 1,11 1,11 rly/Annual Finan ions, 2015, een reviewed any ber 29, 2024 in have carried our the state of Utt was granted by Fig (IRM Holdings I	av I av 1921 s. STellinm OR Q (((tar RO) Lim
State Particulars 1 Income a) Revenue from Operations b) Other Income Net Sales/Income from Operations c) Other Income Net Sales/Income from Operations c) Other Income Net Sales/Income from Operations 2 Expenses: a) Cost of Material Consumed b) Purchase of stock-in-Trade c) Changes in Inventories of Finished goods, work-in-Progress and Stock-in-Trade d) Excise Duty e) Employee benefits expense f) Finance Costs g) Depreciation and amortisation expenses h) Other Expenses Total Expenses 7 Net Profit/(Loss) before exceptional items and Tax (1-2) 4 Exceptional Items 5 Profit/(Loss) before Tax (3+4) 6 Tax expenses a) Current Tax b) Deferred Tax total Tax 7 Net Profit/(Loss) from the period/year (5-6) Other Comprehensive Income i) Items that will not be reclassified to profit or loss a) Remeasurement of the net defined benefit liability/asset b) Income tax related to above ii) Items that wil	ra Industrial A hetrongroup. S FOR THE Q 30/09/2024 Unaudited 5,791 18 5,809 4,495 - (425) - (425) - (425) - (425) - - (425) - - (425) - - (425) - - - (425) - - - - - - - - - - - - - - - - - - -	Area, Hosur com; Websi 2007 2006/2024 0006/2024 0006/2024 0006/2024 0006/2024 0006/2024 0006/2024 000 0006/2024 000 000 000 000 000 000 000 000 000	Road, Bangala ite: www.shetro D HALF YEAR 30/09/2023 Unaudited 5,954 21 5,975 4,369 - (89) - 582 201 138 546 5,747 228 65 5,747 228 65 - 65 163 -	engroup.col ENDED 30th Half Yea 30/09/2024 Unaudited 12,248 50 12,298 8,828 (18) 1,283 441 297 1,124 11,955 343 80 - 343 80 - 80 263 - - - - -	m SEPTEN ar ended 30/09/2023 Unaudited 13,831 40 13,871 10,172 124 1,180 494 290 1,106 13,366 505 140 - 140 365 - 505 140 - 140 - 140 - - - - - - - - - - - - -	TUV (Rs in lakhs) Year ended 30/06/2016 Audited 23,988 84 24,072 17,420 - (274) 2,444 884 610 2,070 23,154 918 918 264 1 265 653 - <	S SI. No. 12 23 4 56 Not 12 2 5 6 Not 13 5 6 Not 13 5 6 Not 13 5 5 6 Not	Ace : Mumbai te : 30th October, 2024 IIRM HOU (formerly C Registered Office: 5th Floor, Ashoka My H Hyde Website: www.lirmsholdings. TATEMENT OF CONSOLIDATED UNAUDITED FINANC Particulars Total Income from Operations Net Profit / (loss) for the period (before Tax, Exceptional and/or Extraordinary items) Net Profit for the period before tax Net Profit for the period before tax Net Profit for the period after tax Total Comprehensive Income for the period (Comprising Profit for the period (after tax) and Other Comprehensive Income (after tax)] Equity Share Capital Earnings per Equity share (nominal value of Rs. 5/- each) - Basic and Diluted (Rs.) es: The above is an extract of the detailed format of Quarter EBI (Listing and Other Disclosure Requirements) Regula he above unaudited consolidated financial results have b by the Board of Directors at their meeting held on Octor Requirements) Regulations, 2015. The statutory auditors nmodified conclusion thereon. The Company's registered office has been relocated from Registration of Regional Director Order for Change of State ampada Business Solutions Limited has been acquired bi ampada Business Solutions limited h	known as Sude N: L70200TS199 fome Chambers rabad-500003, 1 n, E-mail: cs@ili AL RESULTS FO 30.09.2024 (Un-Audited) 4,823.32 928.32 928.32 928.32 928.32 928.32 928.32 753.12	av I 921 s. S Teli imm OR (((((((((((((((((((
State Particulars Si Particulars 1 Income a) Revenue from Operations b) Other Income Nother Income Net Sales/Income from Operations b) Other Income Net Sales/Income from Operations 2 Expenses: a) Cost of Material Consumed b) Purchase of stock-in-Trade c) Changes in Inventories of Finished goods, work-in-Progress and Stock-in-Trade c) Changes in Inventories of Finished goods, work-in-Progress and Stock-in-Trade d) Excise Duty e) Employee benefits expense f) Finance Costs g) Depreciation and amortisation expenses h) Other Expenses Total Expenses Total Expenses 7 Profit/(Loss) before fax (3+4) 6 Tax expenses a) Current Tax b) Deferred Tax b) Deferred Tax Total Tax 7 Net Profit/(Loss) from the period/year (5-6) 8 Other Comprehensive Income i) Items that will not be reclassified to profit or loss a) Remeasurement of the net defined benefit liability/asset b) Income tax related to above ii) Items that will be reclassified to profit or loss cotal Gomprehensive Income	ra Industrial A hetrongroup. S FOR THE Q 30/09/2024 Unaudited 5,791 18 5,809 4,495 - (425) 635 206 150 618 5,679 130 130 20 110 - 20 110 - 110 - 110	Area, Hosur com; Websi Quarter ender 30/06/2024 Unaudited 6,457 32 6,489 4,333 407 648 235 147 506 6,276 213 - 213 60 - 506 6,276 213 - 147 506 6,276 213 - 153 - 153 1.70	Road, Bangala ite: www.shetro D HALF YEAR 30/09/2023 Unaudited 5,954 21 5,975 4,369 - (89) - 582 201 138 546 5,747 228 - 201 138 546 5,747 228 - 228 65 - 65 163 - 163 -	engroup.col ENDED 30th Half Yea 30/09/2024 Unaudited 12,248 50 12,298 8,828 (18) 1,283 441 297 1,124 11,955 343 80 - 80 263 - 263 2.92	m SEPTEN ar ended 30/09/2023 Unaudited 13,831 40 13,871 10,172 124 1,180 494 290 1,106 13,366 505 505 140 - 140 365 - - - - - - - - - - - - -	TUV (Rs in lakhs) Year ended 30/06/2016 Audited 23,988 84 24,072 17,420 - (274) 2,444 884 610 2,070 23,154 918 - 918 264 1 265 653 - <	S SI. No. 12 23 4 56 Not 12 25 6 Not 15 21 56 11 25 56 11 25 56 11 25 56 11 25 56 11 25 56 11 25 56 11 25 56 11 25 56 57 56 56 56 56 56 56 56 56 56 56 56 56 56	Ace : Mumbai te : 30th October, 2024 IIRM HOU (formerly C Registered Office: 5th Floor, Ashoka My H Hyde Website: www.lirmholdings.) TATEMENT OF CONSOLIDATED UNAUDITED FINANC Particulars Total Income from Operations Net Profit / (loss) for the period (before Tax, Exceptional and/or Extraordinary items) Net Profit for the period before tax Net Profit for the period after tax Total Comprehensive Income for the period (Comprising Profit for the period (after tax) and Other Comprehensive Income (after tax)] Equity Share Capital Earnings per Equity share (nominal value of Rs. 5/- each) - Basic and Diluted (Rs.) es: he above is an extract of the detailed format of Quarter EBI (Listing and Other Disclosure Requirements) Regula he above unaudited consolidated financial results have b y the Board of Directors at their meeting held on Octor (equirements) Regulations, 2015. The statutory auditors nmodified conclusion thereon. he Company's registered office has been relocated from Registration of Regional Director Order for Change of State sampada Business Solutions Limited has been acquired b sampada Business Solutions Limited has been acquired b sampada Business Solutions Limited has been acquired b	known as Sude N: L70200TS199 fome Chambers rabad-500003, 1 n, E-mail: cs@ili AL RESULTS FO 30.09.2024 (Un-Audited) 4,823.32 928.32 928.32 928.32 928.32 928.32 928.32 753.12	av I 921 s. S Teli imm OR (((((((((((((((((((
Regd. Office: Plot No.1, Bommasandr Ph: 080 49064300; Email Id: roblr@s StateMent OF UNAUDITED FINANCIAL RESULT Si Particulars 1 Income a) Revenue from Operations b) Other Income Net Sales/Income from Operations 2 Expenses: a) Cost of Material Consumed b) Purchase of stock-in-Trade c) Changes in Inventories of Finished goods, work-in-Progress and Stock-in-Trade d) Excise Duty e) Employee benefits expense f) Finance Costs g) Depreciation and amortisation expenses h) Other Expenses Total Expenses 3 Profit/(Loss) before exceptional items and Tax (1-2) 4 Exceptional Items 5 Profit/(Loss) before Tax (3+4) 6 Tax expenses a) Current Tax b) Deferred Tax Total Tax 7 Net Profit/(Loss) from the period/year (5-6) 8 Other Comprehensive Income ii) Items that will not be reclassified to profit or loss a) Remeasurement of the net defined benefit liability/asset b) Income tax related to above iii) Items that will be reclassified to profit or loss Total other Comprehensive Income 9 Total Comprehensive Income (7+ 8) 10 (i) Earning per Share (before extraordinary items) (not annualised) a) Basic	ra Industrial A hetrongroup. S FOR THE Q 30/09/2024 Unaudited 5,791 18 5,809 4,495 (425) 635 206 150 618 5,679 130 130 20 110 130 20 110 110 1.22 1.22 1.22	Area, Hosur com; Websi 20ARTER AN Quarter ender 30/06/2024 Unaudited 6,457 32 6,489 4,333 407 648 235 147 506 6,276 213 60 6,276 213 60 153 - 153 1.70 1.70 1.70 1.70	Road, Bangala ite: www.shetro D HALF YEAR d 30/09/2023 Unaudited 5,954 21 5,975 4,369 - (89) - 582 201 138 546 5,747 228 65 5,747 228 65 163 - 163 - 163 1.81 1.81 1.81	engroup.col ENDED 30th Half Yea 30/09/2024 12,248 50 12,298 8,828 - (18) 1,283 441 297 1,124 11,955 343 - 343 80 263 2.92 2.92 2.92 2.92 2.92	m SEPTEN ar ended 30/09/2023 Unaudited 13,831 40 13,871 10,172 124 1,180 494 290 1,106 13,366 505 140 - 140 - 140 365 - - - - - - - - - - - - -	TUV (Rs in lakhs) (Rs in lakhs) Year ended 30/06/2016 Audited 23,988 84 24,072 17,420 (274) 2,444 884 610 2,070 23,154 918 918 264 1 265 653 - 653 7.26 7.26 7.26	S SI. No. 12 23 4 56 Not 12 25 6 Not 15 21 56 11 25 56 11 25 56 11 25 56 11 25 56 11 25 56 11 25 56 11 25 56 11 25 56 57 56 56 56 56 56 56 56 56 56 56 56 56 56	Ace : Mumbai te : 30th October, 2024 IIRM HO (formerly C Registered Office: 5th Floor, Ashoka My H Hyde Website: www.lirmholdings. TATEMENT OF CONSOLIDATED UNAUDITED FINANC Particulars Total Income from Operations Net Profit / (loss) for the period (before Tax, Exceptional and/or Extraordinary items) Net Profit for the period before tax Net Profit for the period after tax Total Comprehensive Income for the period (Comprising Profit for the period (after tax)) Equity Share Capital Earnings per Equity share (nominal value of Rs. 5/- eact) - Basic and Diluted (Rs.) es : The above is an extract of the detailed format of Quarter EBI (Listing and Other Disclosure Requirements) Regula he above unaudited consolidated financial results have b y the Board of Directors at their meeting held on Octor Requirements) Regulations, 2015. The statutory auditors modified conclusion thereon. the Company's registered office has been relocated from Registration of Regional Director Order for Change of State ampada Business Solutions Limited has become a subsiduated the full Financial Results are available on the websites of the full Financial Results are available on the websites of the full Financial Results are available on the websites of the full Financial Results are available on the websites of the full Financial Results are available on the websites of the full Financial Results are available on the websites of the full Financial Results are available on the websites of the full Financial Results are available on the websites of the full Financial Results are available on the websites of the full Financial Results are available on the websites of the full Financial Results are available on the websites of the full Financial Results are available on the websites of the full Financial Results are available on the websites of the full Financial Results are available on the websites of the full Financial Results are available on the websites of the full Financial Results are available	known as Sude N: L70200TS199 fome Chambers rabad-500003, 1 n, E-mail: cs@ili AL RESULTS FO 30.09.2024 (Un-Audited) 4.823.32 928.	av I 921 s. S Teli imm OR (((((((((((((((((((
Price Pictor	ra Industrial A hetrongroup. S FOR THE Q 30/09/2024 Unaudited 5,791 18 5,809 4,495 - (425) 635 206 150 618 5,679 130 130 20 110 - 10 110 - 110 1.22 1.22 1.22	Area, Hosur com; Websi Quarter ender 30/06/2024 Unaudited 6,457 32 6,489 4,333 407 648 235 147 506 6,276 213 - 213 60 - 506 6,276 213 - 147 506 6,276 213 - 147 506 6,276 213 - 147 506 6,276 213 - 147 506 6,276 213 - 153 - 153 1.70 1.70 1.70	Road, Bangala ite: www.shetro D HALF YEAR d 30/09/2023 Unaudited 5,954 21 5,975 4,369 - (89) - 582 201 138 546 5,747 228 65 5,747 228 65 163 - 163 1.81 1.81 1.81	engroup.col ENDED 30th Half Yea 30/09/2024 Unaudited 12,248 50 12,298 8,828 (18) 1,283 441 297 1,124 11,955 343 80 263 263 263 2.92 2.92 2.92 2.92 2.92 2.92	m SEPTEN ar ended 30/09/2023 Unaudited 13,831 40 13,871 10,172 124 1,180 494 290 1,106 13,366 505 140 13,366 505 140 - 365 4.06 4.06 4.06 4.06	TUV (Rs in lakhs) Year ended 30/06/2016 Audited 23,988 84 24,072 17,420 (274) 2,444 884 610 2,070 23,154 918 918 264 1 265 653 - 653 7.26 7.26 7.26 7.26	S SI. No. 12 23 4 56 Not 12 25 6 Not 15 21 56 11 25 56 11 25 56 11 25 56 11 25 56 11 25 56 11 25 56 11 25 56 11 25 56 57 56 56 56 56 56 56 56 56 56 56 56 56 56	Acce : Mumbai te : 30th October, 2024 IIRM HOO (formerly C Registered Office: 5th Floor, Ashoka My Hyde Website: www.limtholdings. TATEMENT OF CONSOLIDATED UNAUDITED FINANC Particulars Total Income from Operations Net Profit / (loss) for the period (before Tax, Exceptional and/or Extraordinary items) Net Profit for the period before tax Net Profit for the period after tax Total Comprehensive Income for the period (Comprising Profit for the period (after tax) and Other Comprehensive Income (after tax) Equity Share Capital Earnings per Equity share (nominal value of Rs. 5/- each) - Basic and Diluted (Rs.) es: he above is an extract of the detailed format of Quarter EBI (Listing and Other Disclosure Requirements) Regula he above unaudited consolidated financial results have by y the Board of Directors at their meeting held on Octo Reguirements) Regulations, 2015. The statutory auditors nmodified conclusion thereon. he Company's registered office has been relocated from Registration of Regional Director Order for Change of State ampada Business Solutions Limited has been acquired bi ampada Business Solutio	known as Sude N: L70200TS199 fome Chambers rabad-500003, 1 n, E-mail: cs@ili AL RESULTS FO 30.09.2024 (Un-Audited) 4,823.32 928.32 928.32 928.32 928.32 928.32 928.32 753.12	av I 921 s. S Teli imm OR (((((((((((((((((((
Price Particulars SI Particulars 1 Income a) Revenue from Operations b) Other Income Net Sales/Income from Operations 2 2 Expenses: a) Cost of Material Consumed b) Purchase of stock-in-Trade c) Changes in Inventories of Finished goods, work-in-Progress and Stock-in-Trade c) Changes in Inventories of Finished goods, work-in-Progress and Stock-in-Trade d) Excise Duty e) Employee benefits expense f) Finance Costs g) Depreciation and amortisation expenses h) Other Expenses Total Expenses 3 Profit/(Loss) before Tax (3+4) 6 Tax expenses a) Current Tax b) Deferred Tax total Tax 7 Net Profit/(Loss) from the period/year (5-6) 0 (Ther Comprehensive Income i) Items that will not be reclassified to profit or loss a) Remeasurement of the net defined benefit liability/asset b) Income tax related to above ii) Items that will be reclassified to profit or loss c) Total Comprehensive Income (7+ 8) <	ra Industrial A hetrongroup. S FOR THE Q 30/09/2024 Unaudited 5,791 18 5,809 4,495 - (425) - (425) - 635 206 150 618 5,679 130 130 20 - 130 130 20 - 10 - 110 - 110 1.22 1.22 1.22 1.22 d Quarter and Ha commended by the second secon	Area, Hosur com; Websi Quarter ender 30/06/2024 Unaudited 6,457 32 6,489 4,333 407 648 235 147 506 6,276 213 - 213 60 - 506 6,276 213 - 147 506 6,276 213 - 147 506 6,276 213 - 147 506 6,276 213 - 147 506 6,276 213 - 147 506 6,276 213 - 147 506 6,276 213 - 213 60 - 153 - 153 1,70 1,70 1,70 1,70 1,70 2,70 2,70 2,70 2,70 2,70 2,70 2,70 2	Road, Bangala ite: www.shetro D HALF YEAR d 30/09/2023 Unaudited 5,954 21 5,975 4,369 - (89) - 582 201 138 546 5,747 228 65 5,747 228 65 163 - 163 163 1.81 1.81 1.81 1.81 1.81 20th September, 20 ittee, were approve	endgroup.col ENDED 30th Half Yea 30/09/2024 1 12,248 50 12,298 8,828 012,298 8,828 012,298 8,828 012,298 8,828 012,298 8,828 012,298 8,828 012,298 8,828 012,298 3,431 1,283 441 297 1,124 11,9555 3433 343 80 263 - 263 - 263 - 263 - 263 - 202 2,92 2,92 2,92 2,92 2,92 2,92 2,92 2,92 2,92 2,92 2,92 2,92 2,92 2,92 2,92 2,92 2,92 2,92 2,92 2,92 2,92 2,92 2,92 2,92	m SEPTEN ar ended 30/09/2023 Unaudited 13,831 40 13,871 10,172 124 1,180 494 290 1,106 13,366 505 140 - 505 140 - 365 4.06 4.06 4.06 4.06 2 been subjet	TUV (Rs in lakhs) Year ended 30/06/2016 Audited 23,988 84 24,072 17,420 - (274) 2,444 884 610 2,070 23,154 918 - 918 264 1 265 653 - <	S SI. No. 12 23 4 56 Not 12 25 6 Not 15 21 56 15 25 56 15 25 56 15 56 56 56 56 56 56 56 56 56 56 56 56 56	ace : Mumbai te : 30th October, 2024 IIRM HOO (formerly C Registered Office: 5th Floor, Ashoka My Hyde Website: www.limtholdings. TATEMENT OF CONSOLIDATED UNAUDITED FINANC Particulars Total Income from Operations Net Profit / (loss) for the period (before Tax, Exceptional and/or Extraordinary items) Net Profit for the period before tax Net Profit for the period after tax Total Comprehensive Income for the period [Comprising Profit for the period (after tax) and Other Comprehensive Income (after tax) Total Comprehensive Income (after tax) Equity Share Capital Earnings per Equity share (nominal value of Rs. 5/- each) - Basic and Diluted (Rs.) es: he above is an extract of the detailed format of Quarte EBI (Listing and Other Disclosure Requirements) Regula he above unaudited consolidated financial results have by y the Board of Directors at their meeting held on Octo Requirements) Regulations, 2015. The statutory auditors nmodified conclusion thereon. he Company's registered office has been relocated from Registration of Regional Director Order for Change of State ampada Business Solutions Limited has been acquired bi ampada Business Solutions Limited has bee	known as Sude N: L70200TS199 fome Chambers rabad-500003, 1 n, E-mail: cs@ili AL RESULTS FO 30.09.2024 (Un-Audited) 4,823.32 928.32 928.32 928.32 928.32 928.32 928.32 928.32 928.32 928.32 928.32 928.32 10.05 753.12 1.11 thy/Annual Finan ions, 2015, sen reviewed an ber 29, 2024 in have carried out the state of Utb was granted by F y IIRM Holdings I lary [99.93%] w. the Stock Excha 30.09.2024	av I 921 s. S Teli imm OR (((((((((((((((((((
Profit/Loss) before tax (3+4) 6 7 Nother Expenses a) Cost of Material Consumed b) Other Income Net Sales/Income from Operations b) Other Income Net Sales/Income from Operations 2 Expenses: a) Cost of Material Consumed b) Purchase of stock-in-Trade c) Changes in Inventories of Finished goods, work-in-Progress and Stock-in-Trade d) Excise Duty e) Employee benefits expense f) Finance Costs g) Depreciation and amortisation expenses h) Other Expenses Total Expenses Total Expenses Profit/Loss) before Tax (3+4) 6 Tax expenses a) Current Tax b) Deferred Tax total Tax 7 Net Profit/(Loss) from the period/year (5-6) 8 Other Comprehensive Income i) Items that will not be reclassified to profit or loss a) Remeasurement of the net defined benefit liability/asset b) Income tax related to above ii) Items that will not be reclassified to profit or loss c) Refene	ra Industrial A hetrongroup. S FOR THE Q 30/09/2024 Unaudited 5,791 18 5,809 4,495 - (425) - 635 206 150 618 5,679 130 130 20 - 20 110 - 130 130 20 - 20 110 - 110 - 122 1.22 1.22 d Quarter and Ha commended by th y is engaged in th assified/regroupe	Area, Hosur com; Websi 20ARTER AN Quarter ender 30/06/2024 Unaudited 6,457 32 6,489 4,333 407 648 235 147 506 6,276 213 - 213 60 - 60 153 - 153 1.70 1.70 1.70 1.70 1.70 1.70 1.70 1.70 1.70	Road, Bangala ite: www.shetro D HALF YEAR d 30/09/2023 Unaudited 5,954 21 5,975 4,369 - (89) - 582 201 138 546 5,747 228 - 228 65 5,747 228 - 228 65 163 - 163 163 1.81 1.81 1.81 1.81 1.81 1.81 1.81 1.8	endgroup.col ENDED 30th Half Yea 30/09/2024 12,248 50 12,298 8,828 - (18) 1,283 441 297 1,124 11,955 343 - 343 80 263 263 2.92	m SEPTEN ar ended 30/09/2023 Unaudited 13,831 40 13,871 10,172 124 1,180 494 290 1,106 13,366 505 140 - 140 365 140 - 365 4.06 4.06 4.06 4.06 4.06 4.06	Important (Rs in lakhs) Year ended 30/06/2016 Audited 23,988 84 24,072 17,420 (274) 2,444 884 610 2,070 23,154 918 918 264 1 265 653 - 653 7.26 7.	S SI. No. 12 23 4 56 Not 12 25 6 Not 15 21 56 15 25 56 15 25 56 15 56 56 56 56 56 56 56 56 56 56 56 56 56	Acce : Mumbai te : 30th October, 2024 IIRM HOO (formerly C Registered Office: 5th Floor, Ashoka My Hyde Website: www.limtholdings. TATEMENT OF CONSOLIDATED UNAUDITED FINANC Particulars Total Income from Operations Net Profit / (loss) for the period (before Tax, Exceptional and/or Extraordinary items) Net Profit for the period before tax Net Profit for the period after tax Total Comprehensive Income for the period (Comprising Profit for the period (after tax) and Other Comprehensive Income (after tax) Equity Share Capital Earnings per Equity share (nominal value of Rs. 5/- each) - Basic and Diluted (Rs.) es: he above is an extract of the detailed format of Quarter EBI (Listing and Other Disclosure Requirements) Regula he above unaudited consolidated financial results have by y the Board of Directors at their meeting held on Octo Reguirements) Regulations, 2015. The statutory auditors nmodified conclusion thereon. he Company's registered office has been relocated from Registration of Regional Director Order for Change of State ampada Business Solutions Limited has been acquired bi ampada Business Solutio	known as Sude N: L70200TS199 fome Chambers rabad-500003, 1 n, E-mail: cs@ill AL RESULTS FO 30.09.2024 (Un-Audited) 4,823.32 928.	av I 921 s. S Teli imm OR (((((((((((((((((((
Preside Profit/(Loss) Performation Signed Particulars 1 Income a) Revenue from Operations b) Other Income Net Sales/Income from Operations c) Other Income Net Sales/Income from Operations 2 Expenses: a) Cost of Material Consumed b) Purchase of stock-in-Trade c) Changes in Inventories of Finished goods, work-in-Progress and Stock-in-Trade d) Excise Duty e) Employee benefits expense f) Finance Costs g) Depreciation and amortisation expenses h) Other Expenses Total Expenses Total Expenses 3 Profit/(Loss) before Tax (3+4) 6 Tax expenses a) Current Tax b) Deferred Tax b) Deferred Tax Total Tax 7 Net Profit/(Loss) from the period/year (5-6) 8 Other Comprehensive Income i) Items that will be reclassified to profit or loss a) Remeasurement of the net defined benefit liability/asset b) Income tax related to above ii) Items that will be reclassified to profit or loss Total Comprehensive Income 9 Total Comprehensive Income (7+ 8) 10 I	ra Industrial A hetrongroup. S FOR THE Q 30/09/2024 Unaudited 5,791 18 5,809 4,495 - (425) - (425) - 635 206 150 618 5,679 130 130 20 - 20 110 - 10 - 110 1.22 1.22 1.22 1.22 d Quarter and Ha commended by th y is engaged in th assified/regroupe principles states to	Area, Hosur com; Websi 20ARTER AN Quarter ender 30/06/2024 Unaudited 6,457 32 6,489 4,333 407 648 235 147 506 6,276 213 - 213 60 - 60 153 - 153 1.70 1.70 1.70 1.70 1.70 1.70 1.70 1.70 1.70	Road, Bangala ite: www.shetro D HALF YEAR d 30/09/2023 Unaudited 5,954 21 5,975 4,369 - (89) - 582 201 138 546 5,747 228 - 228 65 5,747 228 - 228 65 163 - 163 163 1.81 1.81 1.81 1.81 1.81 1.81 1.81 1.8	endgroup.col ENDED 30th Half Yea 30/09/2024 12,248 50 12,298 8,828 - (18) 1,283 441 297 1,124 11,955 343 - 343 80 263 263 2.92	m SEPTEN ar ended 30/09/2023 Unaudited 13,831 40 13,871 10,172 124 1,180 494 290 1,106 13,366 505 140 - 505 140 - 365 4.06 4.06 4.06 4.06 4.06 4.06 4.06	Important (Rs in lakhs) Year ended 30/06/2016 Audited 23,988 84 24,072 17,420 (274) 2,444 884 610 2,070 23,154 918 918 264 1 265 653 - 653 7.26 7.	S SI. No. 12 23 4 56 Not 12 25 6 Not 15 21 56 15 25 56 15 25 56 15 56 56 56 56 56 56 56 56 56 56 56 56 56	ace : Mumbai te : 30th October, 2024 IIRM HOO (formerly C Registered Office: 5th Floor, Ashoka My Hyde Website: www.limtholdings. TATEMENT OF CONSOLIDATED UNAUDITED FINANC Particulars Total Income from Operations Net Profit / (loss) for the period (before Tax, Exceptional and/or Extraordinary items) Net Profit for the period before tax Net Profit for the period after tax Total Comprehensive Income for the period [Comprising Profit for the period (after tax) and Other Comprehensive Income (after tax) Total Comprehensive Income (after tax) Equity Share Capital Earnings per Equity share (nominal value of Rs. 5/- each) - Basic and Diluted (Rs.) es: he above is an extract of the detailed format of Quarte EBI (Listing and Other Disclosure Requirements) Regula he above unaudited consolidated financial results have by y the Board of Directors at their meeting held on Octo Requirements) Regulations, 2015. The statutory auditors nmodified conclusion thereon. he Company's registered office has been relocated from Registration of Regional Director Order for Change of State ampada Business Solutions Limited has been acquired bi ampada Business Solutions Limited has bee	known as Sude N: L70200TS199 fome Chambers rabad-500003, 1 n, E-mail: cs@ili AL RESULTS FO 30.09.2024 (Un-Audited) 4,823.32 928.32 928.32 928.32 928.32 928.32 928.32 928.32 928.32 928.32 928.32 928.32 10.05 753.12 1.11 thy/Annual Finan ions, 2015, sen reviewed an ber 29, 2024 in have carried out the state of Utb was granted by F y IIRM Holdings I lary [99.93%] w. the Stock Excha 30.09.2024	av I 921 s. S Teli imm OR (((((((((((((((((((

Reg	Vector VEDANTA LIMITED CIN: L13209MH1965PLC291394 CIN: L13209MH1965PLC291394 Regd. Office: 1st Floor, 'C' Wing, Unit 103, Corporate Avenue, Atul Projects, Chakala, Andheri (East), Mumbai – 400 093 Phone No.: +91-22 6643 4500; Fax: +91-22 6643 4530 Website: www.vedantalimited.com; Email ID: comp.sect@vedanta.co.in										
NOTICE NOTICE is hereby given that the following Share Certificate of face value Re. 1/- of the Company as per details given hereunder have been reported LOST/MISPLACED and if NO OBJECTION is received within 15 days from the date of publication of this Notice, we shall consider issuance of Duplicate Share Certificate thereof:											
S.	Nome of Charabaldar	Falia Na	Chause	Distinct	ive Nos.	Share					
No.	Name of Shareholder	Folio No.	Shares	From	То	Certificate No.					
1 1	RABINDER SINGH SAHNI AJIT SING SAHNI	SGL111577	400	865660732	865661131	832007					
For Vedanta Limited Place: New Delhi Date: October 31, 2024 Company Secretary & Compliance Officer											
	WEBSOL EI Regd. Off : Plot No. 849, Block P 4 Ph : (033) 24000419 Er	CIN : L29307V 8 Pramatha Cho	VB1990PLC0 udhary Sarar)48350 ni, 2nd Floor, Ne	w Alipore, Kolk;						

Ph : (033) 24000419 | Email : websol@webelsolar.com ; Website : www.webelsolar.com Statement of Unaudited Financial Results for the Quarter and Half Year Ended 30th September, 2024 (₹ in Crore)

			Quarter Ender	d S	Half Yea	Year Ended	
e1		30.09.2024	30.06.2024	30,09.2023	30.09.2024	30.09.2023	31.03.2024
SL. No.,	PARTICULARS	Unaudited	Unaudited	Unaudited	Unaudited	Unaudited	Audited
1	Total Income from Operations	143.55	111.60	0.30	255.16	0.48	25.86
2	Net Profit/(Loss) for the period (before Tax and Exceptional item)	48.61	31.81	(5.28)	80.46	(10.97)	(47.34)
3	Net Profit/(Loss) for the period before Tax (after Exceptional item)	48.61	31.81	(5.28)	80.46	(10.97)	(152.68)
4	Net Profit/(Loss) for the period after Tax (after Exceptional item)	41.98	22.88	(3.95)	64.88	(8.94)	(120.96)
5	Total Comprehensive Income for the period (Comprising	41.92	22.82	(3.95)	64.77	(8.94)	(121.21)
325	Profit and other Comprehensive Income for the period)	102530	727539	Magaze	329-255	North 1	le oursi
6	Equity Share Capital (Face value ₹10/-)	42.21	42.21	38.80	42.21	38.80	42.21
7	Other Equity excluding Revaluation Reserve	9	1 B	•		- E.	65.51
8	Earning per Share (of ₹10/- each)	10.07	1000	OPENNED.	226.862	00000000	100.001
	(i) Basic(ኛ) (ii) Diluted (ኛ)	15.37 15.26	5.42 5.42	(1.02) (1.02)	15.37 15.26	(2.31) (2.31)	(29.99) (29.99)
Not		CORRECT OF STREET	3817682	(the set		7000.7	Texast.
	he above is an extract of the detailed format of Unaudited Fin	annial Mesu			the second s	- 101 L (TR)	0.0.0.00
r) (? (v) Naci	EBI (Listing Obligations and Disclosure Requirements) Regu he full format of the Financial Results are available on the Sto www.nseindia.com) and Company's, website (www.webelsola e of Signature : Kolkata : The 29th day of October, 2024	lations, 201 ck Exchang	5.	a BSE websi	le (www.bse od on behalf)	1011 ^{- B} 131	NSE websi of Directors

Quarter ended

30.09.2024 30.06.2024 30.09.2023 30.09.2024 30.09.23 31.03.2024

Unaudited Unaudited Unaudited Unaudited Unaudited Audited



Place : Date

Six months ended Year ended

Mahanadi Coalfields Limited (A Subsidiary of Coal India Limited) Jagruti Vihar, Burla - 768020, Dist. - Sambalpur, Odisha Ph. (EPABX) : 0663-2542461 to 469 Website : www.mahanadicoal.in

Notice "All the tenders issued by CIL and its Subsidiaries for procurement of Goods, Works and Services are available on website of Coal India Ltd. www.coalindia.in, respective subsidiary Company, (MCL, www.mahanadicoal.in), CIL e-procurment portal https://coalindiatenders.nic.in and Central Public Procurement Portal https://eprocure. gov.in In addition, procurement is also done through GeM portal https://gem.gov.in". **R-5227**

PEE CEE COSMA SOPE LTD. CIN: L24241UP1986PLC008344 www.peeceecosma.com Regd. Office : Padamplaza, Hall No. H1-H2, First Floor, Plot No.5 Sec.-16B, Awas Vikas Sikandra Yojna, Agra - 07 (U.P.) Tel. : 0562-2527331/32, 2650500, 3500550, E-mail : info@peeceecosma.com **PUBLIC NOTICE** Pursuant to Regulation 29 read with Regulation 47 of SEBI (Listing Obligation and Disclosure Requirement) Regulations, 2015, Notice is hereby given that a Meeting of Board of Directors of the Company is scheduled to be held on Monday, 11h November, 2024 at the Registered Office to inter alia approve and take on record the Un Audited Financial Results for the Quarter and half year ended 30th September, 2024, alongwith Limited Review Report thereon. Trading Window for dealing in securities of the Company for all the Directors Designated Persons and their immediate relative(s) is under closure from 1st October, 2024 and will remain closed till the end of 48 hours after the results are made public on11th November, 2024. The Notice is also available on the Stock Exchanges website www.bseindia.com and company's website www.peeceecosma.com For & on behalf of the Board

: Agra	PEE CEE COSMA SOPE LIMITED MAYANK JAIN
: 30.10.2024	(Executive Chairman) DIN:00112947

8	CIN: Regd. Off. : 5F, Everes Head Off. : Unit No. Saket Di Webs	L70109WI st, 46/C, Cf 4 & 5, IIIrd strict Centr ite: www.a:	B1986PLC0 howringhee Floor, Sout e, New Dell shianahous	Road, Kolkata – 700 hern Park, Plot No. I hi -110 017	
		PUBLIC	ONOTICE		
with to is	s is to inform to all conc necessary indemnity b sue duplicate share c which is given herein b	ond and aff ertificate in	idavit from s	hareholder(s) of the c	ompany
SI. No.	Name of Regd. Shareholder	L.F. No.	Share Certificate No.	Distinctive No.	No. of Shares
1,,	S Jaya	0013807	2650	4922751-4924500	1,750
10050320	ce the company is in person who has object		Cr. 16		1040 m Ex 1040 m 1

Since any person who has objection on such issue, may lodge his objection within 15 days from the date of appearance of this advertisement to the company

FINANCIAL EXPRESS

	Contraction of the local distance of the loc			Unaudited		Audited	15	days from the date of appearance of the	nis advertisement	to the company
1	and the second	23,085	19,604	38,346	38,200	97,453		its Registrar M/s. Beetal Financial & Co		TO DE L'ADRENE PORTE DE LA DECEMBRE
1	135	267	(643)	402	(1,265)	(6,221)	1 1 1 1 1 1 1 1 1 1 1 1 1 1 1 1 1 1 1	ouse, 99, Madangir, Behind Local Shop		The second s
	10000	10000	1/23424000	N2 President	0.00000000000	10/20/2020 0 1		ass Mandir, New Delhi-110 062.		
	135	44	(643)	179	(1,265)	(6,221)	1.43		For Ashian	a Housing Ltd.
	135	44	(643)	179	(1,265)	(6,221)			i or mattiali	Sd/-
1/							DI	ace : New Delhi		Nitin Sharma
							1.000	ate : 30th October, 2024	(Com	1 - 7 - 7 - 7 - 7 - 7 - 7 - 7 - 7 - 7 -
	130	39	(642)	169	(1,262)	(6,240)	0	ate . 3001 October, 2024	(Com	pany Secretary)
-	2,311	2,311	2,311	2,311	2,311	2,311	-			
0	1000	20	HIPE CO.	1	2	10533		GLUHEND INDIA PR CIN : U74994MH201		MITED
_		-						Corporate Office : 346, Patparganj Industria		elhi-110092
								Regd. Office : 23, Floor-2, Plot-59/61, Arsiwi		
-	0.06	0.02	(0.28)	80.0	(0.55)	(2.69)		Colaba, Mumbai -400009		nineran ayar G
- 62	0.06	0.02	(0.28)	0.08	(0.55)	(2.69)	(ecca)	Tel: 011-48464300, email id: info@sagemetals.	co.in, website: www.sa	agemetals.com
- 2	0.00	0.02	(0.20)	0.06	(0.00)	12:09	Exir	act of the Statement of Consolidated Audited Financia (All Amo	a Results for the Year E unts in Rs. Millions, unl	
20000			<u>128</u> 4303074	a an	12222222222	10000000	Part	19.11.2010.00	For The Year Ended	and the second se
Results	s filed with t	he Stock	Exchange	as under Reg	julation 33 of	the SEBI	1060	numara :	31.03.2023	31.03:2022
tions, 2	015. The fu	Il format	of the Fin	ancial Resul	ts are availat	ble on the			(Audited)	(Audited)
nseindi	a.com resor	actively an	nd on Cor	npany's web	site at www.o	nida.com	4	Total Income from operations	7,549,79	7,763.24
	INCOMENTATION OF A DESCRIPTION OF A DESC	12 LC CARLOND	a barren arrende		rd of Director	C12.03030000011	2	Net Loss for the period (before tax,	1,040,12	1,153.64
re vebi	- neven on h	owne di l	ene mecul	al AL INC DUG		9 1100 011	4	Exceptional and/or Extra Ordinary Items)	(549.35)	(596.44)
			F	or MIRC EL	ECTRONICS	LIMITED	3	Net Loss for the period before tax	(arta.ost)	(000.14)
				and the second second second second		sd/-		(after Exceptional and/or Extra Ordinary Items)	(831.62)	(596.44)
					G.L. Mir	chandani	4	Net Loss for the period after tax (after	1.2.2.2.2.2.2	201720.16
				Chairman	& Managing	A DATE OF A		Exceptional and/or Extra Ordinary Items)	(1,284.88)	(656.81)
				1940-000000-004		00026664	5	Total Comprehensive Income/(Expense) for		in and-
_			_					the period/year after tax and Other		20100-004-0
GS	INDIA	LIMIT	TED				-	Comprehensive Income after tax)	(1,314.22)	(667.61)
	v Industries						6	Paid up equity share capital	789.89	356.92
	92PLC18999						7	Other Equity	(3,241.32)	(2,637.94)
			load, Begu	umpet, Secun	derabad.		8	Net Worth [Refer note (c) below]	368.75	589.78
00003, 1	Telangana, li	ndia.	99923634 PT #30	100 72 0/07/07/2010	22603255202		9	Paid up Debt Capital/ Outstanding Debt	2,627.48	2,857,50
	rmholdings.		o.: +91 844	77 72518		000000	10	Earnings per equity share (EPS):	1 2020020	100.5254
ULTS F	OR THE QU	ARTER A	ND HALF	YEAR ENDED	SEPTEMBER	30, 2024		(a) Basic (In Rupees)	(4.05)	(2.21)
						t in Rs. Lakhs)		(b) Diluted (In Rupees)	(4.05)	(2.21)
			Consolid	ated	- Construction		11	Net Debt Equity Ratio	8.59	5.18
Section 2	Quarter En-	ded		Half Year	r Ended	Year Ended	12	Debt Service Converage Ratio	0.17	1.55
09.2024		24 30.0	and the second	30.09.2024	30.09.2023	31.03.2024	13	Interest Service Coverage Ratio	0.19	0.37
Audited)	(Un-Audite	d) Refer	Note 4 (L	Un-Audited)	Refer Note 4	(Audited)	Not		G 87	
823.32	6,581.7	12	89	11,405.04	(A.)	17,999.80		he above is an extract of the detailed format of yea		
928.32	1,219.5	54	59	2,147.86	1 25	3,164.81	1	farch 2023 filed with the Stock Exchange under R	egulation 52 of the SE	BI (Listing and Other
			~~ I	10100000000000000000000000000000000000				isclosure Requirements) Regulations, 2015. The		
920.52	1,219.5	54	-	2,140.06	1 1 1	3,164.81		esuits are available on the website of the B		
753.12	906.1	1	1.1	1,659.28		2,263.55	1 1 1 1 1 1 1 1 1 1 1 1 1 1 1 1 1 1 1	ww.bseindia.com/stock-share-price/gluhend-india-j	나이상에서 나서 깨끗해야 한다. 아니까요 아버지 아	
753.12	906.1		85	1,659.29	97	2,243.80		or the items referred in the Regulation 52 (4) of tequirements) Regulations, 2015, the pertinent di		
								tock Exchange and can be accessed at https://www.		
								idia-pvt-ltd/8gipi21/957731/corp-announcements/		COLUMN DE LA CARACTERISTICA
407.21	3,407.2	21		3,407.21		3,407.21	1 Proj 2 190	he group has incurred losses of Rs. 1284.88 millio		rch 2022: Rs. 656.81
AND DESCRIPTION OF	10000			and the second second			IT	nillion) for the year ended 31st March 2023 and has	accumulated losses o	f Rs. 4,047.06 million
1.11	1.3	33	80	2,43	(*)	12.91	- (4	as at 31st March 2022. Rs. 2,765.31 million) as of t	hat date resulting in co	mplete erosion of net
002	0.12	- 20	69	- 10 ⁻	5	19975		worth of the group. The events and conditions m		
al Finon	icial Results	filed with	the Stock	Exchanges	under Regulat	on 33 of the		company's ability to continue as a going concern.		
ar e man 115.	-year i volatinta	CHINESE (MIRE)	- ere ausen	- Lastangos I	ana a radinga			artial repayment of debt and applicability of "Amen edemption period of ROCPS, including those occur		
	d recommen	ded by the	e Audit Con	nmitte and tak	en on record a	ind approved		as concluded that no material uncertainties e		
					Obligationsan			ww.bseindia.com/stock-share-price/gluhend-india-		
					i results and e		1.	Due to some unavoidable circumstances and reaso	The second	
		neation (1923) 1920 - The Control (1923)				001000000959	8	udited results for the year ended 31st March, 2023	on time. The details of	reason are available
					-Hyderabad].	Certificate of		t https://www.bseindia.com/stock-share-price/gli	ihend-india-pvt-ltd/ 8g	ipl21/ 957731/corp-
100 C	ROC Hyderab			10 10 00 V			1.151752	nnouncements/		na anna an bha anna anna anna
					e Swap on acc			he figures for the previous year have been regr	ouped wherever neces	ssary, to make them
#3%] M	e.t January	18, 2024 a	and hence (comparatives	for correspond	ang previous	C	omparable to current year classifications.		e.it
A David	ongo (DCP)	and the P	Same and the	otto politica de la	mbalalana ar					-Sd Madhur Aneja
A EXCIL	ange (dap) :	and the C	vompany (r	mps.//www.iif	mholdings.in).	5	Pia	ce : Delhi		Managing Director
	Our F	1.2		11. 11. 1	Factor 1	March 1		e: 29.08.2024		(DIN : 00129871)
	Quarter End	Contraction of the second s	0.0000	Half Year		Year Ended	1	GLUHEND INDIA PR	IVATE LU	
9.2024	30.06.202		CONTRACTOR OF THE OWNER OWNE	30.09.2024	30.09.2023	31.03.2024		CIN : U74994MH20	17FTC303216	
35.00	100.00		30.94	135.00	60.99	170.29		Corporate Office : 346; Patpargani Industria	al Area, Patpargani, D	elhi-110092
11.93	89.39	2 - 1 - 1 - 1 - 1 - 1 - 1 - 1 - 1 - 1 -	6.17	101.33	9.36	97.69		Regd. Office : 23, Floor-2, Plot-39/61, Arsiw Colaba, Mumbai -40000		rankh Marg,
15.61	66.16		7.22	81.76	10.40	75.74		Tel: 011-48464300, email id: info@sagemetals.	co.in, website: www.sa	agemetals.com
				0.05.00	r and on behall			Extracts of the Statement of Standalone Un	audited/Audited Finant	cial Results
			15 Mar		RM Holdings I			for the guarter and year ende (All Amo	id 31st March 2023 unts in Rs. Millions, uni	ess otherwise stated
			(Fon	meny khown a	is Sudev Indus	20201	Dort	ticulars For Th		For The For The
				N	urakaranam P	Sd/- tamakrishna	18	Quarter Ende	d Quarter Ended Yea	r Ended Year Ended
					man & Mana;			31.03.202 (Unaudite)	3 31.12.2022 31.0	(Audited) (Audited)
				- WE DOLL	NAMES OF TAXABLE PARTY OF TAXABLE PARTY.	Provide the second second	1.	1 (Unsuldite)	NUMBER OF THE OWNER OWNER OWNER O	

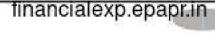
	e: Mumbai e: 29.10.2024				S Diwakar She Executive Chairm	eey .	ctober 29, 2024 Nairobi, Kenya						urakaranam Kamakrishna man & Managing Director DIN No. 00700881	1 Total income from operations	31.03.2023 (Unaudited) 1,210.29	(Unaudited)		31.03.2022 (Audited) 5,280.36
Γ				Prad	еер М	etals	Limite	d						2 Net Loss for the period (before tax, Exceptional and/or Extraordinary items)	18.91	70.66		
				CIN ce : R-205,	I: L999998 T.T.C. Ind.	H1982PLC Area, MID	026191 C, Rabale, N	Vavi Mumba						3 Net Loss for the period before tax (after Exceptional and/or Extra Ordinary items)	(263.36)	70.66		
	Email id : <u>investors@</u> Extract of :	pradeepmet Standalone										23	(Rs. in Lakhs)	4 Net Loss for the period after tax (after Exceptional and/or Extraordinary items)	(278.19)	28.98	(408.95)	(580.50)
		1		Standal	one			1		Consolid	lated			5 Total Comprehensive Income/ (Expense) for the period/year after tax and Other				
			Quarter ender		1	ar ended	Year ended		Quarter ended		1 05-27-507	ar ended	Year ended	Comprehensive Income after tax) (278.41) 789.89	28.46		
Sr		30-Sep-2024	30-Jun-2024	30-Sep-2023	30-Sep-2024	30-Sep-2023	31-Mar-2024	30-Sep-2024	30-Jun-2024	30-Sep-2023	30-Sep-2024	30-Sep-2023	31-Mar-2024	6 Paid up equity share capital 7 Other Equity	(1,396.85)	(1,126.16)	789.89 (1,396.85)	356.92 (1,693.53)
No.	PARTICULARS	Unaudited	Unaudited	Unaudited	Unaudited	Unaudited	Audited	Unaudited	Unaudited	Unaudited	Unaudited	Unaudited	Audited	8 Net Worth [Refer note (d) below	2,213.22	2,463.12		
-			1004081010999505	Directory of the			719305.0503.55		wind differe	enaunted	94.0 CSC 950 34744		De sectorer ta	9 Paid up Debt Capital/Outstandir Debt	9 2,627.48	2,627.48	2,627.48	2 857 50
1	Total Income from Operations	7,199.01	6,507.39	6,360.60	13,706.41	11,589.50	25,121.36	7,418.05	7,149.88	7,001.02	14,567.93	12,944.23	27,666.86	10 Earnings per equity share (EPS)	£	191194-1-179		. Defenden en beser be
2	Net Profit for the period / year before tax	721.46	803.99	686.35	1,525.45	1,007.45	2,441.58	826.44	910.38	710.42	1,736.82	995.15	2,825.50	(a) Basic (In Rupees)	(0.88)	0.05	(1.29)	(1.96)
3	Net Profit for the period / year after tax	536.98	583.70	526.93	1,120.67	758.60	1,813.01	647.44	698.50	558.05	1,345.94	760.42	2,228.31	(b) Diluted (In Rupees) 11 Net Debt Equity Ratio	(0.88)	0.05	(1.29)	(1.96)
4	Total Comprehensive Income for the				204		-05				~		- 2	12 Debt Service Converage Ratio	2.49			
	period / year [Comprising Profit / (Loss) for													13 Interest Service Coverage Ratio				
	the period / year (after tax) and Other	Wesserven	000356-0002	1777/Jac 045074	10 7-5-50-644-51850	51120/20cc0///	1.matroectrotegy (1 200205342	846430 (19303)	BROGRAM	10000-0044	350533330	100000448000	# EPS is not annualised for the quarter en		3. 31st Decembe	r 2022 and 31st	Conception and a set of the
	Comprehensive Income (after tax)]	536.19	543.36	512.98	1,079.55	726.62	1,760.24	643.12	654.83	498.83	1,297.95	671.88	2,119.54	Note:				
5	Paid-up equity share capital	1,727.00	1,727.00	1,727.00	1,727.00	1,727.00	1,727.00	1,727.00	1,727.00	1,727.00	1,727.00	1,727.00	1,727.00	a The above is an extract of the det	ailed format of gua	arterly/ yearly fi	nancial results	as on 31st
6	Other Equity (Reserve excluding Revaluation													a The above is an extract of the det March 2023 filed with the Stock Ex Disclosure Requirements) Regulati results are available on the we www.bseindia.com/stock-share-pr	onange under Reg ons. 2015. The fu	luiation 52 of th	e SEBI (Listin) guarterly/ yea	a and Other
	Reserve) as shown in the						14302225304						15,434,2318,144.15	results are available on the we	bsite of the Bor	nbay Stock E:	change, i.e.	at https://
	Audited Balance Sheet						10,488.97						9,663.51	ments).				and a second
7	Earnings Per Share													b For the items referred in sub-claus (Listing and Other Disclosure Requiseen made to the Bombay Stock E stock-share-price/gluhend-india-pv	es (a), (b), (d) and	(e) of the Reg	ulation 52 (4)	of the SEBI
	(Face value of Rs. 10/- each) (not annualized)	54533	00000	39.31	199653	19869	675253	0.000	201025	(2022	7.000	62233	0.02003	been made to the Bombay Stock E	(change and can l	be accessed at	peranent disck https://www.ba	seindia.com/
	(a) Basic	3.11	3.38	3.05	6.49	4.39	10.50	3.75	4.04	3.23	7.79	4.40	12.90	stock-share-price/gluhend-india-pv	-Itd/8gipl21/9577	31/corp-announ	cements/.	C POT RACE OF
	(b) Diluted	3.11	3.38	3.05	6.49	4.39	10.50	3.75	4.04	3.23	7.79	4.40	12.90	c The Company has incurred losses o million) for the year ended 31st Mar	'Rs. 408.95 million ch 2023 and bas a	(year ended 31 accumulated los	ist March 2022 ises of Rs 225	: Hs. 580.50
1		L									I		+	(as at 31st March 2022 ; Rs. 1.829.4	2 million) as of the	at date resulting	in complete el	rosion of net
	tes: The above is an extract of the detailed former	A of Chandala	an and Barry	والمتعادية والمتعادية	ualita d'Electro	adal Desertes	attend south at	a Charle Free	page and the second	n Danislation	22 of the CP		Unations and	worth of the Company. The events Company's ability to continue as a	oping concern. H	lowever, consid	iering the eve	ints such as
ile.	The above is an extract of the detailed format	The full farm	ne and Cons	olidated una	ludited Final	icial Results	s filed with th	ne Stock EXC	nanges unde	r Regulation	33 of the SE	BI (Listing Ob	ligations and	partial repayment of debt and applic	ability of "Amende	d & Restated F	remework Agre	eement"post
	Disclosure Requirements) Regulations, 2015.				solidated FIN	anciai Kesu	its are availa	ible on the W	repartes of th	IN SLOCK EXCI	nange(s) (ww	w.osemdia.con	incorporates)	redemption period of ROCPS, inclu has concluded that no material	incertainties exis	st. The details	are available	a at https://
	and the Company website (http://www.prade				olidated firs	noial recults	for the ave	rtor and helf	voor opdad 3	Oth Sontomh	or 2024 The	detailed recul	te have been	www.bseindia.com/stock-share-price	v/gluhend-india-pv	t-Itd/8gipl21/957	731/corp-anno	ouncements.
	The statutory auditors have carried out a limit reviewed by the Audit Committee and appro							itter and half	year ended a	our septemb	oi, 2024. The	uetaneu resul	ts nave been	d Due to some unavoidable circumsta unaudited/audited results for the qu	nces and reasons arter/year ended	, the Company 31st March, 20	was not able to 23 on time. Th	a details of
	reviewed by the Audit Committee and appro	weu by the D	oaru at its fi	neering neru	on zath OC	tobel, 2024.						or Pradeep Me	stale Limited	reason are available at https://www.t	seindia.com/stock	-share-price/glu	hend-india-pvt	-Itd/ 8gipt21/
											313	or Franceh Mi	Sd/-	957731/corp-announcements/ e The figures for the previous period	wear have been	rearouped whe	rever pecessa	ov, to make
PI	ace:Navi Mumbai											Dr	adeep Goyal	them comparable to current period	classifications.	reformables und	a car i reve data	1976
1000	te :29th October 2024										Chairm	an and Manag					Ma	Sd/- dhur Aneja
	CONTON COLONDI TOTA										-vitan ila		DIN:00008370	Place : Delhi			Managir	ng Director 00129871)
												5	111.0000010	Date: 29.08.2024			(DIN :	00129871)





By Order of the Board for Shetron Limited

Sd/-




कर्ज वसुली न्यायाधिकरण – १, मुंबई
(भारत सरकार, वित्त मंत्रालय)
२रा मजला, टेलिफोन भवन, कुलाबा मार्केट, कुलाबा, मुंबई - ४००००५
(५वा मजला, सिंदिया हाऊस, बॅलार्ड इस्टेट, मुंबई-४०० ००१)
ओ. ए. क्र. १५६ सन २०२४ परि - १
कॅनरा बँकअर्जद
विरुद्ध
क्रिष्णकुमार शुक्ला आणि इतर प्रतिवाल
प्रति,
प्रतिवादी क्र. १ क्रिष्णकुमार शुक्ला,
४०२, बाबा पर्ल हाईट, को-ऑपरेटिव्ह हाऊसिंग सोसायटी लि., प्लॉट १७, सेक्टर २०, नवी मुंबई, महाराष्ट्र
४१०२०९.
प्रतिवादी क्र. २ श्रीम. कुसुम क्रिष्णकुमार शुक्ला,
ए १३०४, जय गुरूदेव को-ऑपरेटिव्ह हाऊसिंग सोसायटी लि., प्लॉट २७, सेक्टर रायगड, महाराष्ट्र- ४१०२१८
समन्स
 ज्याअर्थी, वरील नमूद् ओए/१५६/२०२४ नामदार पिठासन अधिकारी/ प्रबंधकांसमोर ०३.१०.२०२
रोजी सूचीबद्ध केला होता.
२. ज्याअर्थी, नामदार न्यायाधिकरणाने कृपावंत होऊन रु. ५४,६७,३०७.४१ च्या कर्जाच्या वसुलीसार
तुमच्याविरुद्ध दाखल केलेल्या ॲक्टच्या कलम १९(४) अंतर्गत सदर अर्जावर (ओए) समन्स/सूचना जा

ज्याअर्थी साधारण स्वरुपात समन्स/सूचनेची बजावणी परिणामकारक झालेली नाही आणि ज्याअर्थ सन्माननिय न्यायाधिकरणाद्वारे पर्यायी बजावणीकरिता अर्ज संमत करण्यात आला आहे

- . ॲक्टच्या कलम १९ च्या पोट-कलम (४) नुसार, तुम्हा प्रतिवादींना खालीलप्रमाणे निर्देश देण्यात येत आहेत. विनंती केलेल्या अनुतोषांना मंजुरी का देऊ नये त्याची समन्सच्या बजावणीच्या तीस दिवसांत कारण (i)
- दाखविण्यासाठी; र्मुळ अजंडिया अनु क्रमांक ३ए अंतर्गत अर्जदारांनी विनिर्दिष्ट केलेल्या मिळकती आणि मतांव्यतिरिक्त अन्य मिळकती आणि मत्तांचे तपशील जाहीर करणे; (ii)
- मिळकतींच्या जप्तीसाठीच्या अर्जावरील सुनावणी आणि निकाल प्रलंबित असल्याने मूळ अर्जाच्य (iii)
- अन्, क्रमांक ३ए अंतर्गत जाहीर केलेल्या अशा अन्य मत्ता आणि मिळकर्तीचा आणि तारण मत्तांच व्यवहार करण्यास किंवा त्या निकाली काढण्यास तुम्हाला मज्जाव करण्यात आला आहे. तुम्ही न्यायाधिकरणाची पूर्व परवानगी घेतल्याखेरीज ज्यावर तारण हितसंबंध बनवले आहेत त्य
- (iv) ु कोणत्याही मत्तांची आणि/किंवा मूळ अर्जाच्या अनु. क्रमांक ३ए अंतर्गत जाहीर किंवा विनिर्दिष्ट केलेल्या अन्य मत्ता आणि मिळकर्तींचे त्यांच्या व्यवसायाच्या सामान्य कामकाजाव्यतिरिक्त विक्री भाडेपदा किंवा अन्य प्रकारे हस्तांतरण करणार नाहीत.
- व्यवसायाच्या नियमित कामकाजाच्या ओघांत तारण मत्ता किंवा अन्य मत्ता व मिळकती यांच्य विक्रीतून रोकड झालेल्या विक्री रकमेचा हिशोब देण्यास तुम्ही बांधील असल व अशी विक्री रक्कम अशा मत्तांवर तारण हितसंबंध धारण करणाऱ्या बँक किंवा वित्तीय संस्थेकडे ठेवलेल्या खात्यामध्ये जमा केली पाहिजे.
- तुम्हाला १०.०१.२०२५ रोजी द्पारी १२:०० वा. लेखी निवेदन सादर करून त्याची एक प्रत अर्जदारांना सादर करण्याचे व प्रबंधकांसमोर हजर राहण्याचे देखील निर्देश देण्यात येत आहेत, कसूर केल्यास, तुमच्य

गैरहजेरीत अर्जावर सनावणी होऊन निकाल दिला जाईल. ।इया हस्ते आणि ह्या न्यायाधिकरणाच्या शिक्क्याने ह्या ८ ऑ**क्टोबर. २०२४** रोजी दिले





सोन्याचा दागिन्यांचा लिलावाची सार्वजनिक सूचना

येथे सगळ्या संबंधित ऋणकोंना विशेषत: आणि सर्व सामान्य नागरिकांना, सामान्यपणे असे सूचित करण्यात येते की, आम्ही आयआयएफएल फायनान्स लिमिटेड (''आयआयएफएल'') येथे थकबाकी असलेल्या कर्जदारांच्या सोन्याच्या दागिन्यांचा लिलाव करणार आहोत, यामघ्ये वारंवार सूचना देऊन देखील कर्जाची रकम न भरलेल्या किंवा कर्ज खाते सामान्य करू न शकलेल्या ऋणकोंचा समावेश केला गेला आहे. खालील कर्ज खात्यांमध्ये तारण ठेवलेल्या सोन्याच्या दागिन्यांचा सार्वजनिक लिलाव **दिनाक ०७.११.२०२४** रोजी **सकाळी** 90.00 वाजल्यापासून जिल्हा केंद्र मुंबई-अंधेरी (पू) महाकाली लेणी रोड, गाला क्रमांक १, विनय ग्राफिक्स, लक्मी नगर, साईबाबा मंदिरा समोर, अंधेरी पूर्व एमआयडीसी, महाकाली लेणी रोड – ४०००९३, येथे होणार आहे. स्थान किंवा तारखेतील कोणताही बदल (जर असल्यास) लिलाव केंद्राकडे प्रदर्शित केला जाईल. कोणत्याही कारणास्तव येथे उल्लेखित तारखेस लिलाव होऊ शकला नाही किंवा त्या दिवशी लिलाव पूर्ण होऊ शकला नाही, तर आयआयएफएलला त्याच अटी व शतीवर कोणत्याही पुढील तारखेस उक्त लिलाव आयोजित करण्याचा किंवा पुढे नेण्याचा हक आरक्षित आहे. ग्राहकाचा मृत्यू झाला, तर त्या लिलावाशी संबंधित सर्व अटीं नामनिर्देशित व्यक्ती/कायदेशीर वारसाला लागू होतील.

गोल्ड लोन खाता क्रमांक : GL25831067, GL33270852, GL21590720, GL27151513, GL28427114, GL29038712, GL29292269, GL29852337, GL30373469, GL30868950, GL31032878, GL31060334, GL31067268, GL31080944, GL21292829, GL33194087, GL22513364, GL28966215, GL30484879, GL30465399, GL30869947, GL27377863, GL24833895, GL19884997, GL27441176, GL33181681, GL21494593, GL21596358, GL22027733, GL24437803, GL24435166, GL24897245, GL24895405, GL26853786, GL26866500, GL26914776, GL26960921, GL26964661, GL30572764, GL27125117, GL33226841, GL27017870, GL27023839, GL27183672, GL27184028, GL27218451, GL27211775, GL29369987, GL27248004, GL27242295, GL27242655, GL27244139, GL27446185, GL27515673, GL27516877, GL28340969, GL28691117, GL28778192, GL28891777, GL28898314, GL29030769, GL29048680, GL29114261, GL29123985, GL29320524, GL29461935, GL29472892, GL29743524, GL29725045, GL30781442, GL30818238, GL31012488, GL30999998, GL31091901, GL32792690, GL23572782, GL28963704, GL28975416, GL28999381, GL28769541, GL28787199, GL31061918, GL27267282, GL28827334, GL30864939, GL31432321, GL31428753, GL28043254, GL25309659, GL27109813, GL33955808, GL27107099

लिलाव हा ''जिथे आहे तसे'', ''जसे आहे तसे'' आणि ''जेवढे आहे तेवढे'' या तत्वावर केला जाईल आणि आयआयएफएल द्वारे कोणत्याही प्रकारे सोन्याच्या दागिन्यांची गुणवत्ता, शुद्धता, कॅरेट, वजन किंवा मूल्यांकनाचे प्रतिनिधीत्वं केले जाणार नाही. आयआयएफएल स्वत:हुन, लिलाव पुढे ढकलू किंवा रद्द करू शकेल, लिलावाच्या यादी मधून एखाद्या खात्याचे नाव वगळण्याचा अधिकार देखील आयआयएफएल कडेच असेल आणि हे करताना त्याकरिताची पुर्व सूचना, करण्यामागंची कारणे, एखाद्या बोलीचा स्वीकार किंवा रहीकरण केल्याची कारणे देण्याची कोणतीही आवश्यकता नसेल. थकबाकी असलेल्या ऋणकोंची यादी, त्यांनी जमा केलेले दागिने आणि इतर तपशील हा संबंधित शाखांमध्ये दिलेला असेल. अयशस्वी कर्जदारांकडे हा पर्याय आहे की त्यांनी अध्ययावत व्याज आणि सर्व लागू शुल्कांसह संपूर्ण थकबाकीची परतफेड करावी जेणेकरून ही नोटीस प्रकाशित झाल्यानंतरही त्यांचे कर्ज खाते बंद करण्याचा किंवा नियमित करण्याचा पर्याय असतो परंतु कोणत्याही परिस्थितीत लिलावाच्या तारखेपर्यंतच हे शक्य आहे, यात ते अयशस्वी झाल्यास सोन्याचे दागिने विकले जातील आणि थकबाकी (असल्यास) व्याज आणि खर्चासह वसूल केली जाईल. ही सूचना छापून आल्यानंत जर एखाद्या ऋणकोने आपल्या कर्जाचा व्यवहार पूर्ण केला किंवा आपली थकबाकी भरून कर्ज खाते बंद केले, तर त्याला या सूचनेच्या छपाईचा संपूर्ण खर्च मात्र उचलावा लागेल. ऋणकोंना आपल्या बँक खात्यांचा तपशील नंती केली जाते आहे जेणेकरून लिलाव प्रक्रियेमधन निघालेला परताव शाखेकडे जमा/अद्ययावत कर असल्यास तो जमा करता येऊ शकेल

तपशीलवार माहिती. अटी आणि नियम जाणून घेण्याकरिता कपया आयआयएफएल फायनान्स लिमिटेडच्य नजिकच्या शाखेशी संपर्क साधा.



CENTRUM CAPITAL LIMITED

C-NTRUM

Place : Mumbai

Place : Mumbai

Date : October 30, 2024

CIN: L65990MH1977PLC019986 ed and Corporate Office: Level 9, Centrum House, C.S.T. Road, Vidyanagari Marg, Kalina, Santacruz (East), Mumbai – 400 098 Phone: 022 4215 9000; Email: secretarial@centrum.co.in; Website .centrum.co.ir EXTRACT OF UNAUDITED STANDALONE/CONSOLIDATED FINANCIAL RESULTS FOR THE QUARTER AND HALF YEAR ENDED

			SEPTEMBI	ER 30, 2024				(R	s. in Lakhs)	
SI.	Particulars		Stand	alone		Consolidated				
No.		Quarter ended	Half Year Ended	Quarter Ended	Year Ended	Quarter ended	Half Year Ended	Quarter Ended	Year Ended	
		30-09-2024	30-09-2024	30-09-2023	31-03-2024	30-09-2024	30-09-2024	30-09-2023	31-03-2024	
		Un-Audited	Un-Audited	Un-Audited	Audited	Un-Audited	Un-Audited	Un-Audited	Audited	
1	Total income from Operations (net)	2,729.54	4,543.28	2,502.86	9,686.84	86,770.84	1,59,270.66	53,745.93	2,23,866.43	
2	Net Profit / (Loss) for the period (before Tax, Exceptional items).	(1,503.34)	(3,038.88)	(909.90)	(5,143.06)	1,510.81	(11,018.08)	(2,038.24)	(10,895.45)	
3	Net Profit / (Loss) for the period before Tax (after Exceptional items).	(1,503.34)	(3,038.88)	(909.90)	(6,098.59)	1,510.81	(11,018.08)	(2,038.24)	(10,670.29)	
4	Net Profit / (Loss) for the period after Tax (after Exceptional items).	(1,727.24)	(3,110.31)	(817.67)	(5,133.59)	764.04	(11,423.14)	(2,823.05)	(7,118.83)	
5	Total Comprehensive Income for the period (Comprising Profit / (Loss) for the period (after tax) and other comprehensive income (after tax)	(1,727.63)	(3,109.46)	(816.43)	(5,135.14)	776.96	(11,405.21)	(3,206.38)	(7,259.46)	
6	Equity Share Capital	4,160.33	4,160.33	4,160.33	4,160.33	4,160.33	4,160.33	4,160.33	4,160.33	
7	Reserves (excluding Revaluation Reserve) as shown in the Balance Sheet of the previous year.				35,186 <i>.</i> 27				39,902.16	
8	Earning Per Share (of Rs.1 /- each) for continuing and discontinued operations) -									
	1. Basic :	(0.42)	(0.75)	(0.20)	(1.23)	(0.57)	(2.76)	(0.56)	(2.39)	
	2. Diluted :	(0.42)	(0.75)	(0.20)	(1.23)	(0.57)	(2.76)	(0.56)	(2.39)	

ote:
) The above is an extract of the detailed format of Quarterly Financial Results filed with the Stock Exchanges under Regulation 33 of the SEBI (Listing Dibigations and Disclosure Requirements) Regulations, 2015. The Full format of the Quarterly Financial Results is available on the website of the company at www.centrum.co.in, besides the website of BSE Limited (www.bseindia.com) and National Stock Exchange of India Limited (www.nseindia.com).

The above results were ed and recom ended by the Audit Committee in its Meeting held on October 30, 2024 and approved by the Board of ti Directors at its Meeting held on October 30, 2024. Jaspal Bindr

> Sd/ Executive Chairma

Centrum Capital Limited

Sd/

OLYMPIA INDUSTRIES LIMITED

CIN: L52100MH1987PLC045248 Regd Office: C-205, Synthofine Industrial Estate, Behind Virwani Industrial Estate, Goregaon (East), Mumbai - 400063 Tel: +91 22 42026868; Email: info@eolympia.com | Web: www.eolympia.com

EXTRACT OF UNAUDITED FINANCIAL RESULTS FOR THE QUARTER

AND HALF YEAR ENDED 30TH SEPTEMBER, 2024 (Rs. In Lakhs except EPS)												
		Qı	arter End	ed	Half Yea	r Ended	Year Ended					
Sr. No.	Particulars	30.09.2024	30-06-2024			30.09.2023						
		(Unaudited)	(Unaudited)	(Unaudited)	(Unaudited)	(Unaudited)	(Audited)					
1	Total Income from Operations	8,232.33	7,497.69	4,111.61	15,730.02	7,810.42	18,905.03					
2	Net Profit/(Loss) for the period (before Tax,											
	Exceptional and/or Extraordinary items)	47.61	42.23	27.65	89.84	53.59	131.37					
3	Net Profit/(Loss) for the period before Tax,											
	(after Exceptional and/or Extraordinary items)	47.61	42.23	27.65	89.84	53.59	131.37					
4	Net Profit/(Loss) for the period after Tax,											
	(after Exceptional and/or Extraordinary items)	32.61	29.23	16.11	61.84	34.55	78.77					
5	Total Comprehensive Income for the period											
	[Comprising Profit/(Loss) for the period (after											
	tax) and Other Comprehensive Income]	42.17	38.68	25.64	80.85	53.51	112.20					
6	Equity Share Capital (Face value ₹ 10/- each)	602.36	602.36	602.36	602.36	602.36	602.36					
7	Reserves (excluding Revaluation Reserve) as											
	shown in the Audited Balance Sheet of the											
	previous year						3,544.25					
8	Earnings per share (EPS)											
	(Face value : ₹ 10/- per share)											
	(1) Basic(Rs.)	0.54	0.49	0.27	1.03	0.57	1.31					
	(2) Diluted (Rs.)	0.54	0.49	0.27	1.03	0.57	1.31					

The above is an extract of the detailed format of Unaudited Financial Results for the Quarter and Half Year ended 30th September 2024 filed with the Stock Exchanges under Regulations 33 of SEBI (Listing Obligations and Disclosure Requirements) Regulations 2015. The full format of the Unaudited Financial Results for the Quarter and Half Year ended 30th September, 2024 is available or the Stock Exchange website (www.bseindia.com) and also on the Company's website (www.eolympia.com)

The above Unaudited Financial Results of the Company have been reviewed by the Audit Committee and subsequently approve by the Board of Directors at their meeting held on Wednesday, October 30, 2024. For and on behalf of Board

For Olympia Industries Ltd Navin Pansar Chairman & Managing Director DIN: 00085711

२६८.६२

७२.४६

९३.१५

Date : 30.10.2024

C	अगहिताहाह के स्विम्धित के स्वम्धित के स्वम्य के स्वम्धित के स्वम्धित के स्वम्धित के स्वम्धित के स्वम्धित के स्वम्धित के स्वम्य के स्वम्य के स्वम्धित के स्वम्धित के स्वम्य के स्वम्धित के स्वम्य के										
ξo	सप्टेंबर, २०२४ रोजीस मत्ता आणि	दायित्वांचे विवरण			(रु. कोटीत)						
अ.		तपशील	संपलेली तिमाही	संपलेली तिमाही	संपलेले वर्ष						
क्र.			30.08.2028	30.08.2023	३९.०३.२०२४						
			अलेखापरिक्षित	अलेखापरिक्षित	लेखापरिक्षित						
8	प्रवर्तनातून एकूण उत्पन्न		48.60	३१.७०	શ્રદ્દ.५७						
२	कालावधीसाठी निव्वळ नफा/(तोटा) (कर,	अपवादात्मक आणि/किंवा अनन्यसाधारण बाबींपूर्वी #)	१४.७०	૭.૬१	રૂપ.હશ્						
ş	कालावधीसाठी करपूर्व निव्वळ नफा/(तोटा)	(अपवादात्मक आणि/किंवा अनन्यसाधारण बाबींनंतर #)	१४.७०	૭.૬१	રૂપ.હશ્						
۷	कालावधीसाठी करोत्तर निव्वळ नफा/(तोटा)	(अपवादात्मक आणि/किंवा अनन्यसाधारण बाबींनंतर #)	१०.८६	५.३३	ર૬.७૨						
ų	कालावधीसाठी एकूण सर्वसमावेशक उत्पन्न (सर्वसमावेशक उत्पन्न (करोत्तर) धरून)	कालावधीसाठी नफा/(तोटा) (करोत्तर) आणि इतर	२.४३	૧.૪૭	5.02						
દ્	भरणा झालेले समभाग भांडवल		१२४.४७	९५.२८	९५.२८						



मुंबई मुख्य शाखा:- ७०-८०, महात्मा गांधी रोड, फोर्ट, मुंबई- ४०० ००१ बैंक ऑफ इंडिया BOI 🕅

Relationship beyond banking

ONIDA

दू. क्र. – ०२२–२२६२४२७२ ईमेल: MumbaiMain.Mumbai.South@bankofindia.co.in तारण सोने दागिने/वस्तूंच्या जाहीर लिलावाकरिता सूचना

खालील सोने कर्जदार, त्यांचे कायदेशीर वारस, सोने दागिणे/अलंकार/नाण्याच्या व्यवसायामध्ये असलेल्या व्यक्ती आणि सर्व सामान्य जनतेच्या याद्वारे लक्षा आणुन देण्यात येते की, बँकेने वारंवार स्मरणपत्रे/सूचना पाठवूनही खालील कर्जदारांनी त्यांची थकबाकी चुकती केलेली नाही.

सूचना याद्वारे प्रकाशित करण्यात येते की, जर त्यांनी १६.११.२०२४ पर्यंत त्यांच्या संबंधित सोने कर्ज खात्यामधील त्यांनी थकबाकी (तारखेपर्यंत व्याज आणि सर्व परिव्यय, प्रभार/खर्चासह) जमा करण्यास कसूर केल्यास त्यांचे सोने दागिने/अलंकार हे १८.११.२०२४ **रोजीस द. १ वा. पासून** शाखा परिसरांत जाहीर लिलावासाठी ठेवण्यात येतील. त्यासाठी बँक संबंधित कर्जदारांना होणारी असविधा किंवा नकसानीसाठी जबाबदार राहणार नाही आणि या संदर्भात कोणत्याई कर्जदारांचे आरोप, सादरीकरण विचारात घेणार नाही.

बोली मध्ये सहभागी होण्यासाठी इच्छूक असलेल्या व्यक्तींनी इसारा अनामत रकमेकरिता नियोजिता वेळ/तारखेपूर्वी शाखा व्यवस्थापकांकडे रु. २५,०००/-(रुपये पंचवीस हजार मात्र) जमा करणे आवश्यक आहे. अंतिम बोलीमध्ये भाग घेणाऱ्या व्यक्तीकडे ४८ तासांत बँकेकडे संपूर्ण रक्कम जमा करणे शक्य झाले गहिजे, कसूर केल्यास त्यांची बँकेकडील इसारा अनामत रक्षम जप्त करण्यात येईल. बोली मुल्य कमी किंवा अपूरे आढळल्यास बँकेने कोणतेही कारण न देत लिलाव रद्द करण्याचा हक्क राखुन ठेवला आहे. पुढे, गरज भासल्यास बँकेने वरील नियोजित लिलावाची तारीख, वेळ किंवा ठिकाण बदलणे किंवा कोणतेही कारण न देता तो रद्द करण्याचा हक्क राखन ठेवला आहे

खाते क्र.	- कर्जदारांचे नाव	पत्ता	सोन्याचे ढं	ोबळ वजन	राखीव किंमत	शाखा आणि	
						लिलावाचे	
						ठिकाण	
०००१७३११०००००९०	श्रीम. पूजा	श्रीम. पूजा आर भन्साली,	निव्वळ	ढोबळ	रू.	बँक ऑफ इंडिया,	
	आर भन्साली	२६७, पंचशील बिल्डिंग,	वजन	वजन	६,९६,९०७/-	मुंबई मुख्य शाखा,	
		खोली क्र. ६, बाबासाहेब	१०५ ग्रॅम्स	१९६.३८०	+जीएसटी	७०-८०, महात्मा	
		जयकर मार्ग, पेट्रोल पंप जवळ,		ग्रॅम्स		गांधी	
		मुंबई, महाराष्ट्र- ४०० ००२.					
दिनांक: ३०-१०-२०२४ अविनाश पेठकर							
ठिकाण: मुंबई (प्राधिकृत अधिकारी)							

एमआयआरसी इलेक्ट्रॉनिक्स लिमिटेड

नोंदणीकृत कार्यालय : ओनिडा हाऊस, जी – १, एम.आय.डी.सी., महाकाली गुंफा मार्ग, अंभेरी (पू.), मुंबई – ४०० ०९३. सीआयएन क्र. : L32300MH1981PLC023637, वेबसाइट : www.onida.com

OWNER'S PRIDE

दि. ३०.०९.२०२४ रोजी संपलेली तिमाही व सहामाहीकरिताच्या अलेखापरीक्षित वित्तीय निष्कर्षांचा साराश

(रक्कम रु. लाखात)							
	तिमाहीअखेर		सहामाहीअखेर		वर्षअखेर		
तपशील	30.09.7078	३०.०६.२०२४	30.09.2023	30.09.2028	30.09.2023	39.03.7078	
	अलेखापरीक्षित	अलेखापरीक्षित	अलेखापरीक्षित	अलेखापरीक्षित	अलेखापरीक्षित	लेखापरीक्षित	
परिचालनातून एकूण उत्पन्न	१५,२६१	२३,०८५	१९,६०४	३८,३४६	३८,२००	९७,४५३	
करपूर्व कालावधीकरिता निष्वळ नफा/(तोटा)	ર રૂધ	२६७	(६४३)	४०२	(१,२६५)	६,२२१)	
करपूर्व कालावधीकरिता निव्वळ नफा/(तोटा) (अपवादात्मक व/वा अतिविशेष बाबीपश्चात)	રવ્ય	88	(883)	१७९	(१,२६५)	(६,२२१)	
करपश्चात कालावधीकरिता निव्वळ नफा/(तोटा)	શ્ રપ	88	(\$83)	१७९	(१,२६५)	(६,२२१)	
कालावधीकरिता एकूण सर्वसमावेशक उत्पन्न (कालावधीकरिता (करपश्चात) नफा/ (तोटा) च अन्य सर्वसमावेशक उत्पन्न (करपश्चात) यांचा समावेश	530	36	(883)	१६९	(१,२६२)	(६,२४०)	
प्रदानित समभाग भांडवल (दर्शनी मूल्य प्रत्येकी रु. १/-)	२,३११	२,३११	२,३११	२,३११	२,३११	२,३११	
राखीव (पुनर्मूल्यांकन राखीव वगळता)						१०,५३३	
उत्पन्न प्रतिशेअर (रु.) (प्रत्येकी रु. १/-) (अखंडित व खंडित परिचालनाकरिता)							
मूलभूत	०,०६	0.02	(59.0)	30.0	(૦,૫૫)	(२.६९)	
सौम्यीकृत	०.०६	०.०२	(55.0)	0.02	(०,५५)	(२.६९)	
टीपा : १. वरील बिवरण हे सेत्री (सुधिबद्धता अनिवार्यता व विमोचन आवश्यकता) विनियमन, २०१५ च्या विनियमन ३३ अंतर्गत स्टॉक एससपेंग्रेसकडे दाखल करण्यात आलेल्या वित्तीय निक्कर्यांच्या बिस्तृत प्रारूपाचा सारंग ठाहे, वित्तीय निक्कर्यांचे संपूर्ण प्रारूप बीएसई व एनएसईच्या बेक्साइट्स अनुक्रमे www.bssindia.com व www.nseindia.com वर तसेच कंपनीची वेक्साइट www.onida. com वरही उपलब्ध आहे. २. वरील वित्तीप निक्कर्यांचे तेखापरीक्षण समितीद्वारे पुस्तावलोकन करण्यात आलेले असून संचालक मंडळाद्वारे त्यांची दि. ३०.१०.२०२४ रोजी आयोजित समेमध्ये पटर्नोदणी करण्यात आले आहे. एमआवआसी इत्कट्रॉनिक्स लिमिरेड करिता सही/- यी. एल. मिग्वेडांगी विकाण : मंबर्ड							
ाठ्यताल - गुजरु दिनांक : ३०.१०.२०२४ 						वापकाव संवालव रन : ०००२६६६	

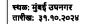
एअरोफ्लेक्स इंडस्ट्रीज लिमिटेड

सीआयएन : यु२४१२र्यमएच१९९३पीएलसी०७४५७६ नों. कार्यालय : प्लॉट क्र. ४२, ४२/१३, ४२/१४ व ४२/१८, तळोवा एमआसडीसी जवळ, गाव चाल, आयजीपीएल माने, पनवेल, नवी मुंबई - ४१०२०८. ईरील : corporate@aeroflexindia.com, वेबसाईट : www.aeroflexindia.com, दृ : ०२२-६१४६७१००

नवी मुंबई - ४१०२०८. ईमेला : अ

३० सप्टेंबर, २०२४ रोजी संपलेल्या तिमाही आणि सहा महिन्यांसाठी अलेखापरिक्षित अलिप्त आणि एकत्रित वित्तीय निष्कर्षांचा उतारा

							(रु. लाखांत)
अ.	तपशील	अलिप्त			एकत्रित		
яћ.		संपलेली	संपलेली	संपलेले	संपलेली	संपलेली	संपलेले
		तिमाही	तिमाही	आई वर्ष	तिमाही	तिमाही	अर्ध वर्ष
		30.09.2028	३०,०९,२०२३	३०.०९.२०२४	३०.०९.२०२४	३०,०९,२०२३	३०.०९.२०२३
		अलेखापरिक्षित	अलेखापरिक्षित	अलेखापरिक्षित	अलेखापरिक्षित	अलेखापरिक्षित	अलेखापरिक्षित
१	प्रवर्तनातून एकूण उत्पन्न	९४३०.३८	<i>४</i> ۶. १४४১	१८३३८.५७	९५८०.२९	८४४३.३४	१८६५८.०८
२	कालावधीसाठी निव्वळ नफा (कर, अपवादात्मक आणि/किंवा अनन्यसाधारण बाबींपूर्वी)	१८५९.८६	१५४१.७३	३५२६.१६	१८६६.६७	१५४१.८७	३५३५.८१
ş	कालावधीसाठी करपूर्व निव्वळ नफा (अपवादात्मक आणि/किंवा अनन्यसाधारण बाबीनंतर)	१८५९.८६	१५२५.६३	३५२६.१६	१८६६.६७	१५२५.७७	३५३५.८१
۷	कालावधीसाठी करोत्तर निव्वळ नफा (अपवादात्मक आणि/किंवा अनन्यसाधारण बाबीनंतर)	१३५९.०४	११५६.३६	२५९७.०१	१३६५.८४	११५७.७१	२६०६.६५
۹	कालावधीसाठी एकूण सर्वसमावेशक उत्पन्न (कालावधीसाठी नफा (करोत्तर) आणि इतर सर्वसमावेशक उत्पन्न (करोत्तर) धरून)	१३५९.०४	११५६.३६	२५९७.०१	१३६६.५४	११५७.५२	२६०७.३७
Ę	समभाग भांडवल	२५८६.४१	२५८६.४१	२५८६.४१	२५८६.४१	२५८६.४१	२५८६.४१
U	मागील वर्षाच्या लेखापरिक्षित ताळेबंदात दाखवल्याप्रमाणे राखीव (पुनर्मूल्यांकित						
	राखीव वगळून)	0	0	٥	0	0	0
L	प्रती समभाग प्राप्ती (प्रत्येकी रु. २/ - चे) (अखंडित आणि खंडित						
	कामकाजासाठी)	શ.૦૫	0.98	२.०१	१,०६	٥.९४	२.०२
	मूलभुत - सौम्विकृत -	રે.૦૫	0.98	२.०१	१.०६	0.98	२.०२
ৱন্য: নৰা (দিন্দো গৰ সংগ জিলাৰাগদৈয়ে) বন্দুবৈদন, ২০१५ আ বৈদুবৈদন ২২ সঁকাৰ ৰাদ্ধে বিদিটেৰ সাগি দেনেদ্ৰে কৰা বজাৰ মাহ কৰিবলৈ ২০৭২ খৰা নাদ্বনি নাগি মন্তা দহিবলৈয়ে কৰোৰাধিয়েৰ নিজকাৰৰা বৰিমেলাৰ তলনে ছিলাৰা কৰাৰে মাহিৰি সাই, ২০ মাইৰে, ২০২২ ঘৰ্ষা নাদৰৈৰা বিদায়ী সাগি মন্তা মহি কৰাৰাৰী বৰমাইৰ দেলৰাৰ অধীন মাহিৰ সৈয়ে বিৰুদ্ধে বিৰুদ্ধে বিৰুদ্ধে বিৰুদ্ধে কৰা বিদায়ী সাগি মন্ত মহিলাবাঠী সাগে মহা মহিলাৰা বিৰুদ্ধে বিৰুদ্ধে কৰাৰাৰী বৰমাইৰ দেলৰাৰ বৰ্ষমেৰে বিৰুদ্ধোৰ বিজ্ঞাৰি মন্তুৰ বিৰুদ্ধে বৰ্ণ বিৰুদ্ধে বিৰুদ্ধেৰ বৰুদ্ধে বিৰুদ্ধে বৰ্ণ বিৰুদ্ধে বিৰুদ্ধাৰ বিৰুদ্ধে বিৰু বিৰুদ্ধে বিদ্ধান্ধৰ বিৰুদ্ধে বিৰুদ্ধেৰে বিৰুদ্ধে বিৰুদ্ধে বিৰুদ্ধেৰে বিৰুদ্ধে বিৰুদ্ধে ব							




अधिकृत स्वाक्षरीकर्ता 回於亞 आयआयएफएल फायनान्स लिमिटेड

स्वाक्षरीकर्ता/-

	कर्ज वसुली न्यायाधिकरण- १ मुंबई					
(भारत सरकार, वित्त मंत्रालय)						
२र	। मजला, टेलिफोन भवन, कुलाबा मार्केट, कुलाबा, मुंबई –					
	(५वा मजला, सिंदिया हाऊस, बॅलार्ड इस्टेट, मुंबई - ४००	००१)				
	ओ.ए. क्र. ३४९ सन २०२४					
	* ~ ~ ~ ~ ~ ~ ~ ~ ~ ~ ~ ~ ~ ~ ~ ~ ~ ~ ~	परि – १२				
	आय बँक लिमिटेड	अर्जदार				
	वेरुद्ध	<u> </u>				
	रालाल गुर्जर आणि इतर	प्रतिवादी				
प्रति,						
प्रतिवादी	विक्रम हिरालाल गुर्जर					
क्र. १	फ्लॅट क्र. २०३, ई विंग, एव्हरशाईन होम्स, चिखल डोंगरी रोड, विरार	पश्चिम ४०१३०३				
	तसेच येथे					
वैशाली ज्वेलर्स						
	दुकान क्र. १२/१३, व्हिवा किंग्जस्टन क्राऊन, अगरवाल ला	ईफस्टाईल, बचराज				
	लॅण्डमार्कच्या समोर, विरार पश्चिम, ४०१३०३					
	तसेच येथे					
	फ्लॅट क्र. ६०६, ६ वा मजला, बिल्डिंग क्र. ११, अगरवाल लाईफस	टाईल, ॲव्हेन्यू बी१,				
	ग्लोबल सिटी, विरार पश्चिम ४०१३०३					
प्रतिवादी	कैलाशी हिरालाल गुर्जर					
क्र.२	फ्लॅट क्र. २०३, ई विंग, एव्हरशाईन होम्स, चिखल डोंगरी रोड, विरार	पश्चिम ४०१३०३				
	तसेच येथे					
	फ्लॅट क्र. ६०६, ६ वा मजला, बिल्डिंग क्र. ११, अगरवाल लाईफस	टाईल, ॲव्हेन्यू बी१,				
	ग्लोबल सिटी, विरार पश्चिम ४०१३०३					
प्रतिवादी	हिरालाल भंवरलाल गुर्जर					
इ. ३	फ्लॅट क्र. २०३, ई विंग, एव्हरशाईन होम्स, चिखल डोंगरी रोड, विरार	पश्चिम ४०१३०३				
	तसेच येथे					
	फ्लॅट क्र. ६०६, ६ वा मजला, बिल्डिंग क्र. ११, अगरवाल लाईफस	टाईल, ॲव्हेन्यू बी१,				
	ग्लोबल सिटी, विरार पश्चिम ४०१३०३					
	समन्स					
9 	ा वरील नमूद ओए/३४९/२०२४ नामदार पीठासन अधि	प्रसारी / मर्बश्वास रंगागोर				
	।, वराल नमूद आए/३४९/२०२४ नामदार पाठासन आध /२०२४ ग्रेजी ग्रजीवाट केल्प टोवा	ग्लगरा/अभवका लमा र				

- १७/०९/२०२४ रोजी सूचीबद्ध केला होता. ज्याअर्थी, नामदार न्यायाधिकरणाने कृपावंत होऊन रु. ५३,६८,१०६.४०/– च्या कर्जाच्या वसुलीसाठी तमच्याविरुद्ध दाखल केलेल्या ॲक्टच्या कलम १९(४) अंतर्गत सदर अर्जावर (ओए) समन्स/सूचन जारी केली
- . ज्याअर्थी साधारण स्वरुपात समन्स/सूचनेची बजावणी परिणामकारक झालेली नाही आणि ज्याअर्थी सन्माननिय न्यायाधिकरणाद्वारे पर्यायी बजावणीकरिता अर्ज संमत करण्यात आला आहे.
- ॲक्टच्या कलम १९ च्या पोट-कलम (४) नुसार, तुम्हा प्रतिवादींना खालीलप्रमाणे निर्देश देण्यात येत आहेत
- (i) विनंती केलेल्या अनुतोषांना मंजुरी का देऊ नये त्याची समन्सच्या बजावणीच्या तीस दिवसांत कारणे दाखविण्यासाठी :
- (ii) मूळ अर्जाच्या अनु क्रमांक ३ए अंतर्गत अर्जदारांनी विनिर्दिष्ट केलेल्या मिळकती आपि मत्तांव्यतिरिक्त अन्य मिळकती आणि मत्तांचे तपशील जाहीर करणे;
- (iii) मिळकतींच्या जप्तीसाठीच्या अर्जावरील सुनावणी आणि निकाल प्रलंबित असल्याने मूळ अर्जाच्य अनु. क्रमांक ३ए अंतर्गत जाहीर केलेल्या अशा अन्य मत्ता आणि मिळकतींचा आणि तारण मत्तांच व्यवहार करण्यास किंवा त्या निकाली काढण्यास तुम्हाला मज्जाव करण्यात आला आहे.
- (iv) तुम्ही न्यायाधिकरणाची पूर्व परवानगी घेतल्याखेरीज ज्यावर तारण हितसंबंध बनवले आहेत त कोणत्याही मत्तांची आणि/किंवा मूळ अर्जाच्या अनु. क्रमांक ३ए अंतर्गत जाहीर किंवा विनिर्दिष्ट केलेल्या अन्य मत्ता आणि मिळकतींचे त्यांच्या व्यवसायाच्या सामान्य कामकाजाव्यतिरिक्त विक्री भाडेपट्टा किंवा अन्य प्रकारे हस्तांतरण करणार नाहीत.
- व्यवसायाच्या नियमित कामकाजाच्या ओघांत तारण मत्ता किंवा अन्य मता व मिळकती यांच्य (V) विक्रीतून रोकड झालेल्या विक्री रकमेचा हिशोब देण्यास तुम्ही बांधील असाल व अशी विक्री रक्कम अशा मत्तांवर तारण हितसंबंध धारण करणाऱ्या बँक किंवा वित्तीय संस्थेकडे ठेवलेल्या खात्यामध्ये जमा केली पाहिजे.
- तुम्हाला ०९/१२/२०२४ रोजी दुपारी १२:०० वा. लेखी निवेदन सादर करून त्याची एक प्रत केल्यास, तमच्या गैरहजेरीत अर्जावर सनावणी होऊन निकाल दिला जाईल. ाझ्या हस्ते आणि ह्या न्यायाधिकरणाच्या शिक्क्याने ह्या २७ सप्टेंबर, २०२४ रोजी दिले



6	सिक्युरिटीज प्रिमियम अकाऊंट	१८२.९३	२२.२२	२८.८४
९	नेट वर्थ	३९३.०९	१६७.६०	२२३.३१
१०	भरणा झालेले कर्ज भांडवल/थकीत कर्ज	0	0	0
११	थकीत विमोचनयोग्य प्रेफरन्स शेअर्स	0	0	0
१२	डेन्ट इक्विटी रेशो	2.84	२.८२	२.६९
१३	प्रती समभाग प्राप्ती (प्रत्येकी रु. १०/- चे) (अखंडित आणि खंडित कामकाजासाठी) (अवार्षिक)			
	१. मूलभुत	३.४९	२.२४	2.90
	२. सौम्चिकृत	३.४२	२.१८	२.६३
१४	भांडवल विमोचन राखीव	गैर लागू	गैर लागू	गैर लागू
શ્વ	डिबेंचर विमोचन राखीव	गैर लागू	गैर लागू	गैर लागू
१६	डेब्ट सर्व्हिस कव्हरेज रेशो	गैर लागू	गैर लागू	गैर लागू
१७	इंटरेस्ट सर्व्हिस कव्हरेज रेशो	१.८२	१.६१	१.६६

- प्रयोज्य असेल त्याप्रमाणे इंड एएस रूल्स/एएस रूल्स नुसार अपवादात्मक आणि/किंवा अनन्यसाधारण बाबी नफा आणि तोटा विवरण पत्रात समायोजित केल्या आहेत

टीपा

ठिकाण : मुंबई

दिनांक : २९ ऑक्टोबर, २०२४

७ राखीव (पुनर्मूल्यांकित राखीव वगळून)

- ''ए) 🛛 वरील माहिती म्हणजे लिस्टींग रेग्युलेशनसच्या रेग्युलेशन ५२ अंतर्गत स्टॉक एक्सचेंज कडे सादर केलेल्या ३० सप्टेंबर, २०२४ रोजी संपलेल्या तिमाही साठी तिमाही वित्तीय निष्कर्षांच्या तपशिलवार विवरणाचा एक उतारा आहे. तिमाही वित्तीय निष्कर्षांचे संपूर्ण विवरण बॉम्बे स्टॉक एक्सचेंज ची वेबसाईट www.bseindia.com वर उपलब्ध आहेत आणि कंपनीची (https://www.infinityfincorp.com) वर पाहता येतील. ''
- 'बी) लिस्टींग रेग्यूलेशन्स च्या रेग्यूलेशन ५२(४) मध्ये उल्लेख केलेल्या अन्य वर्गीय बार्बीसाठी, आवश्यक ती माहिती बॉम्बे स्टॉक एक्सचेंज www.bseindia.com मध्ये दिलेली आहे आणि तो कंपनीची वेबसाईट (https://www.infinityfincorp.com) वर पाहता येईल. ''
- वित्तीय निष्कर्ष बनवतांना वापरलेली लेखा धोरणे अन्य प्रकारे कळवले नसल्यास मागील कालावधी/वर्षांमध्ये अनुसरलेल्या धोरणांप्रमाणेच आहेत. सी)
- ত্রী) चालू कालावधीच्या सादरीकरणाशी सुसंगत होण्यासाठी आवश्यकतेनुसार मागील वर्ष/कालावधीच्या आकडेवारी पुनर्गठीत/पुनर्वर्गीकृत केल्या आहेत.
 - सही/

श्रीकांत रावलकर एमडी/सीईओ

Hybrid FINANCIAL SERVICES LIMITED

Regd. Office: 104, 1st Floor, Sterling Centre, Opp. Divine Child High School, Andheri – Kurla Road, Andheri (East), Mumbai – 400 093

Extract of the Statement of	f Unaudited Financial Results for the Quarter and Half Year	r Ended 30th September 2024

			Standalone		Consolidated			
Sr. No.	Particulars	Quarter Ended 30/09/2024 (Unaudited)	Quarter Ended 30/09/2023 (Unaudited)	Haif Year Ended 30/09/2024 (Unaudited)	Quarter Ended 30/09/2024 (Unaudited)	Quarter Ended 30/09/2023 (Unaudited)	Half Year Ended 30/09/2024 (Unaudited)	
1)	Total income from Operations and Others	63.36	34.41	161.78	180.23	113.15	389.96	
2)	Net Profit for the Period before Tax **	36.04	8.03	101.90	112.85	51.96	247.21	
3)	Net Profit for the Period after Tax **	36.04	8.03	101.90	110.72	51.96	245.08	
4)	Other Comprehensive Income (OCI) Remeasurement of Gains on Non Current Investments	0.18	0.60	0.46	359.88	267.94	972.25	
5)	Total Comprehensive Income for the period [comprising Profit for the period (after tax) and other comprehensive Income (after tax)]	36.22	8.63	102.36	470.60	319.90	1,217.33	
6)	Paid up Equity Share Capital of Rs. 5 each	1,471.81	1,471.81	1,471.81	1,471.81	1,471.81	1,471.81	
7)	Reserves excluding Revaluation Reserves as per the Audited Balance Sheet	(1,035.93)	(1,126.34)	(1,035.93)	1,529.64	809.98	1,529.64	
8)	Earnings per share: (a) Basic (b) Diluted	0.12 (not	0.03 (not annualised) 0.03 (not annualised)	0.35 (not annualised) 0.35 (not annualised)	0.38 (not annualised) 0.38 (not annualised)	(not annualised) 0.18 (not	0.83 (not	

* There was no Exceptional / Extraordinary items during the Quarter and Half Year Ended 30th September 2024

Note: The above is an extract of the detailed format of Unaudited Financial Results for the Quarter and Half Year Ended 30th September 2024 Note: The above is an extract of the detailed format of Unaudited Financial Results for the Quarter and Half Year Ended 30th September 2024 filed with the Stock Exchanges under Regulation 33 of the SEBI (Listing Obligations and Disclosure Requirements) Regulations, 2015. The full format of the Unaudited Financial Results for the Quarter and Half Year Ended 30th September 2024 are available on the Stock Exchange Websites (www.bseindia.com and www.nseindia.com) By order of the Board By order of the Board For HYBRID FINANCIAL SERVICES LIMITED

Place: Mumbai Date: 30th October 2024	-So/- K. Chandramoull Whole Time Director and Company Secretary
--	---

HIND RECTIFIERS LIMITED

Perfectly Engineered Power Conversion Systems

Lake Road, Bhandup (W), Mumbai - 400078. Email: corporate@hirect.com Tel.: +91-22-49601775 CIN :L28900MH1958PLC011077

EXTRACT OF STANDALONE UNAUDITED FINANCIAL RESULTS FOR THE QUARTER AND HALF YEAR ENDED 30TH SEPTEMBER, 2024 (₹ in Lakhs)

				(< in Lakins)
Sr. No.	PARTICULARS	Quarter Ending 30.09.2024	Year to date figures for the current period ending 30.09.2024	Corresponding 3 months ended in the previous year 30.09.2023
		(Unaudited)	(Unaudited)	(Unaudited)
1	Total Income from Operations	16,584.49	30,137.42	13,198.01
2.	Net Profit/(Loss) for the period (before Tax, Exceptional and/or Extraordinary items)	1,293.24	2,265.17	599.65
3.	Net Profit/(Loss) for the period before Tax (after Exceptional and/or Extraordinary items)	1,293.24	2,265.17	599.65
4.	Net Profit/(Loss) for the period after Tax (after Exceptional and/or Extraordinary items)	1,018.52	1,711.48	397.71
5.	Total Comprehensive Income for the period [Comprising Profit / (Loss) for the period (after Tax) and Other Comprehensive Income (after tax)]	1,010.58	1,705.67	398.33
6.	Equity Share Capital	342.76	342.76	342.48
7.	Reserves (excluding Revaluation reserves) as shown in the Balance Sheet of previous year			
8.	Earnings Per Share (of ₹ 2/- each) (for continuing and discontinuing operations)			
	Earnings per equity share before exceptional items			
	Basic	5.95	9.99	2.32
	Diluted	5.93	9.96	2.31
	Earnings per equity share after exceptional items			
	Basic	5.95	9.99	2.32
	Diluted	5.93	9.96	2.31

Note: 1) The above results have been recommended by the Audit Committee and approved by the Board of Directors of the Company at the meeting held on 30th October, 2024. The Statutory Auditors have carried out the Limited review of the financial results for the quarter and half year ended 30th September, 2024 under Regulation 33 of SEBI (Listing Obligations & Disclosure Requirements) Regulations, 2015.

2) The above is an extract of the detailed Financial results for the quarter and half year ended 30th September, 2024 filed with the Stock Exchanges under Regulation 33 of the SEBI (Listing Obligations and Disclosure Requirements) Regulations, 2015. The full format for the said Financial Results is available on the stock exchange websites (www.bseindia.com) and (www.nseindia.com) and also on the Company's website www.hirect.com

FOR HIND RECTIFIERS LIMITED

Place : Mumbai Dated : 30th October, 2024

SURAMYA NEVATIA MANAGING DIRECTOR & CEO DIN 06703910

hirect.com