

HCC/SEC/ 2024

May 24, 2024

**BSE Limited** 

The Corporate Relationship Dept, Phiroze Jeejeebhoy Towers, Dalal Street

Dalal Street,

Mumbai-400 001.

Scrip Code: 500185

National Stock Exchange of India Ltd.

Exchange Plaza,

Bandra-Kurla Complex,

Bandra (East),

Mumbai-400 051.

Symbol: HCC

Dear Sir,

#### Sub: Analyst /Institutional Investors Meeting

Further to our letter dated May 17, 2024 and pursuant to Regulation 30(6) of the SEBI (Listing Obligations and Disclosure Requirements) Regulations, 2015, we are enclosing herewith the copy of the presentation made before the meeting of the Analyst /Institutional Investors held on May 24, 2024.

Thanking you,

Yours faithfully, For Hindustan Construction Company Ltd.

Nitesh Kumar Jha Company Secretary

Enclosed: As above

Hindustan Construction Co Ltd

Hincon House, LBS Marg, Vikhroli (West), Mumbai - 400 083, India

Tel: +91 22 2575 1000 Fax: +91 22 2577 7568

CIN: L45200MH1926PLC001228



## **Hindustan Construction Co Ltd**


Investor/Analyst Presentation

Q4 FY24





# **Nation building since 1926**

4,036 lane km of highways



395 kms of tunneling





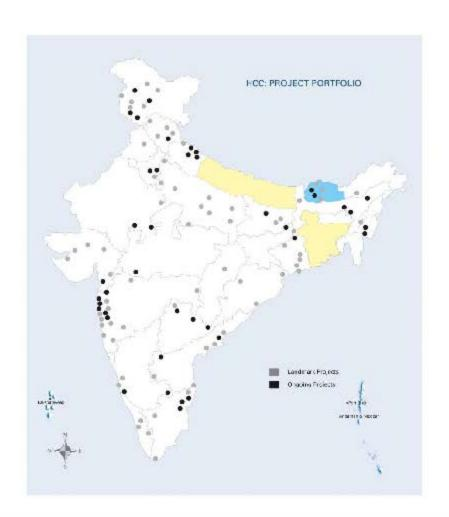
60%
of India's installed
nuclear power
capacity



26% of India's installed hydro power capacity



# **National footprint**



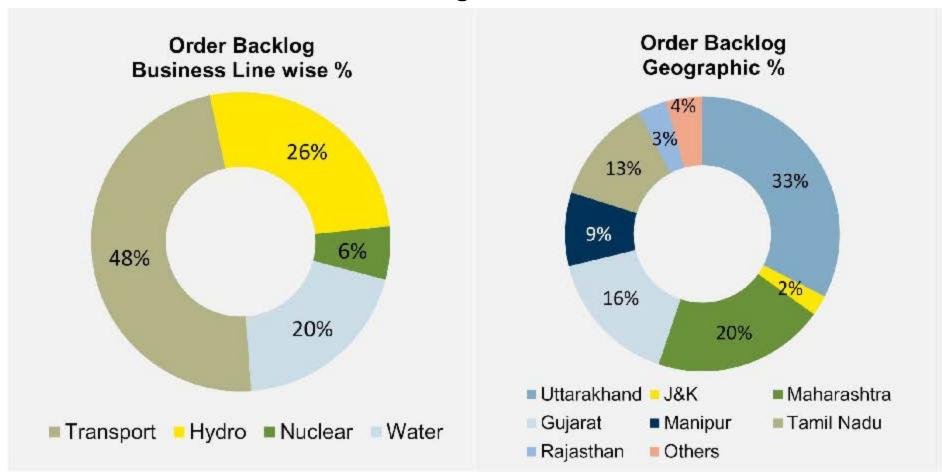
## **Current Project Portfolio**

State	No
Assam	1
Bihar	1
Delhi	1
Gujarat	1
Jammu & Kashmir	4
Karnataka	1
Madhya Pradesh	1
Maharashtra	4
Manipur	3
Mizoram	1
Rajasthan	2
Tamil Nadu	4
Uttarakhand	4
Bhutan	2
Total	30



## Well diversified orderbook

Order Backlog: ₹10,475 Cr





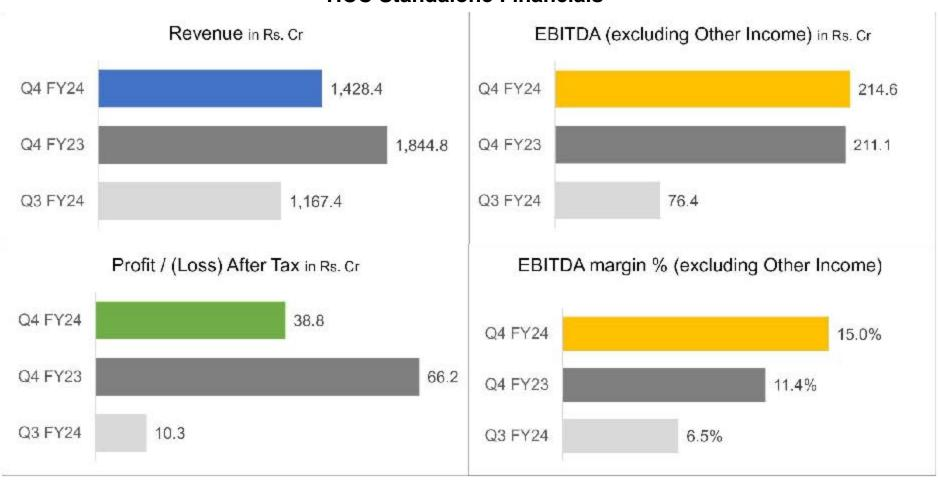
# **Key performance highlights: Q4 FY24**

- Consolidated revenue at ₹1,773 Cr in Q4 FY24 versus ₹2,426 Cr in Q4 FY23
- Consolidated net profit at ₹246.2 Cr in Q4 FY24 versus ₹201.6 Cr in Q4 FY23
- Standalone E&C turnover of ₹1,428 Cr in Q4 FY24 versus ₹1,845 Cr in Q4 FY23
- Standalone Net Profit of ₹38.8 Cr in Q4 FY24 versus ₹66.2 Cr in Q4 FY23
- EBITDA margin: 15% in Q4 FY24 compared to 11.4% in Q4 FY23
- Taking over certificate received for the Nikachhu Hydropower Project in Bhutan in March 2024
- Paid ~ ₹340 Cr to lenders in Mar'24
- ₹350 crore Rights Issue has been oversubscribed by 250%
- Lowest bidder in projects worth ₹4,500 Cr
- Bids for projects worth ₹10,400 Cr are under evaluation
- Additionally, a bid pipeline of ₹46,440 Cr has been identified for future growth



# **Consistent Performance (q-o-q)**

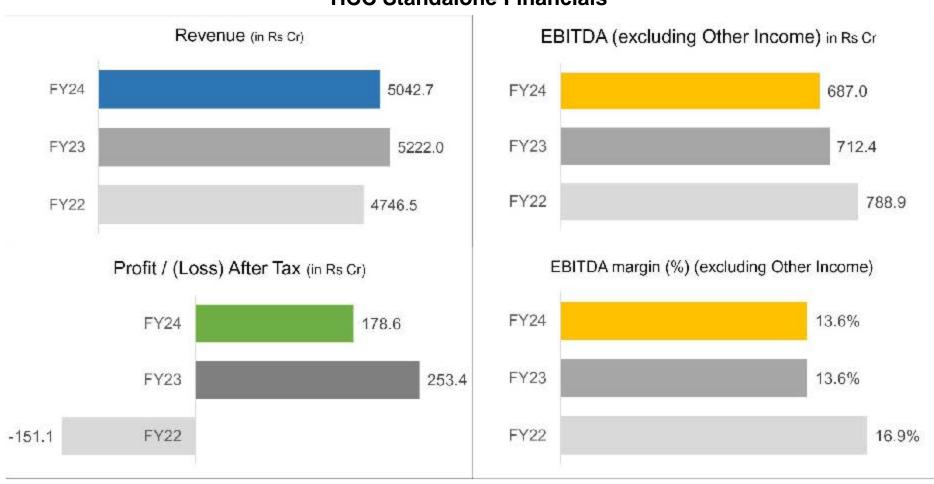
## **HCC Standalone Financials**





# **Consistent Performance (y-o-y)**

### **HCC Standalone Financials**






# **Operations Update**

## **Mumbai Coastal Road Project**



Interchanges Segment Launching is in advance stages of completion.

HCC-HDC JV team has successfully installed two arch bridges, seamlessly connecting Mumbai's coastal road with the iconic Bandra Worli Sea link.





# **Operations Update**



Nikachhu HEP: Taking Over Certificate received for the project in March 2024.



NH34 Package 3: All the works have been completed, and final commercial operation has been awarded for balance stretch of 9.8 Km.

Anji Khad Bridge: All major works completed. Approach Road, Slope stabilization works and other miscellaneous works are in final stages.



T49 Tunnel:
All major works
completed.
Variation works
such as excavation
at Sumber Yard,
slope protection and
cable anchor are in
progress.





# **Operations Update**



### Numaligarh Jorhat Road:

Project is almost complete. Balance works of Service Road, Utility works and miscellaneous works are in progress.

## Vishnugad Pipalkoti HEP:

HRT excavation by Drill & Blast Method has progressed well and of TBM Tunneling 1.6km completed out of 12.1km.

## Tehri Pumped Storage Plant:

The project team has achieved one more milestone of lowering of the Rotor (250MW) in the Generator Pit of Unit 07 of 1000 MW on 8 March 2024.



## Mumbai Metro Line 3: CST Station is almost complete, while Kalbadevi, Girgaon, Grant Road stations finishing work is in progress.





## **Standalone Financials: Q4 FY24**

Particular	Q4 FY24 ₹ Cr	Q4 FY23 ₹ Cr	y-o-y %	Q3 FY24 ₹ Cr
Income from Operations	1,428.4	1,844.8	-22.6%	1,244.7
Other Income	45.3	19.3	134.0%	19.7
Total Income	1,473.6	1,864.1	-20.9%	1,264.4
Construction Cost(incl. material)/ Other Exp.	1,129.9	1,550.4	-27.1%	1,007.7
Employees Cost	83.9	83.3	0.7%	83.3
EBITDA (excluding Other Income)	214.6	211.1	1.6%	153.8
EBITDA margin (%) (excluding Other Income)	15.0%	11.4%	31.3%	12.4%
Finance Cost	140.0	145.5	-3.8%	134.0
Depreciation	12.3	18.9	-34.9%	18.8
Exceptional items - Gain / (Loss)	80.6	0.0		87.9
Profit / (Loss ) Before Tax and Exceptional Items	107.6	66.0	62.9%	20.8
Profit / (Loss ) Before Tax after Exceptional Items	188.2	66.0	185.0%	108.7
Tax expense	149.4	-0.2	-83111.1%	40.2
Profit / (Loss) After Tax	38.8	66.2	-41.5%	68.5
Other comprehensive income / (loss)	6.3	3.2	98.4%	1.2
Total Comprehensive Income (after Tax)	45.0	69.4	-35.1%	69.7



## **Standalone Financials: FY24**

Particular	FY24 ₹ Cr	FY23 ₹ Cr	y-o-y %
Income from Operations	5,042.7	5,222.0	-3.4%
Other Income	125.0	61.2	104.2%
Total Income	5,167.7	5,283.2	-2.2%
Construction Cost(incl. material)/ Other Exp.	4,032.0	4,185.8	-3.7%
Employees Cost	323.7	323.8	0.0%
EBITDA (excluding Other Income)	687.0	712.4	-3.6%
EBITDA margin (%) (excluding Other Income)	13.6%	13.6%	-0.1%
Finance Cost	542.9	664.0	-18.2%
Depreciation	67.8	78.1	-13.2%
Exceptional items - Gain / (Loss)	168.6	223.3	-24.5%
Profit / (Loss ) Before Tax and Exceptional Items	201.3	31.6	
Profit / (Loss ) Before Tax after Exceptional Items	369.9	254.9	45.1%
Tax expense	191.3	1.5	
Profit / (Loss) After Tax	178.6	253.4	-29.5%
Other comprehensive income / (loss)	21.4	0.7	
Total Comprehensive Income (after Tax)	200.0	254.1	-21.3%



## **Consolidated Financials: Q4 FY24**

Particular	Q4 FY24 ₹ Cr	Q4 FY23 ₹ Cr	y-o-y %	Q3 FY24 ₹ Cr
Income from Operations	1,773.1	2,426.3	-26.9%	1,474.5
Other Income	39.9	10.9	265.2%	37.8
Total Income	1,813.1	2,437.2	-25.6%	1,512.3
Construction Cost(incl. material)/ Other Exp.	1,717.5	1,950.1	-11.9%	1,086.5
Employees Cost	173.2	151.1	14.6%	149.2
EBITDA (excluding Other Income)	-117.5	325.1	-136.1%	238.7
EBITDA margin (%) (excluding Other Income)	-6.6%	13.4%	-149.5%	16.2%
Finance Cost	164.8	266.0	-38.1%	146.3
Depreciation	17.9	31.4	-43.0%	30.4
Exceptional items - Gain / (Loss)	651.3	155.4	319.1%	197.9
Profit / (Loss ) Before Tax and Exceptional Items	-241.4	41.2	-685.5%	114.5
Profit / (Loss ) Before Tax after Exceptional Items	409.9	196.6	108.4%	312.4
Tax expense	163.6	-5.0	-3405.5%	79.2
Profit / (Loss) After Tax	246.2	201.6	22.1%	233.2
Profit/ (Loss) from discontinued operations (after tax)	-0.3	-11.8	-97.4%	-50.9
Other comprehensive income / (loss)	29.8	-30.0	-199.3%	28.7
Total Comprehensive Income (after Tax)	275.7	159.8	72.5%	211.0

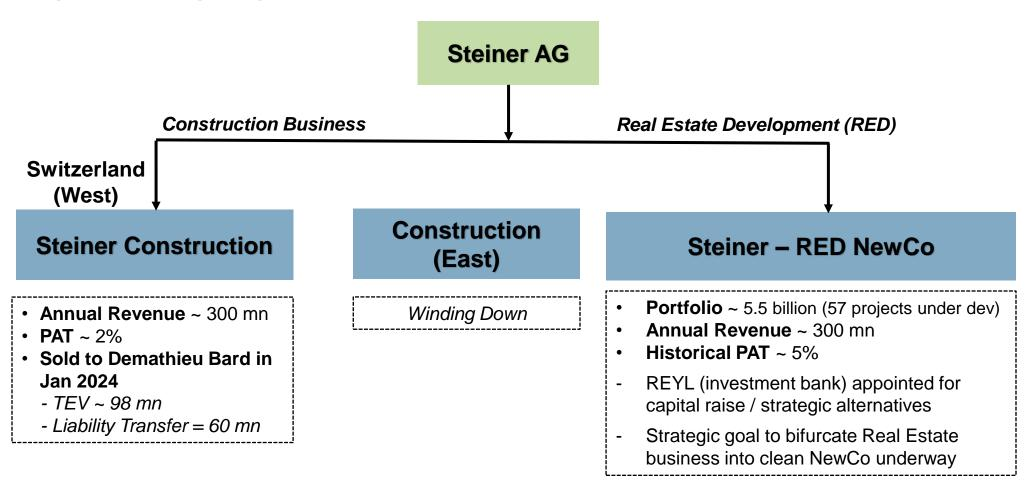


## **Consolidated Financials: FY24**

Particular	FY24 ₹ Cr	FY23 ₹ Cr	у-о-у %
Income from Operations	7,006.7	8,269.9	-15.3%
Other Income	132.7	53.2	149.5%
Total Income	7,139.4	8,323.0	-14.2%
Construction Cost(incl. material)/ Other Exp.	5,695.2	6,993.6	-18.6%
Employees Cost	640.3	728.0	-12.0%
EBITDA (excluding Other Income)	671.2	548.3	22.4%
EBITDA margin (%) (excluding Other Income)	9.6%	6.6%	44.5%
Finance Cost	813.3	1,012.3	-19.7%
Depreciation	105.1	127.6	-17.7%
Exceptional items - Gain / (Loss)	850.8	409.7	107.6%
Profit / (Loss ) Before Tax and Exceptional Items	-73.1	-528.9	-86.2%
Profit / (Loss ) Before Tax after Exceptional Items	777.6	-119.1	-752.6%
Tax expense	248.2	-66.6	-472.5%
Profit / (Loss) After Tax	529.4	-52.5	
Profit/ (Loss) from discontinued operations (after tax)	-51.3	24.7	-307.8%
Other comprehensive income / (loss)	67.5	-25.8	-362.2%
Total Comprehensive Income (after Tax)	545.7	-53.6	



## Steiner AG – Overview





# **Ongoing RED projects**





#### Bell-Areal Kriens, Luzern

■ Construction start: 2030

■Use: Residential, Commercial

Customer: Logis Suisse AG

Architect: GWJ Architektur







#### Jardins de Nations, Geneva

■ Construction start: 2028

■Use: Hotel, Office, Trade, Education

Customer: Seraina Invest

■ Architect: Urbaplan



#### Talgut-Zentrum Ost Ittigen, Bern

■ Construction start: 2025

■Use: Residential, Commercial

Customer: Seraina Invest

Architect: Leismann



#### Glasi-Quartier, Bülach

Sustainable urban district

Construction: 2019-23

Use: Residential

Customer: Numerous

Architect: Duplex



#### Comadur Thun, Bern

■ Construction start: 2024

■ Use: Residential, Commercial

Customer: PKSAV



## MANUFAKT8804, Wadenswil, Zurich

■ Construction start: 2027

■Use: Commercial

■ Customer: Steiner AG







# **Steiner AG FY24 Highlights**

Closing order backlog as of March 31, 2024: CHF 425 million (₹3,907 crore)

## **Key financials**

As per IGAAP	FY24		
	CHF Million	₹ Cr	
Turnover*	183	1,679	
PBT	24	220	

<sup>\*</sup> Excludes sale / discontinued operations of Steiner Construction



# **Disclaimer** This presentation contains certain forward looking statements concerning future business prospects and profitability of HCC, which are subject to a number of risks and uncertainties and actual results could materially differ from those in such forward looking statements, important

developments that could affect the company's operations include a downtrend in the infrastructure sector, significant changes in political and economic environment in India, tax laws, labour relations, litigation etc. The company does not undertake to make any announcement in case any of these forward looking statements become materially incorrect in future or update any forward looking statements made from time to time

by or on behalf of the company.