

OCCL LIMITED



14th Floor, Tower-B, World Trade Tower, Plot No. C-1, Sector-16, Noida - 201301, UP Phone : 91-120-4744800 Email : occlnoida@occlindia.com Website : www.occlindia.com

Date: November 21, 2024

The Manager BSE Limited Department of Corporate Services, Floor 25, P. J. Towers, Dalal Street <u>Mumbai - 400 001</u> Code: 544278 The Manager National Stock Exchange of India Ltd. Exchange Plaza, Bandra Kurla Complex Bandra (E), <u>Mumbai - 400 051</u> Symbol: OCCLLTD

Dear Sir/Madam,

Sub: Investor Presentation for the quarter and half year ended September 30, 2024

Pursuant to Regulation 30 of the Securities and Exchange Board of India (Listing Obligation and Disclosure Requirements) Regulations, 2015, please find enclosed a copy of the Investor Presentation for Q2 & H1 FY25.

Thanking you,

Yours faithfully, For **OCCL Limited**

Pranab Kumar Maity Company Secretary & GM-Legal Membership No-A20606

Encl.: As above.

Registered Office : Plot No. 30 - 33, Survey No. 77 Nishant Park, Nana Kapaya, Mundra, Kachchh, Gujarat -370421 CIN - U24302GJ2022PLC131360

Plot 3 & 4 Dharuhera Industrial Estate, Phase - 1 Dharuhera - 123106, Distt. Rewark (Haryana)

SEZ Division : Survey No. 141, Paiki of Mouje Village Mundra Taluka Mundra, Mundra SEZ, District Kutch, Gujarat - 370421

OCCL Limited

Providing Solutions... ...Creating Innovations HH

Investor Presentation – November 2024



This presentation and the accompanying slides (the "Presentation"), which have been prepared by **Oriental Carbon & Chemicals Limited (the "Company")**, have been prepared solely for information purposes and do not constitute any offer, recommendation or invitation to purchase or subscribe for any securities, and shall not form the basis or be relied on in connection with any contract or binding commitment what so ever. No offering of securities of the Company will be made except by means of a statutory offering document containing detailed information about the Company.

This Presentation has been prepared by the Company based on information and data which the Company considers reliable, but the Company makes no representation or warranty, express or implied, whatsoever, and no reliance shall be placed on, the truth, accuracy, completeness, fairness and reasonableness of the contents of this Presentation. This Presentation may not be all inclusive and may not contain all of the information that you may consider material. Any liability in respect of the contents of, or any omission from, this Presentation is expressly excluded.

Certain matters discussed in this Presentation may contain statements regarding the Company's market opportunity and business prospects that are individually and collectively forward-looking statements. Such forward-looking statements are not guarantees of future performance and are subject to known and unknown risks, uncertainties and assumptions that are difficult to predict. These risks and uncertainties include, but are not limited to, the performance of the Indian economy and of the economies of various international markets, the performance of the industry in India and world-wide, competition, the company's ability to successfully implement its strategy, the Company's future levels of growth and expansion, technological implementation, changes and advancements, changes in revenue, income or cash flows, the Company's market preferences and its exposure to market risks, as well as other risks. The Company's actual results, levels of activity, performance or achievements could differ materially and adversely from results expressed in or implied by this Presentation. The Company assumes no obligation to update any forward-looking information contained in this Presentation. Any forward-looking statements and projections made by third parties included in this Presentation are not adopted by the Company and the Company is not responsible for such third party statements and projections.



Q2 FY25 Financial Highlights

Message from Promoter & Managing Director





Commenting on the results, Mr. Arvind Goenka, Promoter and Managing Director said,

"After a successful demerger, we are pleased to present the financial results for OCCL Limited for the quarter ended September 2024. Revenue for Q2 FY25 stood at Rs. 104 crores, EBIDTA stood at Rs. 19 crores with EBIDTA margins of 18.6%. Profit After Tax stood at Rs. 8 crores.

OCCL Limited is now an independent entity focused on the Chemical Business consisting of Insoluble Sulphur & Sulphuric Acid manufacturing. This separation allows us to unlock value by tailoring growth strategies to distinct risk-return profile of the Chemical Business.

The company is navigating a challenging global environment marked by high inflation, tepid demand and realizations for chemicals worldwide and high international freight rates due to volatile geopolitical situation. Demand in Europe, the company's second-largest market, has been weak due to macroeconomic and geopolitical factors, including ongoing conflicts. Additionally, global production capacities currently exceed demand, putting a downward pressure on prices and margins. This trend is expected to persist until capacity and demand reach equilibrium. To address the issue of low-cost imports, the company has ' submitted an application to the DGTR seeking a recommendation for Anti-Dumping Duty on Insoluble Sulphur imports from China and Japan.

Our strategic focus remains centered on the customer, prioritizing their needs and preferences in every decision. We are deeply committed to in-house research, driving continuous innovation to deliver products of exceptional quality. This dedication to excellence not only enhances customer satisfaction but also fortifies our brand's position in today's competitive landscape. As demand dynamics shift due to factors like tire radialization, we remain confident in our ability to navigate this environment effectively. While demand is expected to normalize over time, we are well-prepared to respond proactively, ensuring sustainable growth and value creation. "

Profit & Loss Statement



	Standalone
Particulars (Rs. Crs.)	Q2 FY25
Total Income from Operations^	103.9
Raw Material*	36.4
Employee Expenses	12.6
Other Expenses	35.6
EBITDA^	19.3
EBITDA Margin (%) ^	18.6%
Depreciation	7.0
EBIT	12.3
EBIT Margin (%)	11.9%
Finance Cost	2.2
Profit before Tax	10.1
Тах	2.6
Profit After Tax	7.5
PAT Margin (%)	7.2%
Other Comprehensive Income	0.0
Total Comprehensive Income	7.5
EPS	1.5

^incl. Other Income, *Total Raw material cost incl. change in Inventories

Balance Sheet



EQUITY & LIABILITIES (Rs. Crs.)	Sep-24
Equity Share Capital	10.0
Other Equity	372.3
Total Equity	382.3
Financial Liabilities	
Borrowings	28.7
Lease Liability	4.8
Provisions	2.3
Deferred Tax Liabilities (Net)	33.6
Total Non-Current Liabilities	69.4
Financial Liabilities	
Borrowings	54.7
Lease Liability	0.6
Trade Payables	20.9
Other Financial Liabilities	7.1
Other Current Liabilities	3.7
Income Tax Liability	0.3
Provisions	0.7
Total Current Liabilities	87.9
Total Equity and Liabilities	539.7

ASSETS (Rs. Crs.)	Sep-24
Property, Plant and Equipment	377.0
Capital Work-in-progress	1.2
Right of Use Assets	8.9
Other Intangible Assets	0.5
Financial Assets	
Investments	1.2
Loans	0.9
Others	6.7
Other Non-Current assets	0.9
Total Non-Current Assets	397.4
Inventories	59.6
Financial Assets	
Trade Receivables	70.3
Cash and Cash Equivalents	2.0
Loans	1.3
Others Financial Assets	0.0
Other Current Assets	9.1
Total Current Assets	142.3
Total Assets	539.7

Cashflow Statement



Particulars (Rs. Crs.)	Sep-24
Net Profit Before Tax	10.1
Adjustments for: Non Cash Items / Other Investment or Financial Items	8.9
Operating profit before working capital changes	19.0
Changes in working capital	5.2
Cash generated from Operations	24.2
Direct taxes paid (net of refund)	-1.4
Net Cash from Operating Activities	22.7
Net Cash from Investing Activities	-7.4
Net Cash from Financing Activities	-44.0
Net Decrease in Cash and Cash equivalents	-28.6
Add: Cash & Cash equivalents at the beginning of the period	30.6
Cash & Cash equivalents at the end of the period	2.0

Company & Business Overview



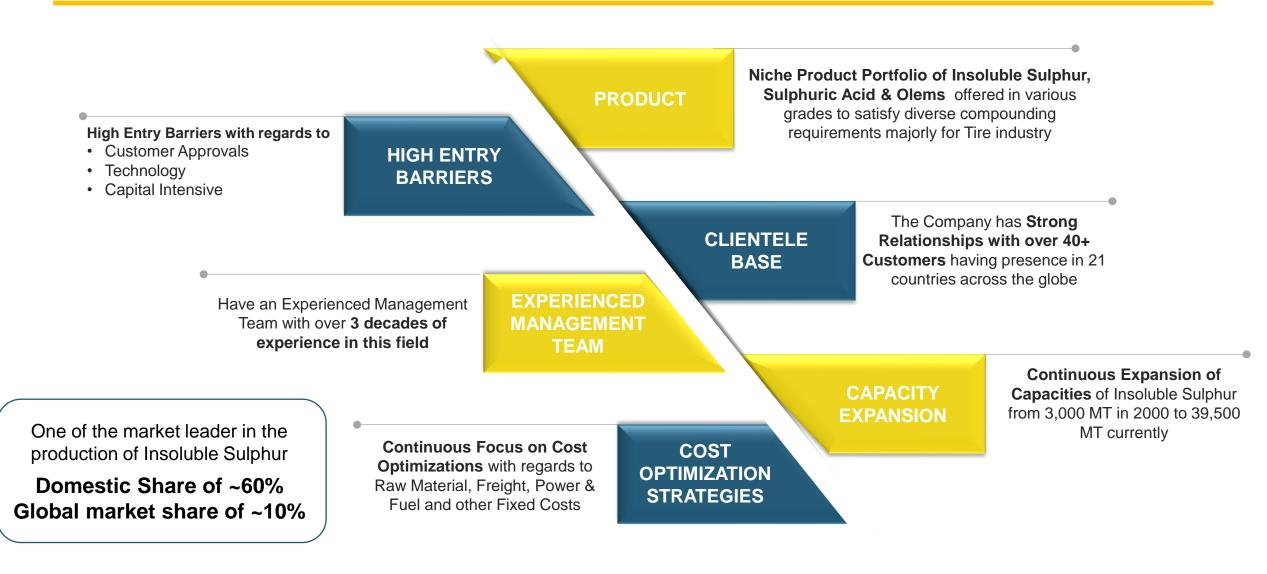




KEY STRENGTHS

Key Strengths





We deliver a Niche Product Portfolio...





INSOLUBLE SULPHUR

- Insoluble Sulphur is sold under the brand "DIAMOND SULF"
- Application : Used as vulcanising agent in application where sulphur loading levels are required above the sulphur solubility rating of particular elastomers
- DIAMOND SULF is offered in various grades to satisfy diverse compounding requirements majorly for Tire industry
 - 1. High Dispersion Grades
 - 2. High Stability Grades
 - 3. Special Grades



SULPHURIC ACID & OLEUMS

- Manufactures both Commercial Grade and Battery Grade Sulphuric Acid and Oleums
- Application : Dehydrating agent, catalyst, active reactant in chemical processes, solvent, detergents and absorbent
- Offered in following Grades
 - Battery Grade : Storage battery, rayon, dye, Detergent and pharmaceutical industries
 - Commercial Grade :Steel, heavy chemical and superphosphate industries



apollo Ontinental



Your Journey, Our Passion







Having Presence in 21 Countries

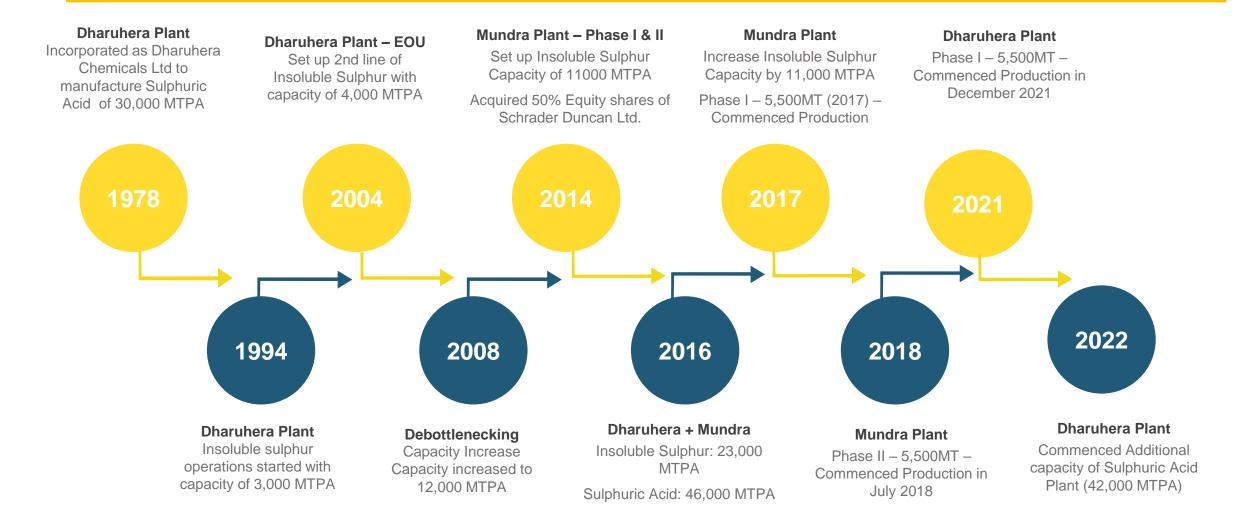




Maps not to scale. All data, information, and maps are provided "as is" without warranty or any representation of accuracy, timeliness or completeness.

We have Continuously expanded...





Having State of Art Manufacturing Facilities...



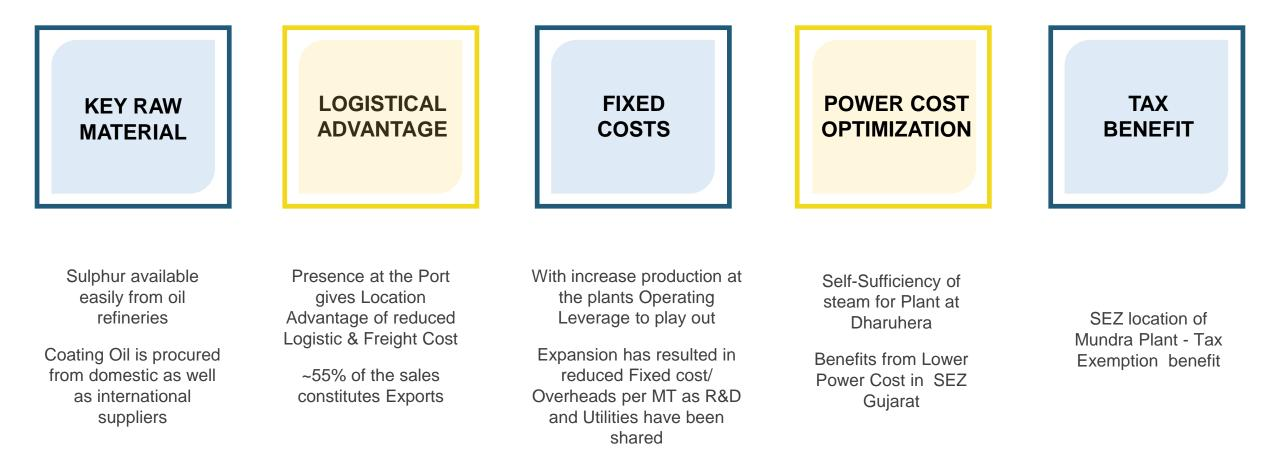
Product name	Annual Capacity (MT)	Location	No. Of Lines
Insoluble Sulphur	17,500	Dharuhera (Haryana)	3
Insoluble Sulphur	22,000	SEZ Mundra (Gujarat)	4
Sulphuric Acid / Oleum	88,000	Dharuhera (Haryana)	2











Experienced Management Team



Mr. Arvind Goenka – Promoter, Chairman & Managing Director

- Commerce Graduate from Kolkata University with 40 years of Experience in managing jute, lubricants, carbon black and Chemicals industry with expertise in finance & international marketing
- Responsible for the Long-term Goal Setting & Monitoring the progress of the Company

Mr. Anurag Jain - Chief Financial Officer (CFO)

- Part of the company from more than 30 years
- He brings dynamism to the Financial, Commercial Operations & IT of the company & has played a key role in the Growth and Restructuring of the company over the years

Mr. Alok Gupta: Sr General Manager (Operations)

• He has more than three decades of extensive experience in manufacturing of Insoluble Sulphur and contributed significantly in the expansion and growth of the organization over the years.

Mr. Akshat Goenka - Promoter & Jt. Managing Director

- Graduate in Economics & International Relations from University of Pennsylvania, USA and an Alumnus of Harvard Business School
- He played a key role in setting up Plant of the Company for manufacturing Insoluble Sulphur at SEZ Mundra, Gujarat and expansion at Dharuhera, Haryana. Over the years, he has also contributed immensely in developing an organizational culture that contributes to furthering the Company's commitment to its core values and stimulates continuous improvement

Mr. Muneesh Batta: Vice President (Marketing)

- An M.B.A (International Business) with over 25 years of experience in International business
- Responsible for marketing of Insoluble Sulphur & increasing market share of Diamond Sulf overseas

Having High Entry Barriers



Product Portfolio	 Various grades to satisfy diverse compounding requirements of leading tire manufacturers Ongoing development of New Grades to meet Customer requirements
Customer Approvals	 Minimum 24 months required by Customers to approve & validate product from new supplier Widely accepted around the world as a preferred vendor by leading tire manufacturers
Capital Intensive	 Edge over the others - Proven Track Record In-house Technology
In house Technology	 In house R&D team works on a continuous basis to improve Quality of product and its Properties In house technology team to maintain the technical and quality edge at each production stage

OCCL has successfully implemented its In-house Technology which has been approved by all our Customers across the globe





Sustainability Initiatives





Water Conservation

We have moderated the consumption of water per unit of our end product through recycling and the use of superior technologies.

- · Recycling of water
- Rain water harvesting
- Ground water rejuvenation through pond recharge
- Reduction in water consumption through process changes



Energy Conservation

These initiatives have strengthened our business sustainability

- · Rooftop Solar
- Reduced fuel consumption through
 process optimisation
- Shifting to more energy efficient fuels
- Captive solar power for Dharuhera (to start during the year)



Steps towards Climate Change

We have reduced the consumption of energy derived from fossil fuels and increased the consumption of renewable energy. This has helped minimise our carbon footprint.

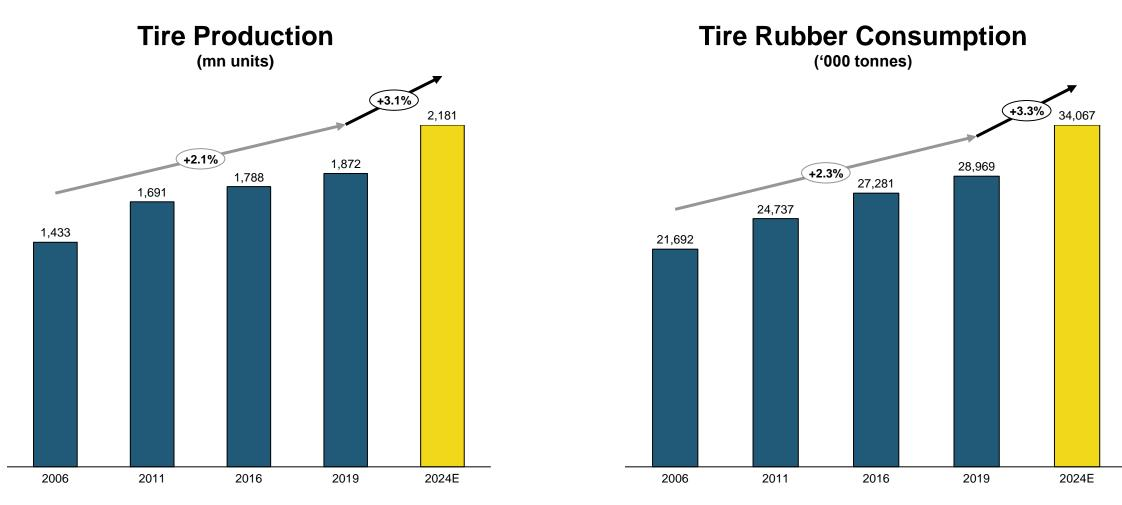
- Replacement of liquid fuels to gas
- Use of solar power
- Use Briquettes along with Coal
- Maximum water recycling
- Reduced carbon foot prints
- Power consumption reduction through size optimisation of Equipment

Our company has following certifications, which has helped to enhance corporate respect and Creditability across stakeholders Responsible Care, EMS certification, OHSAS certification, Gold rating in sustainability assessment by IGMC and EcoVadis, Supplier Certifications & ISO 20400 Certification (Standard for sustainable procurement)



KEY GROWTH OPPORTUNITIES

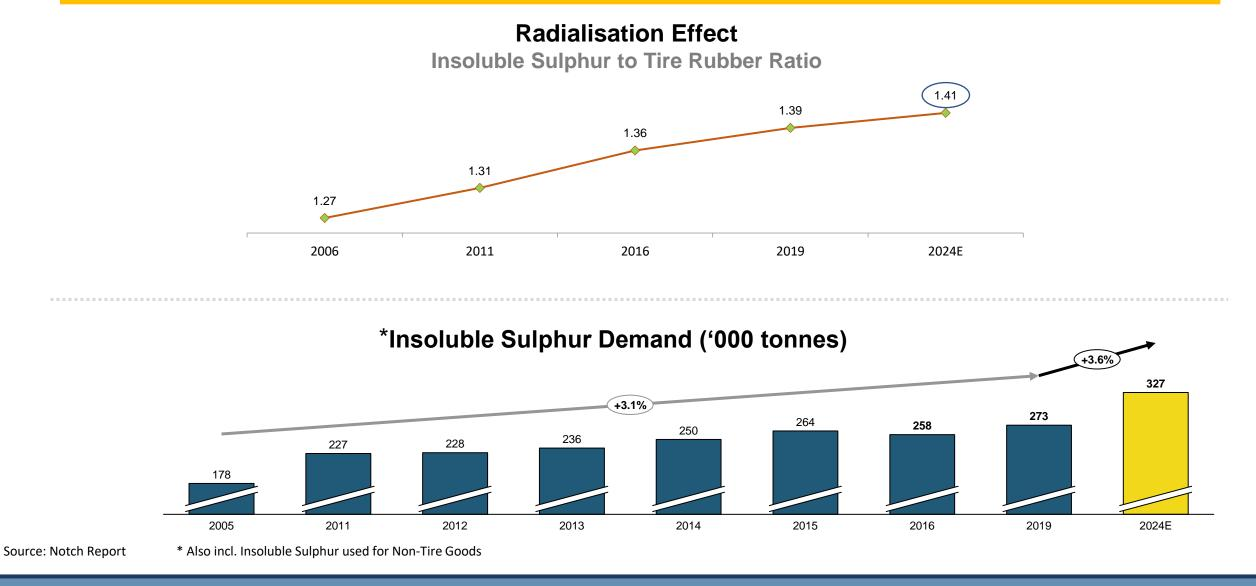




Source: Notch Report

Insoluble Sulphur – Demand Forecast





Key Growth Drivers





Capacity Expansion

- Capacity expansion at Dharuhera, Haryana
- In-house technology and Common Infrastructure available
- Strategic Location to meet Export demand
- Approval from all Large Global Tire Companies

Radialization

An increase in rate of Radialization in Commercial Vehicles in India will lead to an increase in requirement of Insoluble Sulphur

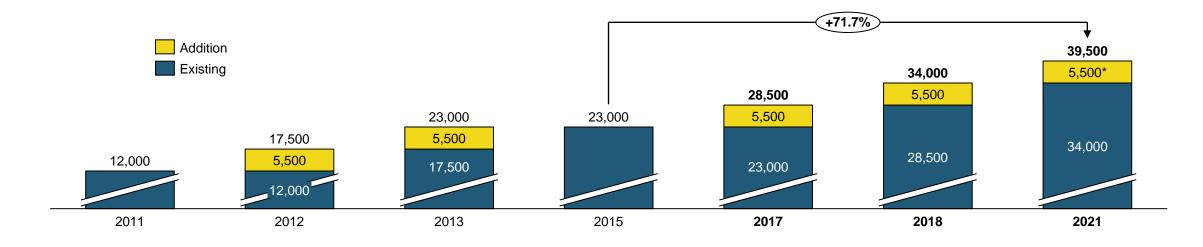
Geographical Penetration

- North America is the largest market for Insoluble sulphur with potential for growth to increase share
- Insoluble sulphur requirement increasing at a fast pace in India & Asia – High Growth Market

Increase in Automation in Tire Industry and Higher Performance Expectation from Tires will also drive the demand of Insoluble Sulphur

Capacity Expansion...Ready for Future Growth





Brownfield Expansion To cater to the Growth in Insoluble Sulphur Demand

- Large Tire manufacturers expanding their business in Asia High Growth Market
- Grabbing opportunities of increasing Radialisation in India
- Strong R&D and in house Technology to support future expansion

- Increase in market share in the Domestic & International market
- Increase presence in North American Market
- Increase from Natural Growth of Existing Customers



For further information, please contact:

Company :

Investor Relations Advisors :

OCCL Ltd. CIN: U24302GJ2022PLC131360 Mr. Anurag Jain - CFO investorfeedback@occlindia.com

http://www.occlindia.com/

Strategic Growth Advisors Pvt. Ltd. CIN: U74140MH2010PTC204285 Mr. Deven Dhruva / Mr. Varun Shivram deven.dhruva@sgapl.net/ varun.shivram@sgapl.net +91 9833373300 / +91 9137891895 www.sgapl.net