

#### October 22, 2024

To,
BSE Limited
PJ. Towers, Dalal Street
Mumbai-400001
Script Code: 532668

To,
National Stock Exchange of India Ltd,
Exchange Plaza, Bandra Kurla Complex,
Bandra (East), Mumbai -400051
Script Code: AURIONPRO

#### **Sub: Investor Presentation**

Dear Sir/Madam,

Kindly find enclosed herewith Investor Presentation relating to announcement of Un-Audited financial results of the Company for the second quarter/six months ended 30<sup>th</sup> September, 2024.

You are requested to upload the same on your website.

Thanking You, Yours faithfully,

For Aurionpro Solutions Limited

Ninad Kelkar Company Secretary

Phone +91 22 4040 7070 <u>investor@aurionpro.com</u> Fax +91 22 4040 7080 <u>www.aurionpro.com</u>

CIN: L99999MH1997PLC111637





# ADAPT

# The New World Order of Digital

Investor Presentation October 2024

## Safe Harbor



This presentation and the accompanying slides (the "Presentation"), which have been prepared by **Aurionpro Solutions Limited** (the "Company"), have been prepared solely for information purposes and do not constitute any offer, recommendation or invitation to purchase or subscribe for any securities, and shall not form the basis or be relied on in connection with any contract or binding commitment what so ever. No offering of securities of the Company will be made except by means of a statutory offering document containing detailed information about the Company.

This Presentation has been prepared by the Company based on information and data which the Company considers reliable, but the Company makes no representation or warranty, express or implied, whatsoever, and no reliance shall be placed on, the truth, accuracy, completeness, fairness and reasonableness of the contents of this Presentation. This Presentation may not be all inclusive and may not contain all of the information that you may consider material. Any liability in respect of the contents of, or any omission from, this Presentation is expressly excluded.

Certain matters discussed in this Presentation may contain statements regarding the Company's market opportunity and business prospects that are individually and collectively forward-looking statements. Such forward-looking statements are not guarantees of future performance and are subject to known and unknown risks, uncertainties and assumptions that are difficult to predict. These risks and uncertainties include, but are not limited to, the performance of the Indian economy and of the economies of various international markets, the performance of the industry in India and world-wide, competition, the company's ability to successfully implement its strategy, the Company's future levels of growth and expansion, technological implementation, changes and advancements, changes in revenue, income or cash flows, the Company's market preferences and its exposure to market risks, as well as other risks. The Company's actual results, levels of activity, performance or achievements could differ materially and adversely from results expressed in or implied by this Presentation. The Company assumes no obligation to update any forward-looking information contained in this Presentation. Any forward-looking statements and projections made by third parties included in this Presentation are not adopted by the Company and the Company is not responsible for such third party statements and projections.

All Maps used in the presentation are not to scale. All data, information, and maps are provided "as is" without warranty or any representation of accuracy, timeliness or completeness

## Aurionpro Snapshot





Bouquet of IP-led products



25+ Years of Experience



Global presence across
14+ countries



USD 1.07 Bn Mcap A Top 1,000 company by Mcap



INR 887 Cr Revenue FY24



INR 1,385 Cr Net Worth H1 FY25



200+ clients



2,500 + Employees



Recognized as a global leader in Credit Lending Operations as per Chartis' RiskTech Quadrant, 2024



Aurionpro wins award for best transaction banking implementation at IBS Global FinTech Awards 2023



Aurionpro Wins RiskTech 2024
Award for Best Limits Management
under the category of Lending
Operations



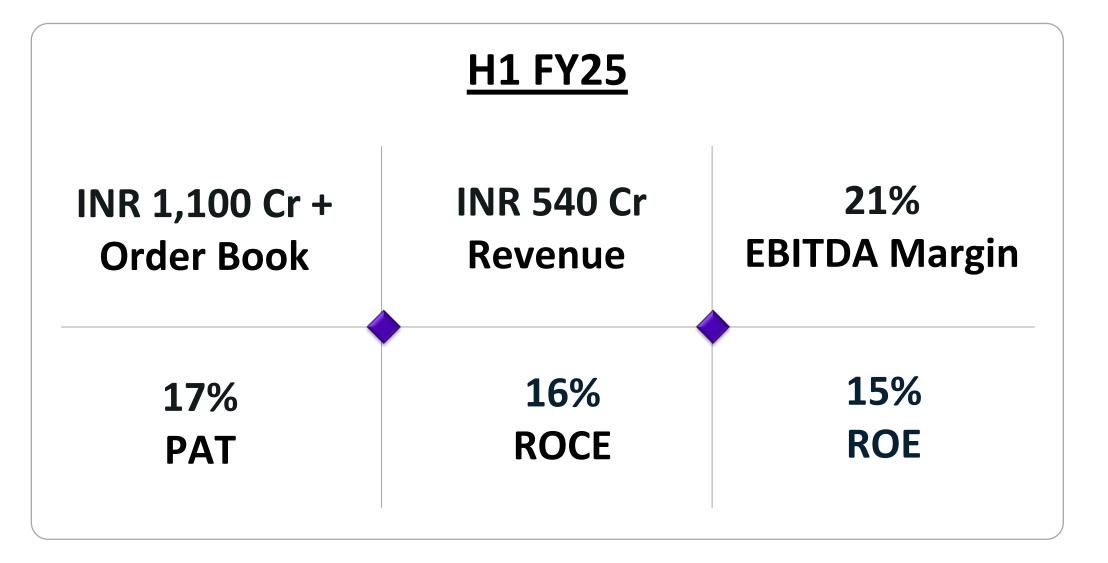
Wide presence in the banking & fintech industry in Asia

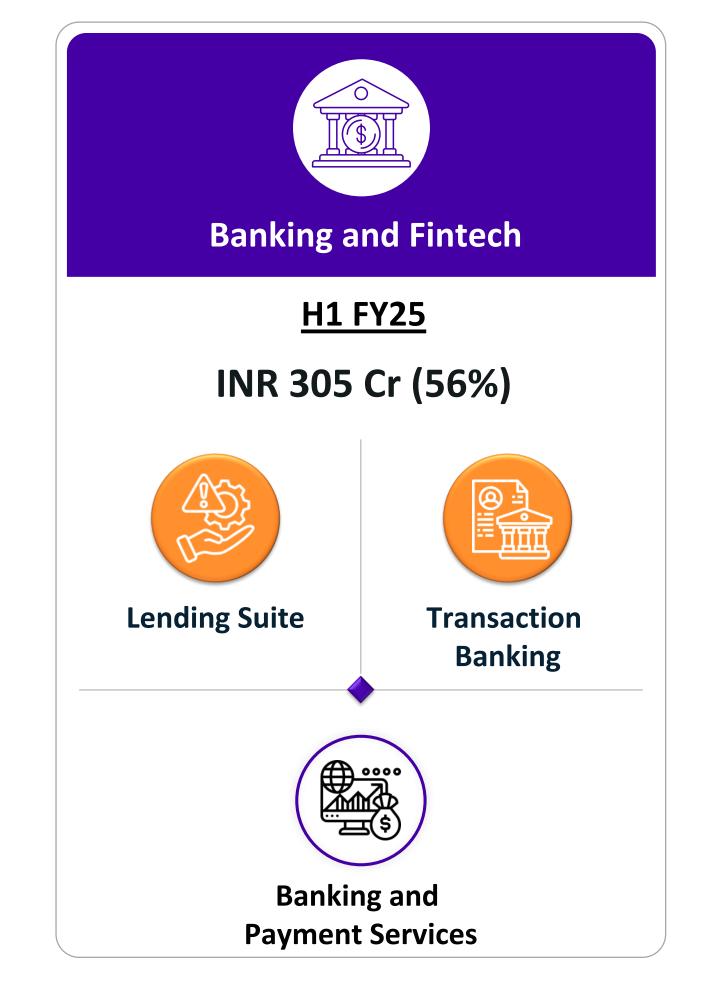
## Company Overview

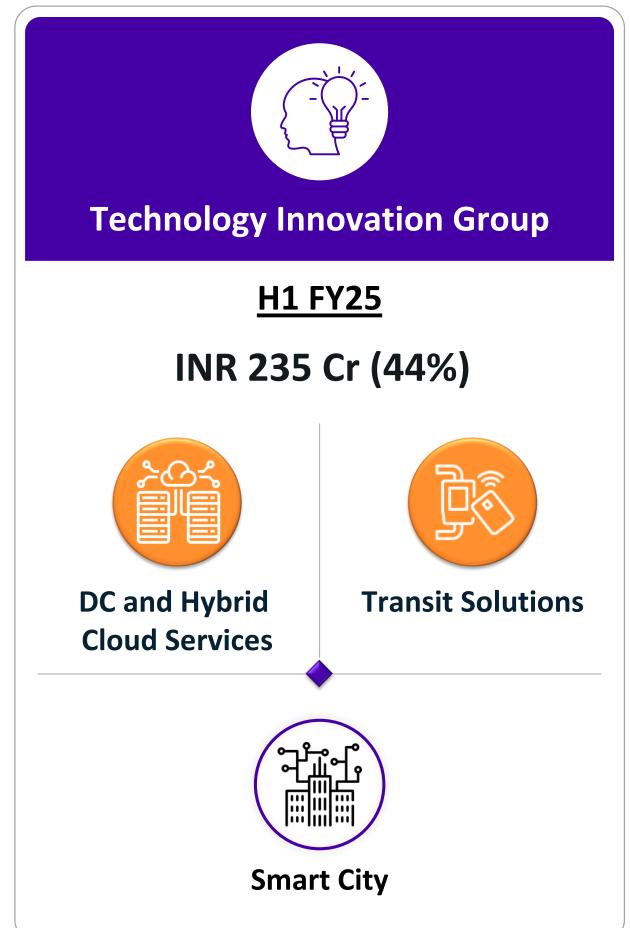


Platform-led provider of Advanced Technology Solutions enabling enterprises to accelerate Digital Innovation across Banking, Mobility, Payments and Government sectors

- > Global provider of IP-led products, platforms and services
- > Focus on chosen segments and markets
- > Strive to become a vertically integrated player across the value chain
- > Experience of catering to multiple customers in the Banking and Fintech industry in Asia
- > Integrated offering in Transit and Automatic Fare Collection (AFC)





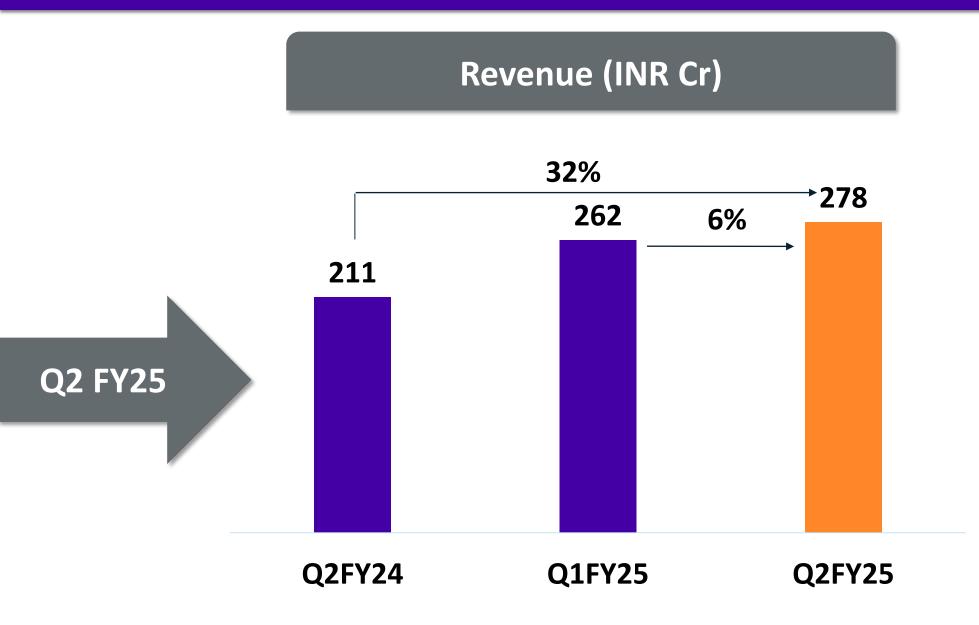


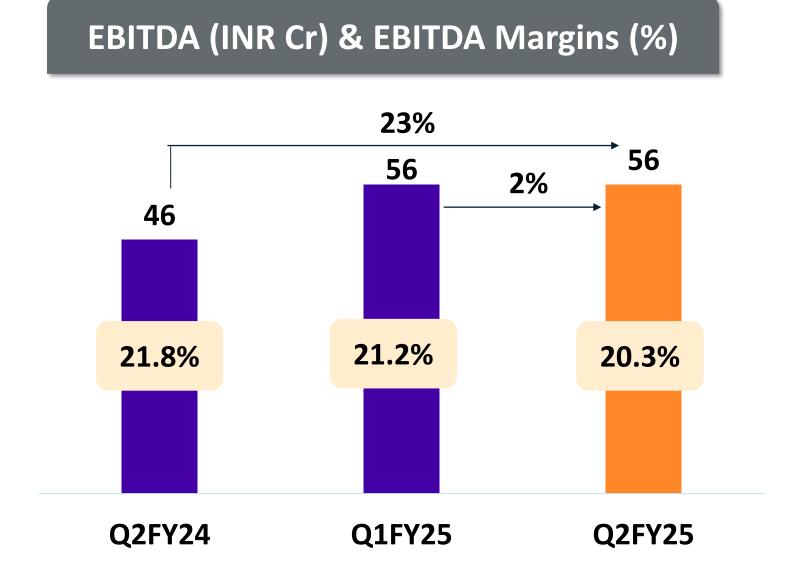


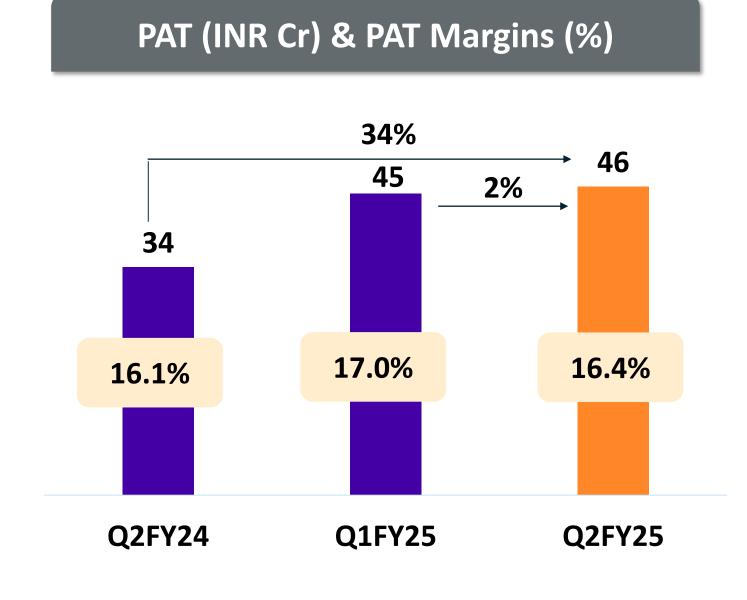


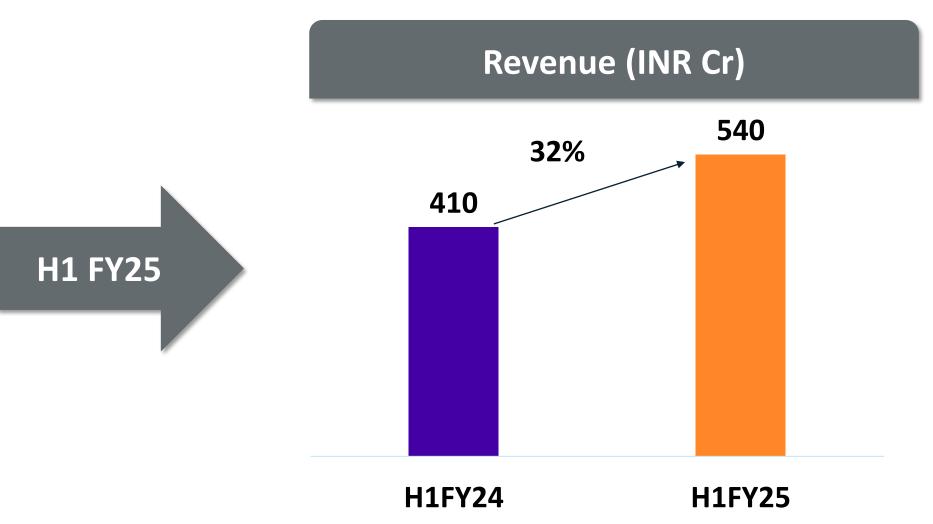
## Q2 & H1 FY25 Financials

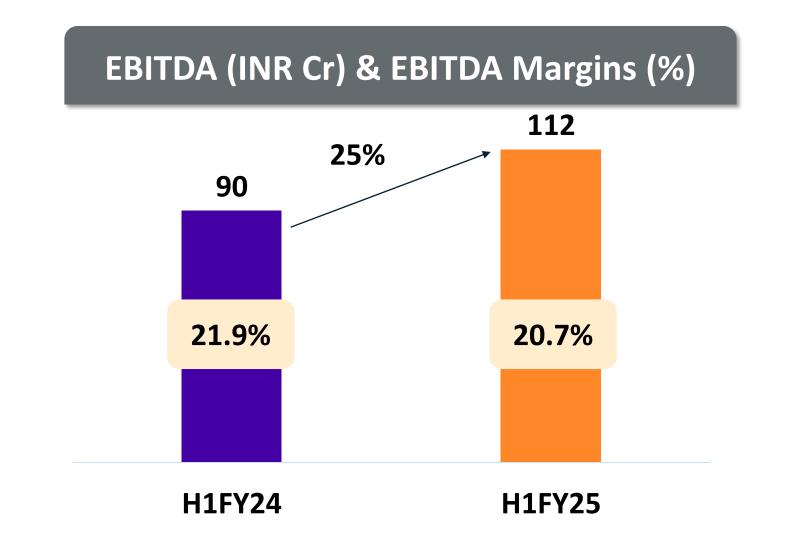


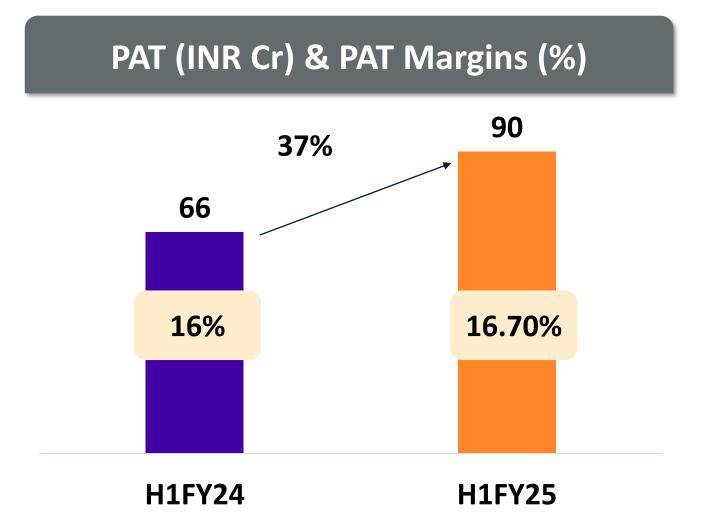






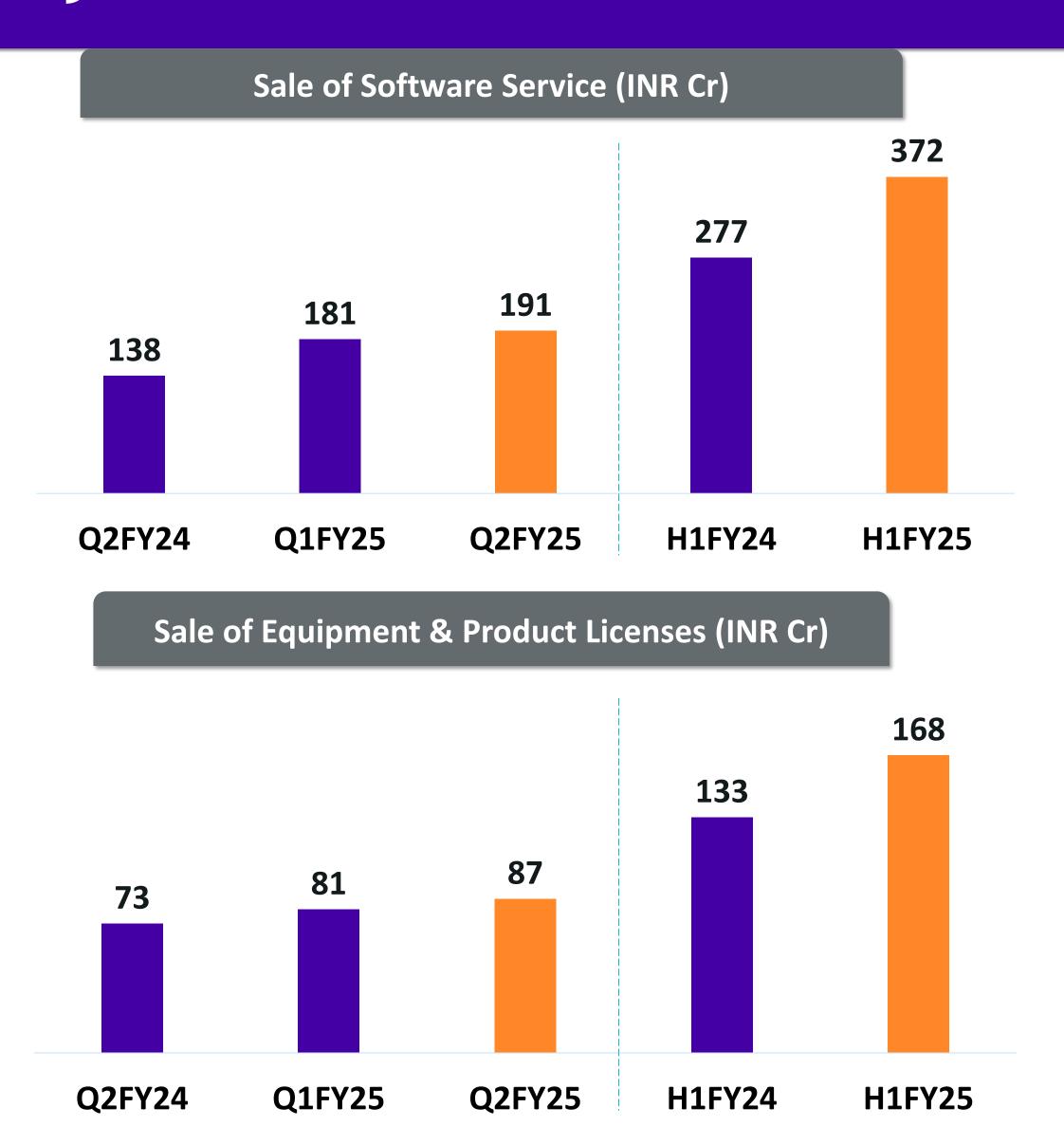


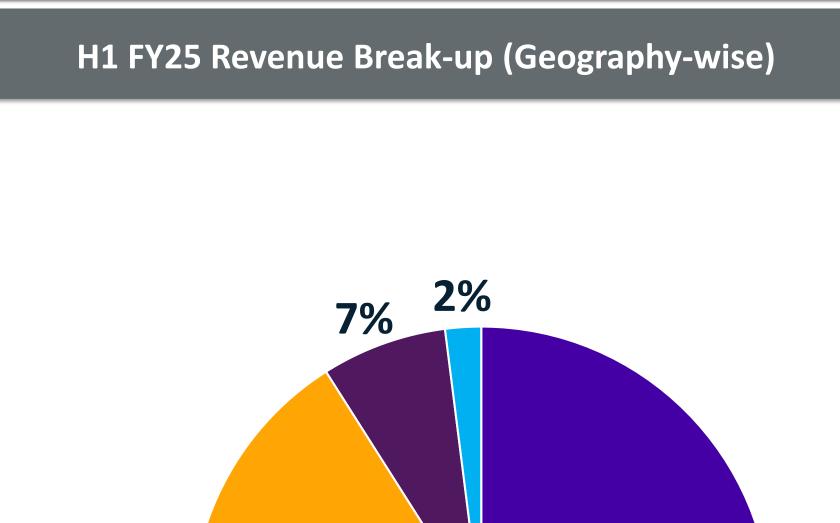


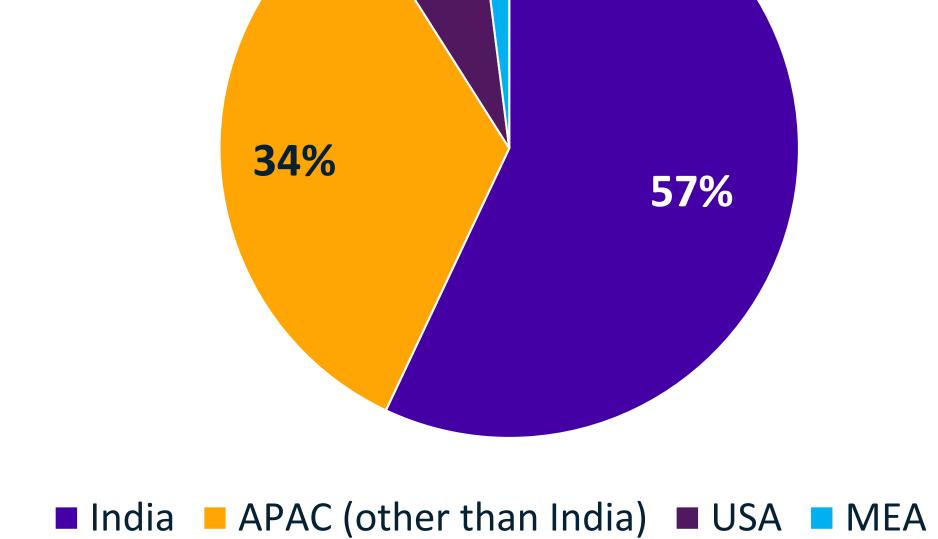


## **Key Statistics**





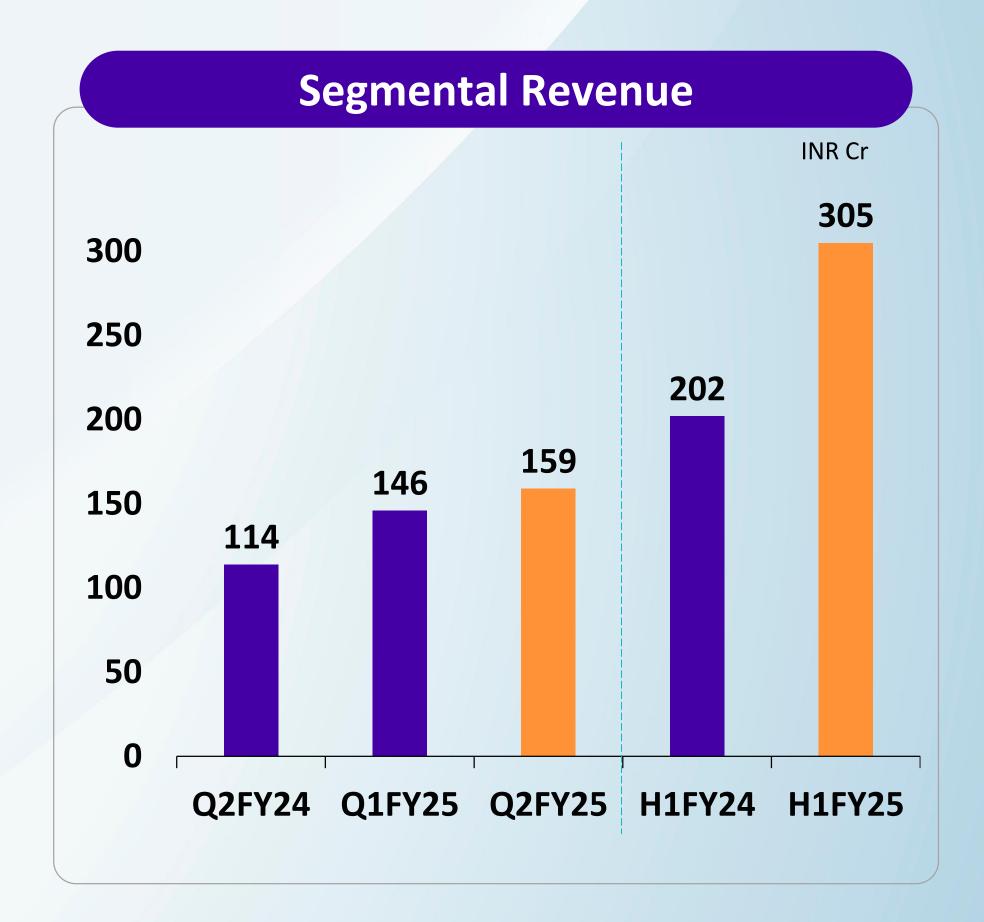




## Banking & Fintech



- Aurionpro Launched Next-Generation Transaction Banking Platform in Saudi Arabia, Secures First Win with One of the Leading Banks in the region
- Aurionpro Secured Major Deal with Malaysia's Leading Bank to Modernize its Corporate Lending Processes
- Aurionpro Payments announces going live as an online payment aggregator at Global Fintech Fest 2024 and launches range of next generation offerings including Auro Check, an innovative digital onboarding platform
- Integro Technologies, an Aurionpro Company, recognized as a Category Leader in five key Quadrants of Corporate Lending Chartis, a prominent independent research and advisory firm. his recognition highlights the innovation and cuttingedge solutions that continue to set Aurionpro apart in the industry
- Arya.ai, our latest acquisition, has achieved significant wins by securing deals with large banks in India for the rollout of its cutting-edge Al-driven solutions. Additionally, we have successfully activated use cases across various offerings of Aurionpro, reinforcing our position as a leading next-generation technology provider for banks and financial institutions
- OmniFin has secured new order wins in the Indian market and made a successful foray into the international arena with key wins in the Middle East region, marking a significant milestone in its growth trajectory



## Technology Innovation Group (TIG)

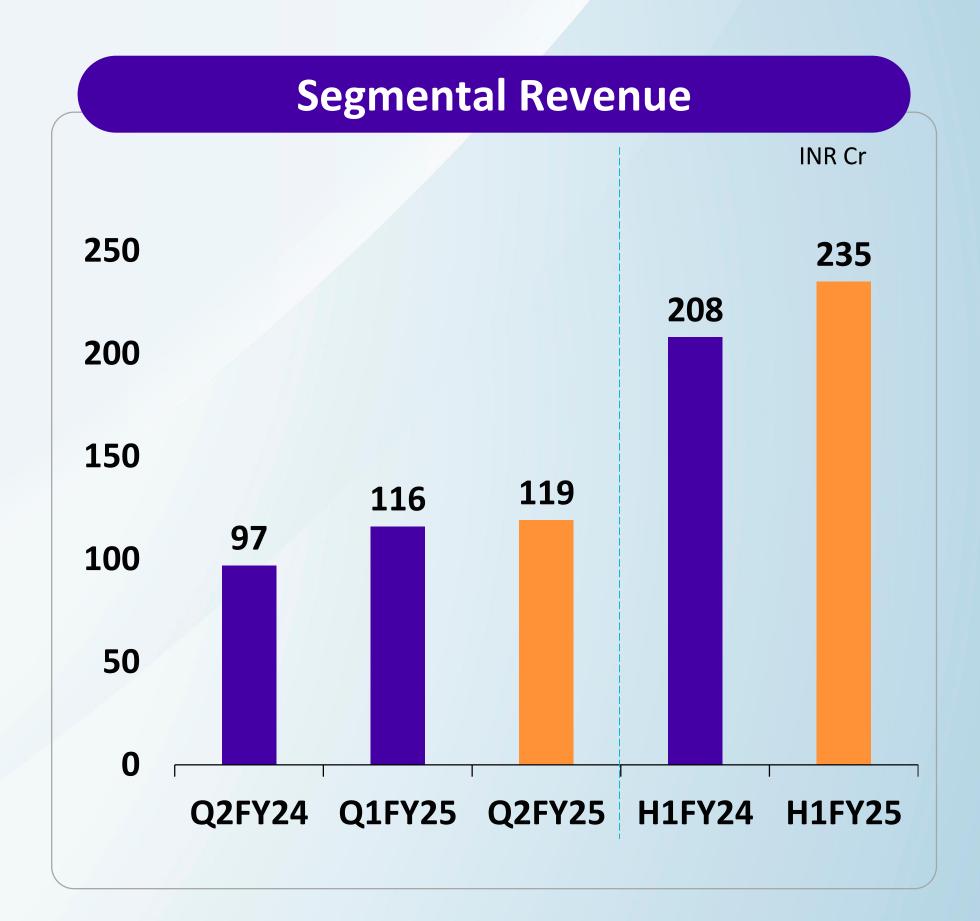


1

Aurionpro Secured Landmark Order to Deliver, Implement, and Maintain the Safe City Project for Panvel Municipal Corporation.

2

Bagged large orders for DC Design and Build from our partners, Webwerks and Iron Mountain, for building high performance computing DC in multiple metro cities of India



## Consolidated Profit & Loss



Particulars (INR Cr)	Q2 FY25	Q1 FY25	QoQ	Q2 FY24	YoY	H1 FY25	H1 FY4	YoY
Revenue from Operations	278	262	6%	211	32%	540	410	32%
Total Expenses	222	206		165		428	320	
EBITDA	56	56	2%	46	23%	112	90	25%
EBITDA %	20.3%	21.2%	(93 bps)	21.8%	(153 bps)	20.7%	21.9%	(121 bps)
Depreciation & Amortization	7	7		5		13	10	
Finance Cost	1	2		3		3	6	
Other Income	5	7		3		12	5	
PBT	53	54	-3%	41	30%	107	79	36%
Tax	7	9		7		17	14	
PAT	46	45	2%	34	34%	90	65	38%
PAT %	16.4%	17.0%	(69 bps)	16.1%	26 bps	16.7%	16.0%	84 bps
EPS (Basic in Rs.)	8.40	8.15		6.65		16.54	13.03	

## Balance Sheet

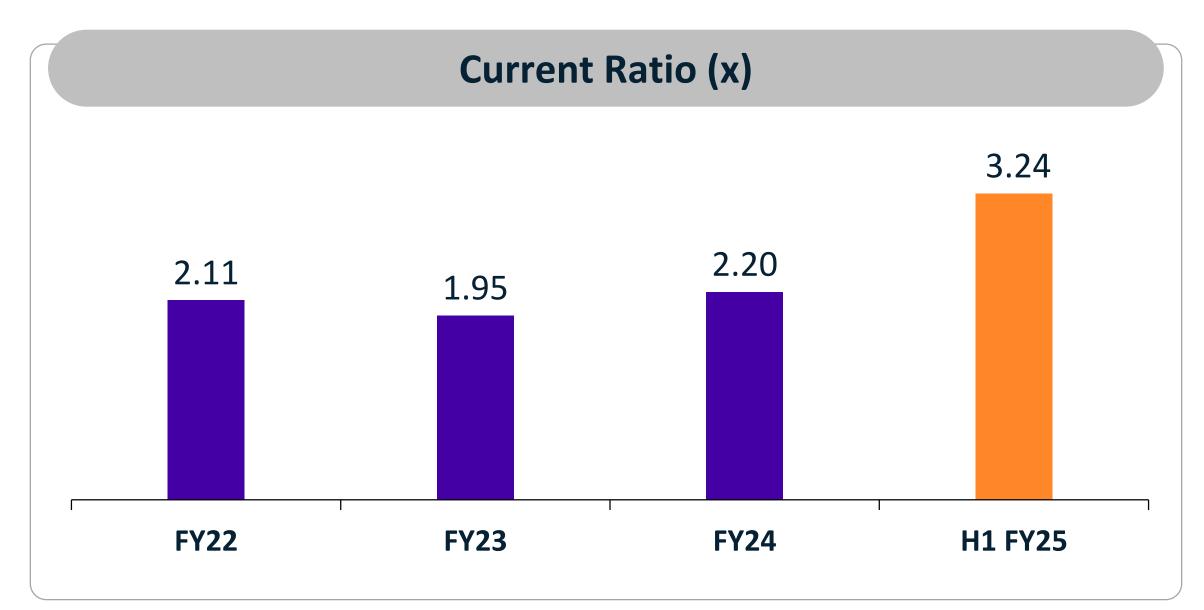


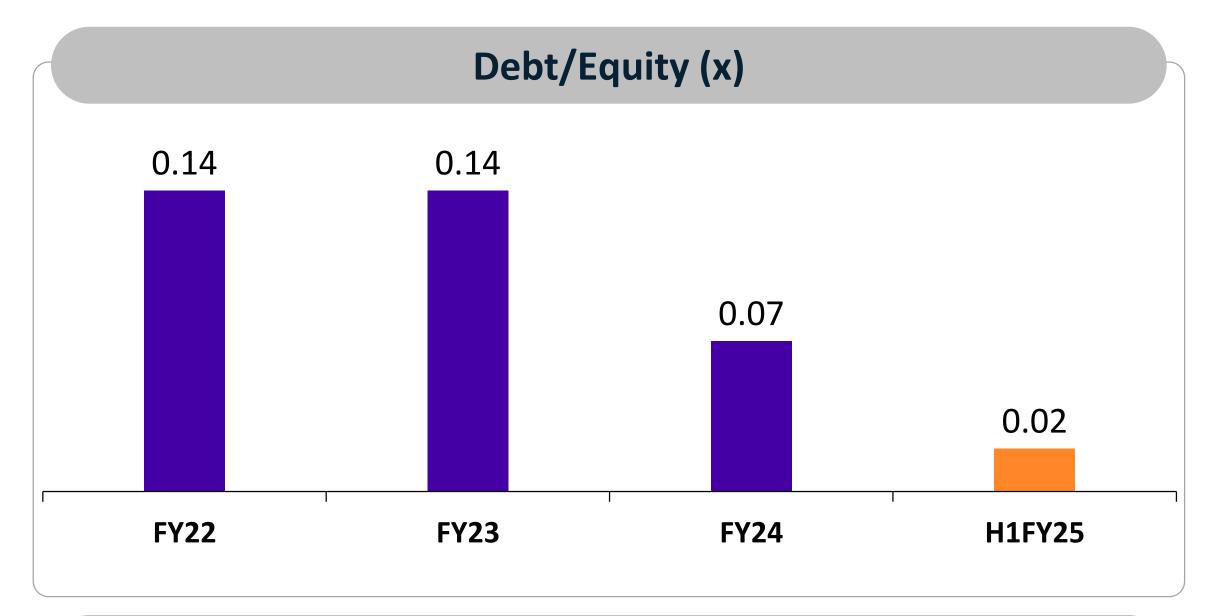
Particulars (INR Cr)	H1 FY25	FY24	
ASSETS			
Property, plant and equipment	111	86	
Capital work-in-progress	1	1	
Right of use assets	8	12	
Goodwill	392	315	
Other intangible assets	43	36	
Intangible Assets under Development	49	22	
Financial assets			
-Investments	0.1	0.1	
-Other financial assets	23	10	
Income Tax Assets (net)	15	9	
Deferred tax assets (net)	10	5	
Other non-current assets	12	6	
Sub-total -Non-Current Assets	664	502	
Inventories	37	33	
Financial assets			
-Trade receivables	319	291	
-Cash and cash equivalents	206	250	
-Bank balances (other than above)	126	19	
-Other financial assets	260	172	
-Other current assets	151	131	
Sub-total -Current Assets	1099	896	
TOTAL -ASSETS	1,763	1,398	

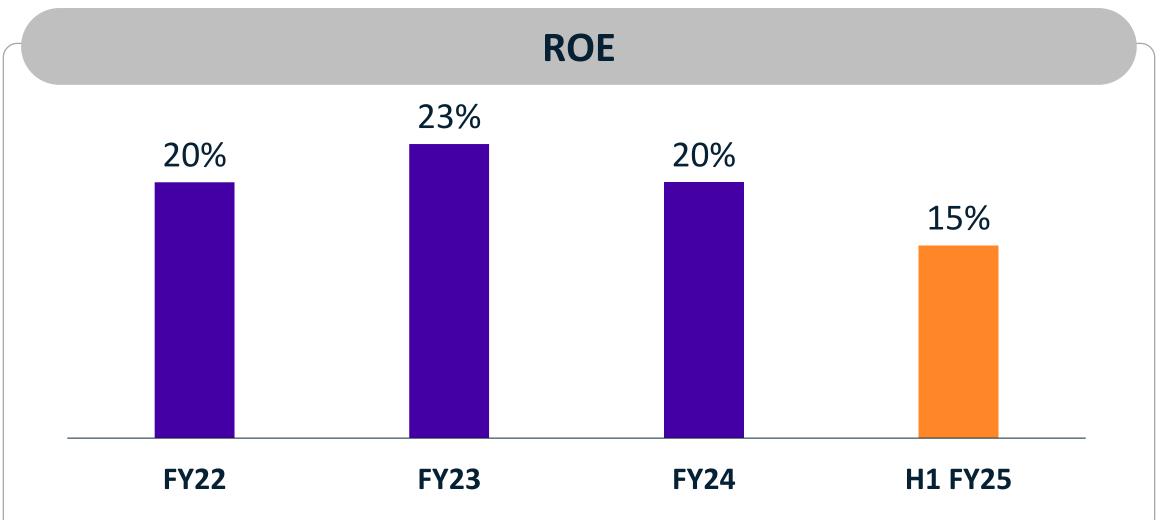
Particulars (INR Cr)	H1 FY25	FY24	
EQUITY AND LIABILITIES			
Equity Share capital	54	25	
Other equity	1313	905	
Equity attributable to Equity shareholders	1367	930	
Non Controlling Interest	18	16	
Total Equity	1385	946	
Non-current liabilities			
-Borrowings	2	4	
-Lease Liability	4	6	
-Other Financial liabilities	20	20	
-Provisions	7	6	
-Other Non-Current Liabilities	8	9	
Sub-total -Non-current liabilities	41	45	
Current liabilities			
Financial liabilities			
-Borrowings	21	65	
-Lease Liability	5	6	
-Trade payables	121	146	
-Other financial liabilities	80	112	
Other current liabilities	89	62	
Provisions	14	11	
Current tax liabilities (net)	7	4	
Sub-total -Current liabilities	338	407	
TOTAL -EQUITY AND LIABILITIES	1,763	1,398	

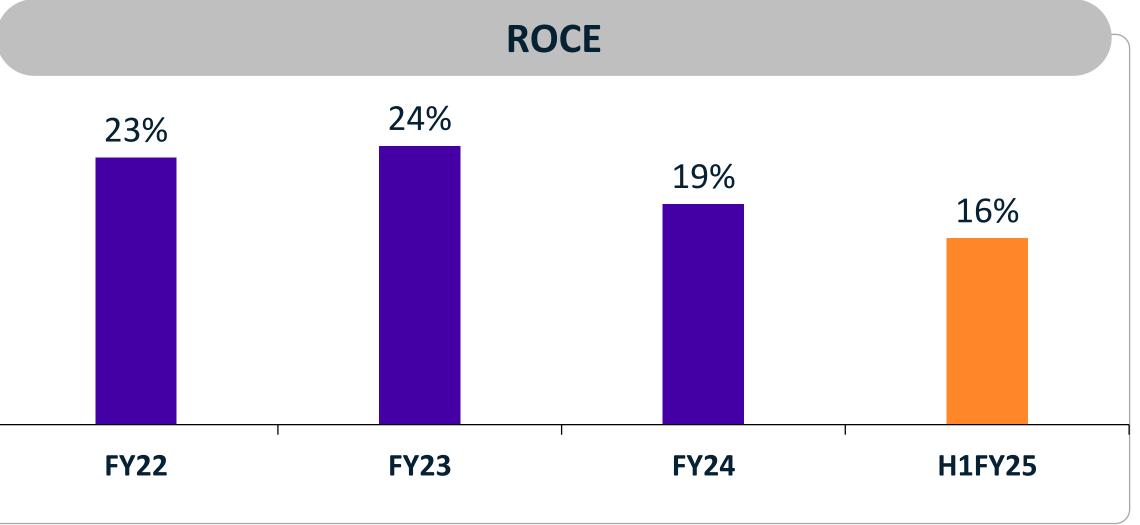
## **Key Ratios**



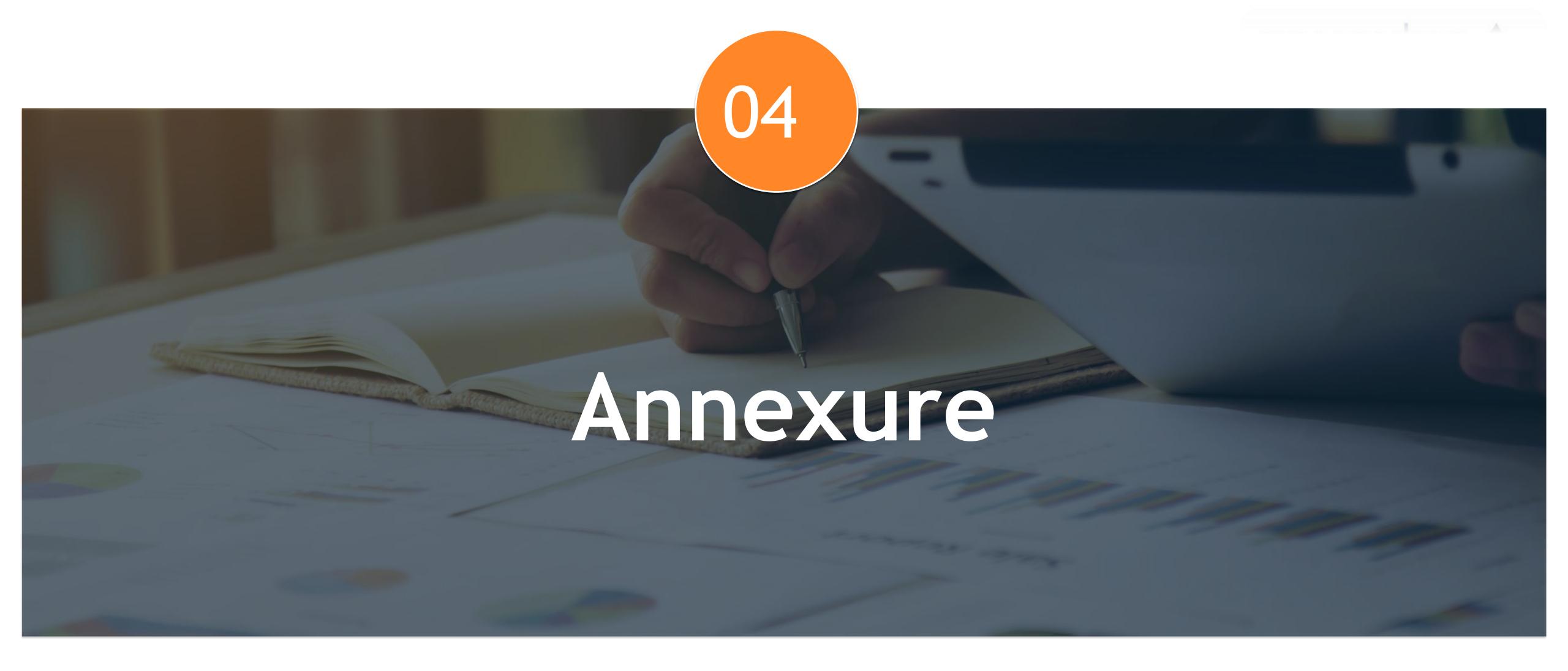












## Our Focus Areas





#### **Transaction Banking**

 Transaction banking platform that provides a comprehensive solution for full-spectrum corporate banking, giving a superior and consistent client experience.

#### **Lending Suite**

End-to-end Credit Risk
 Management Platform that
 boosts productivity, improves
 credit quality, and lowers
 operational risks.

#### **Transit Solutions**

 Redefining the tomorrow of connected and contactless transit systems in today with transit solutions

#### **Platform Services**

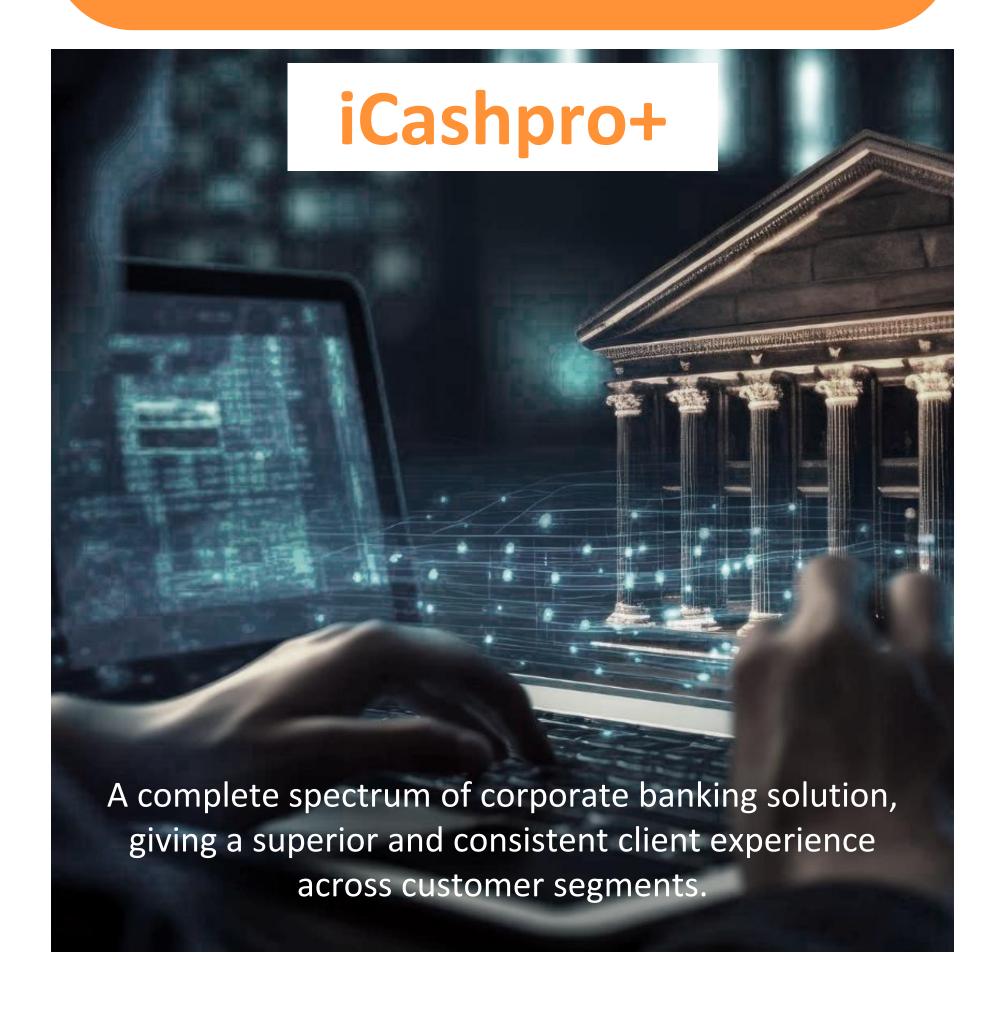
Consulting and integration
 service umbrella supporting
 Government-to-government
 transfer of technology,
 Consulting for Software
 Products, Managed IT Services
 for Software, Data Center &
 Hybrid Cloud Services

## (A) Transaction Banking





Benchmarked to handle
5 million transactions per hour



#### **Integrated Transaction Banking Encompassing**



Corporate
Internet Banking



Liquidity



**Payments** 



Financial Supply Chain



**Collections** 



**Trade Finance** 



Receivables Management



Forex Services



High Availability 24x7



Concurrency-6,000

## (B) Lending Suite





#### **Credit Risk Management Solution Universe**



Financial Analysis



Collaterals Management



Limits Management



Retail Loan Origination



Commercial Approval





**Commercial Pre Qualification** 



**Commercial Acceptance** 



Debt Recovery



**Commercial Post Approval** 


## (C) Transit Solutions



## Automated Fare Collection



**Automatic Gates** 



Intelligent Transport
Management System (ITMS)



Transit
Payment Solution



# **Optimized Smart City Operations**



Realizing advanced Digital
Urban Infrastructures
implementation aiding citizens
and civic authorities, using a
combination of disruptive
technologies backed by a
efficient service network.

## D) Platform Services - Data Center





## (D) Platform Services - Hybrid Cloud





#### **Consulting**

- Assessment Services
- Architecting Services
- Cloud Budgeting and Estimation
- Cloud Optimization
- POC
- Cloud Deployment Planning (Roadmap)
- Deployment Services



#### SOAR (only L1)

Policy, Design, Audit,
 Monitoring, Event Response and Continuous
 Improvement



#### **Deployment Services**

- Cloud Infra Deployment
- Security Implementation
- Performance and Resource Monitoring
- Resource Optimization
- Billing tools configuration



#### **Cloud Managed Services**

- SLA based onsite/remote operations.
- Continuous resource optimization
- DB Management Services
- DR/BCP reliability and resilience



#### **Migration Services**

- Workload Migration (laaS, PaaS)
- Data Migration



#### **High End Services (Roadmap)**

- Application Modernization
- Data Warehousing
- Security Policy and Posturing
- Security Audits

## Key Leadership and Board of Directors





Mr Paresh Zaveri
Chairman & Managing Director



Mr Ashish Rai
Vice Chairman & Group CEO



Mr Shekhar Mullatti
President & Global Head –
Banking



Mr Sanjay Bali
President & Global Head –
Tech Innovation Group




Mr Sanjay Varma


President & Global Head –

Fintech Solutions Group

#### **Board of Directors**



Mr Paresh Zaveri
Chairman &
Managing Director



Mr Amit Sheth
Co-Chairman &
Director



Mr Ashish Rai Vice Chairman & Group CEO



Mr Frank P. Osusky
Independent
Director



Dr Rajeev Uberoi Independent Director



Ms Sudha Bhushan
Independent
Director



Mr Ajay Sarupria
Director



# ADAPT With Us



+91-22-4040 7070



info@aurionpro.com

For any queries please contact:

Adfactors PR — Investor Relations Team

Aashvi Shah: aashvi.shah@adfactorspr.com