



Date: 16th December 2024

To,

National Stock Exchange of India Limited	BSE Limited
Exchange Plaza, Block G, C/1, Bandra Kurla	Phiroze Jeejeebhoy Towers,
Complex, Bandra (E), Mumbai – 400051	Dalal Street, Mumbai – 400001
Symbol: SAPPHIRE	Scrip Code: 543397

Dear Sir/Madam,

Subject: Corporate Presentation (Revised)

This has a reference to our intimation letter dated 5th November 2024, wherein the Company has submitted Corporate Presentation, inter-alia, to the Stock Exchanges.

In connection herewith, please find enclosed herewith revised corporate presentation, for the purpose of revision carried out in the following slide. The rest of the slides remain unchanged.

Slide No.	Particulars
26	Revision in Investor Relations Partner (Vogabe Advisors Private Limited)

The Investor's Company's Presentation will be available on website (www.sapphirefoods.in/investors-relation/corporate-presentation).

Request you to kindly take the same on record.

Thanking you, For Sapphire Foods India Limited

Sachin Dudam Company Secretary and Compliance Officer

Encl: a/a

info@sapphirefoods.in

www.sapphirefoods.in



SAPPHIRE FOODS INDIA LIMITED CORPORATE PRESENTATION — OCT'24



SAFE HARBOR













This presentation and the accompanying slides (the "Presentation"), which have been prepared by Sapphire Foods India Limited (the "Company"), have been prepared solely for information purposes and do not constitute any offer, recommendation or invitation to purchase or subscribe for any securities, and shall not form the basis or be relied on in connection with any contract or binding commitment what so ever. No offering of securities of the Company will be made except by means of a statutory offering document containing detailed information about the Company.

This Presentation has been prepared by the Company based on information and data which the Company considers reliable, but the Company makes no representation or warranty, express or implied, whatsoever, and no reliance shall be placed on, the truth, accuracy, completeness, fairness and reasonableness of the contents of this Presentation. This Presentation may not be all inclusive and may not contain all of the information that you may consider material. Any liability in respect of the contents of, or any omission from, this Presentation is expressly excluded

Certain matters discussed in this Presentation may contain statements regarding the Company's market opportunity and business prospects that are individually and collectively forward-looking statements. Such forward-looking statements are not guarantees of future performance and are subject to known and unknown risks, uncertainties and assumptions that are difficult to predict. These risks and uncertainties include, but are not limited to, the performance of the Indian economy and of the economies of various international markets, the performance of the industry in India and world-wide, competition, the company's ability to successfully implement its strategy, the Company's future levels of growth and expansion, technological implementation, changes and advancements, changes in Restaurant Sales, income or cash flows, the Company's market preferences and its exposure to market risks, as well as other risks. The Company's actual results, levels of activity, performance or achievements could differ materially and adversely from results expressed in or implied by this Presentation. The Company assumes no obligation to update any forward-looking information contained in this Presentation. Any forward-looking statements and projections made by third parties included in this Presentation are not adopted by the Company and the Company is not responsible for such third party statements and projections.

TABLE OF CONTENTS



1	SAPPHIRE FOODS AT A GLANCE	Page 4-6
2	FINANCIAL OVERVIEW	Page 7-12
3	SEGMENTAL PERFORMANCE - KFC INDIA - PIZZA HUT INDIA - SRI LANKA BUSINESS - UNIT ECONOMICS	Page 14-15 Page 16-17 Page 18 Page 19
4	GROWTH STRATEGY	Page 20-21
6	ESG	Page 22
7	MANAGEMENT, BOARD & SHAREHOLDING PATTERN	Page 23-25

SAPPHIRE FOODS AT A GLANCE

















YUM's Franchisee Operator in India, Sri Lanka and Maldives



Sri Lanka's Largest International QSR chain (1)



₹ 6,940 MN Q2FY25 Restaurant Sales



16.6% [18.2%] Q1FY25 EBITDA margin ₹ **1,152 MN [1,166]** Q2FY25





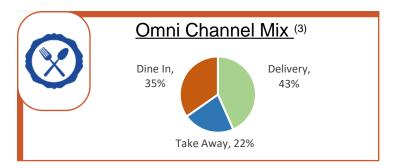




909 Total Restaurants Across India, Sri Lanka and Maldives (2)



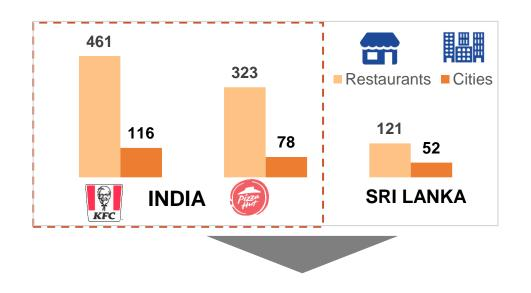
463 KFC Restaurants (2) 437 Pizza Hut Restaurants (2) 9 Taco Bell Restaurants (2)



EBITDA

JOURNEY OF SAPPHIRE FOODS BUILT A PLATFORM OF 909 OUTLETS (1)





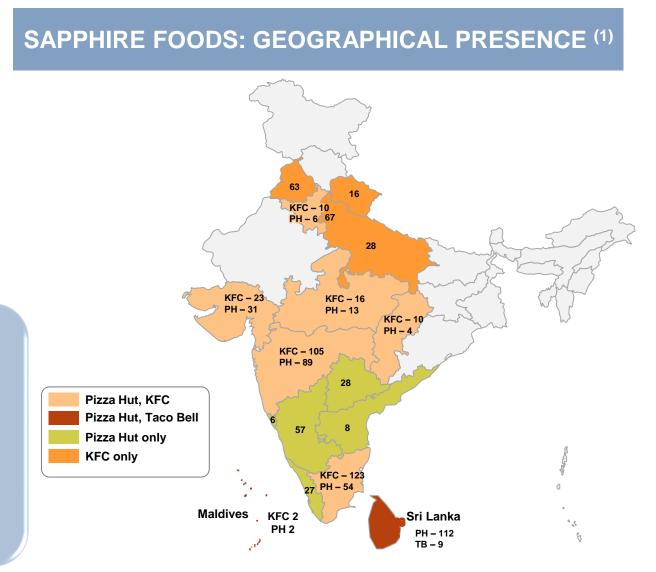
~ KFC and Pizza Hut Brands Operate in States that cover 56% of GDP (2)

KFC and Pizza Hut present in 10 and 11 states of India respectively

KFC and Pizza Hut present in 5 and 6 of the Top 8 cities of India respectively

Top 8 Cities in India contribute 87% of Chain Food Services Market (3)

33 Cities where 423 restaurants of both KFC and Pizza Hut are operated



THE SAPPHIRE STORY





Two global brands
(KFC & Pizza Hut) with Scale
& PAT profitability among
Top 3 QSR operators



Capability and capital to rapidly drive organic and inorganic growth plans

Value based work
culture, high on
governance enabled by
professional
management, board and
promoters



Execution Mindset
Great Customer
experience along with
Superior Back-end
operational excellence

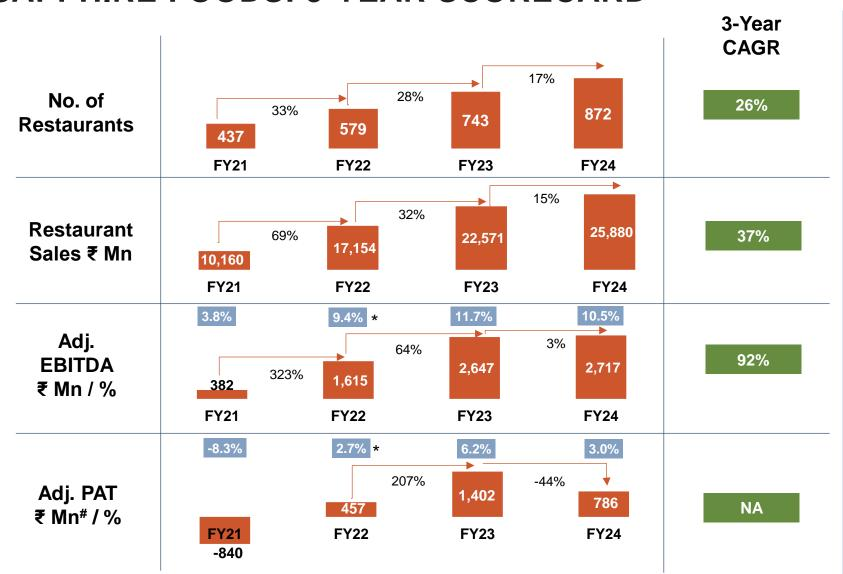


Optimal capital allocation drives new restaurant expansion model - focus on smaller sized omni-channel restaurants



FINANCIAL OVERVIEW

SAPPHIRE FOODS: 3-YEAR SCORECARD











Relentless Execution. Grit. Performance.

FY24 Highlights

- Sapphire has delivered the best all-round performance in the QSR industry (all parameters considered): Revenue scale & growth [15%], Adj. EBITDA margin [10.5%] & growth [3%] and New restaurant additions [129].
- Sapphire KFC delivered highest ever annual restaurant EBITDA margin %: 19.7%
- Sapphire KFC and Pizza Hut being recognized as among the top 3 franchisees of Yum globally on customer metrics and operating standards.
- Sapphire Foods is ranked No.1 QSR in India and at 95th percentile amongst QSR globally on Dow Jones Sustainability Index (DJSI).
- We achieved our best ever employee engagement score since inception and placed at 88th percentile amongst all companies surveyed worldwide by Gallup.

Adj. EBITDA and Adj. PAT is before Ind-AS 116 adjustments

^{*} Adj. EBITDA and Adj. PAT for FY22 have been normalized for additional incentive from Yum accrued in that year # Adj PAT excludes Deferred Tax Credit (DTC) of ₹1253 mn towards carried forward losses in SFIL in FY23. Post DTC the Adj PAT is ₹2.654 Mn

SUMMARY CONSOLIDATED FINANCIALS *Q2 FY25*

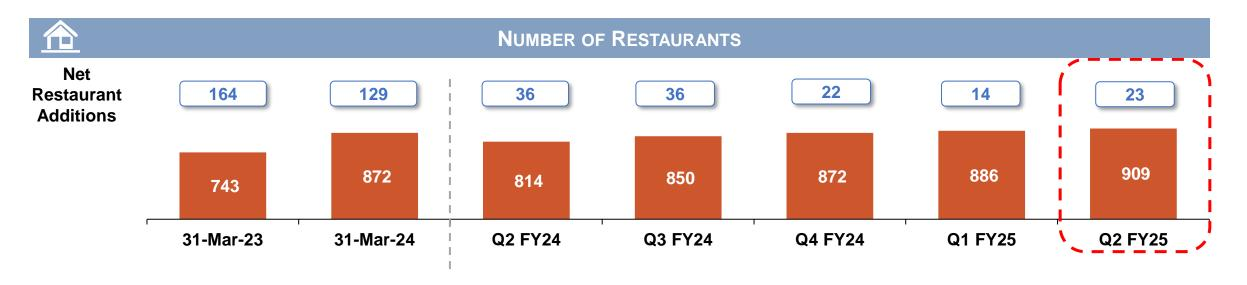


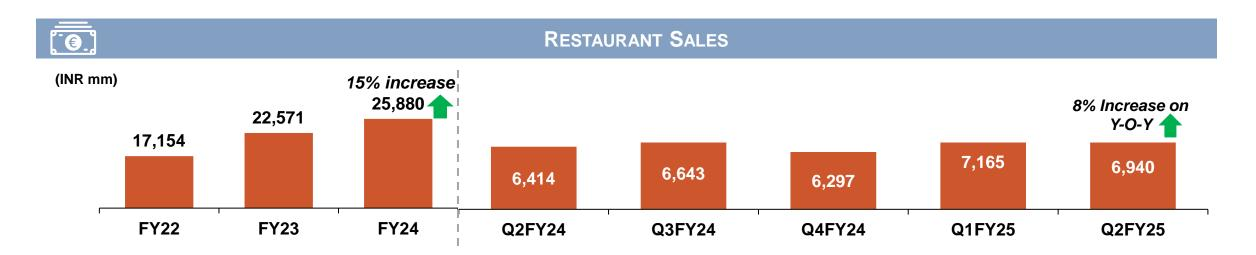
Particulars	Q2 FY25	Q2 FY24	Change YoY	6M FY25	6M FY24	Change YoY	FY24
Restaurant Sales ₹ mn	6,940	6,414	8 %	14,105	12,939	9%	25,880
Adj. EBITDA ₹ mn	590	678	-13%	1,298	1,450	-10%	2,717
%	8.5%	10.6%	-210 bps	9.2%	11.2%	-200 bps	10.5%
EBITDA ₹ mn	1,152	1,166	-1%	2,394	2,391	0 %	4,717
%	16.6%	18.2%	-160 bps	17.0%	18.5%	-150 bps	18.2%
Adj. PBT ₹ mn *	143	299	-52%	382	718	-47%	699
%	2.1%	4.7%	-260 bps	2.7%	5.5%	-280 bps	2.7%
PBT ₹ mn *	53	214	-75%	171	550	-69%	699
%	0.8%	3.3%	-250 bps	1.2%	4.3%	-310 bps	2.7%
Restaurant Additions	23	36		37	71	ĺ	129

Adj. EBITDA is before Ind-AS 116 adjustments

OPERATIONAL & FINANCIAL OVERVIEW

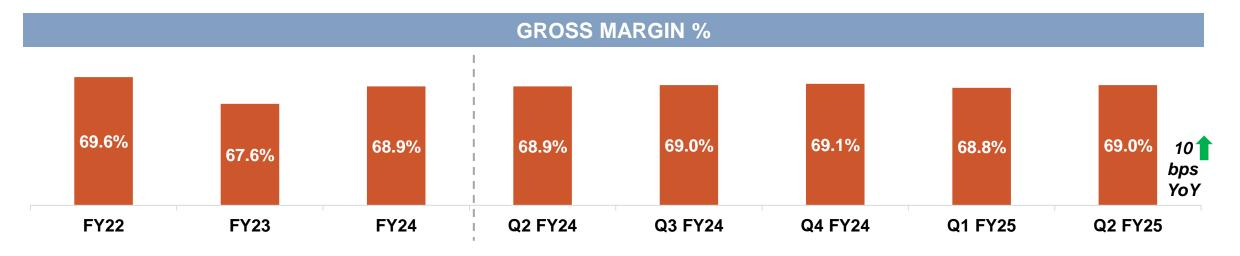


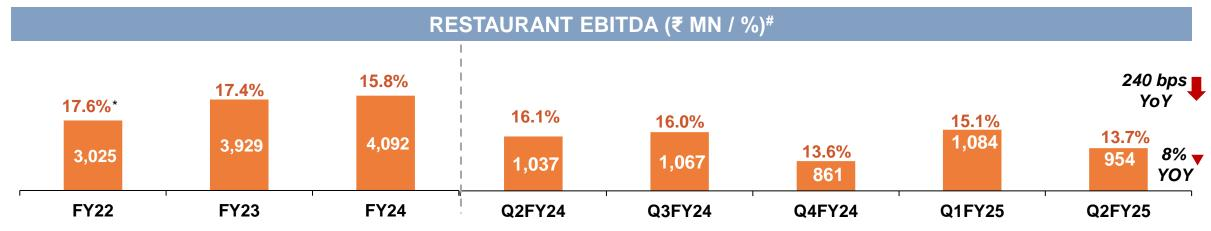




PROFITABILITY OVERVIEW







KEY Initiatives



Zero-based cost budgeting leading to permanent cost reduction



PACE SETTER program for benchmarking cost amongst restaurants



Optimization of restaurant size



Increase in revenue from Delivery from 21% in FY19 to 43% in Q2FY25

PROFITABILITY OVERVIEW







FY22



FY23

Zero-based cost budgeting leading to permanent cost reduction

FY24



Q2FY24

PACE SETTER program for benchmarking cost amongst restaurants

Q3FY24



Q4FY24

Optimization of restaurant size

Q1FY25



Increase in revenue from Delivery from 21% in FY19 to 43% in Q2FY25

Q2FY25



SEGMENTAL PERFORMANCE

KFC BRAND PRIORITIES



Fried Chicken Category Relevance | Craveable taste | Value



Enhance Fried Chicken Category Relevance

- Build lunch day part occasions through variety, value and mass media advertising



Craveable Taste

Launch of Chicken Roll sauce variants (Classic, Korean, Thai, Tandoori, Spicy)



Value

- Address critical price points of ₹99/-, ₹149/- & ₹ 399/through snacking and meal options



Frictionless Customer Experience

- Digital Kiosks
- KFC App
- Partnering with aggregators



Operational Excellence

- 7 Minutes express pickup
- Achieved >4.0 consumer ratings at aggregate level across Swiggy, Zomato & Google



Improve Accessibility

- On track to double the restaurant count in ~3 years (base Dec'21 count)

CORE COMPOSITION OF OUR BUSINESS: KFC INDIA





Net restaurant additions of 19 in Q2FY25.

UPDATE ON PIZZA HUT ACTION PLAN



Actionable	Status	Comment
A. Build Brand:		
- Product Innovation	One Comp Control Life And Final State Control	Launched Melts, Thin Crust Pizza and revamped Pasta range in Mar-24 Launched Momo Mia Pizza & Appetizers in Oct-24
- Enhanced Marketing Investments		Doubled spends on TV, OTT, Digital & OOH segments vs last year
B. Grow Dine In / Home Service:		
Operations		Dragon Tail (kitchen planning tool) resulting in improvement in customer service metrics
- Operations		Achieved >4.0 consumer ratings at aggregate level across Swiggy, Zomato & Google
- Building Occasions	LATE-NIGHT CRAVINGS? WE GOT YOU. NOW DELIVERING TILL 3AM.	Lunch, late night & alternate channel activation underway
C. Real Estate	and the	Cautious store expansion approach continues.

After seeing a 17% sequential QoQ upliftment in ADS in Q1, Pizza Hut ADS has remained stable in Q2. We remain confident of the Brand revival in the medium-term basis above actions.

CORE COMPOSITION OF OUR BUSINESS: PIZZA HUT INDIA

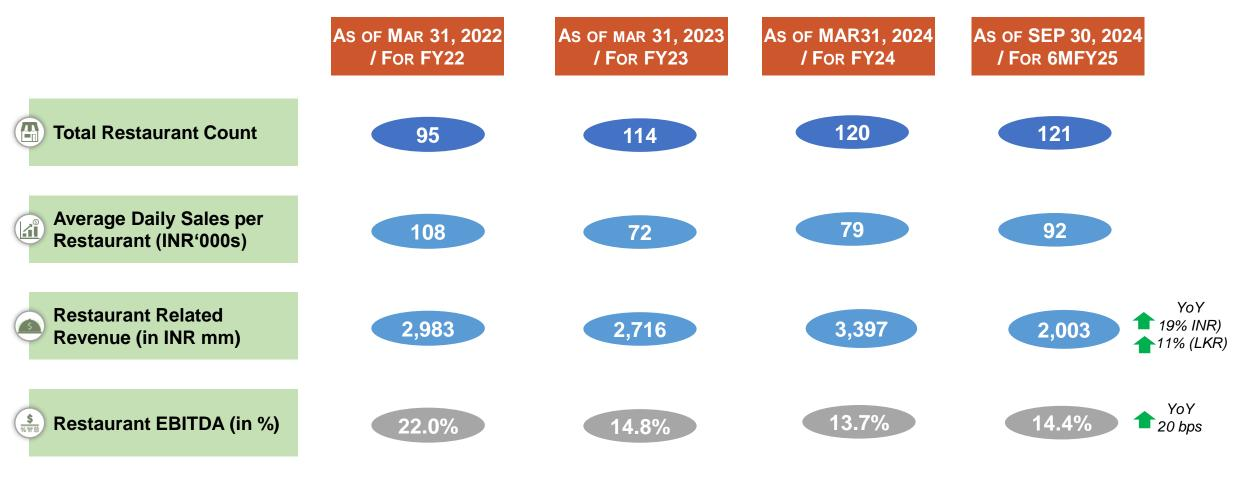




Net restaurant additions of 3 in Q2FY25.

CORE COMPOSITION OF OUR BUSINESS: SRI LANKA OPERATIONS





Net restaurant additions of 1 in Q2FY25

UNIT ECONOMICS





INDIA

INDIA

Avg Size of Restaurant (in Sq. ft.)

Average Daily Sales per Restaurant

(in ₹ '000)



As of 31-Mar-19 **Current** ~ 1,500 2,736 Reduction in Avg

Restaurant size ~45% **FY19 FY23 FY24** 125 135 125 **FY23** FY24 **FY19** 12.7%

Restaurant **EBITDA** %



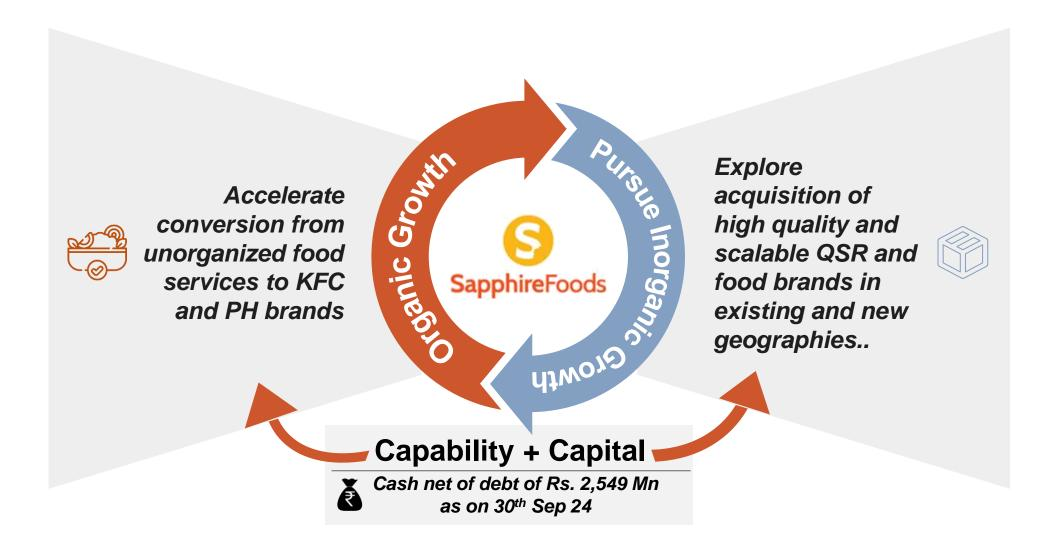
19.7% 19.4%

As of 31-Mar-19 **Current** ~ 1,200 2,427 Reduction in Avg Restaurant size ~45% **FY19 FY23 FY24** 61 58 46 **FY19 FY23 FY24** 7.5% 13.3% 4.9%

In Pizza Hut 1,000 sqft. restaurants rolled out for densification. We expect this will be around 10-15% of our new restaurants going forward

WELL POSITIONED TO CAPTURE FUTURE OPPORTUNITIES





SCALABILITY IN FOOD BUSINESS



SAPPHIRE FOODS' 7 MANTRAS TO DRIVE SCALABILITY IN FOOD BUSINESS

Centre of plate / meal / daily consumption Difficult to make at home

Brand differentiation – provenance story

Production processes do not need 'chefs'

Value-for-money

Quick service

Omni-channel worthy

ESG











SAPPHIRE FOODS INDIA LIMITED

HIGHLIGHTS

- Published our 3rd ESG Report under GRI, SASB and BRSR
 Standards
- Only Indian QSR Company to publish full-fledged ESG Report aligned with global ESG frameworks.
- Obtained limited assurance on our BRSR and ESG Report on a voluntary basis.



Received **IGBC** (Indian Green building Council) Gold Certification for one of our KFC restaurant.

The only Company in Indian QSR and Retail segment to attain this feat.

https://www.sapphirefoods.in/storage/app/media/SFIL-ESG%20Report%202023-24.pdf

MANAGEMENT TEAM













RIGHT PEOPLE IN KEY SEATS

MANAGEMENT TEAM WITH DIVERSE EXPERIENCES



Deepak Taluja CEO - KFC



Vikrant Vohra CEO – Pizza Hut



Vijay Jain CFO



Nandita Bapat Head - Projects



Priya Adiseshan Chief People Officer



Amar Patel Chief Tech Officer



Ashu Khanna **Head Supply** Chain



Niraj Patil Head Legal and Liaison



Puneet Bhatia Head Business Development

BOARD OF DIRECTORS













OUR DIRECTORS



Sunil Chandiramani Chairman and Independent Director



Sanjay Purohit Whole Time Director and Group CEO



Sumeet Narang Non-Executive Nominee Director



Deepa Wadhwa Independent Director



Vinod Nambiar Non-Executive Nominee Director



Vikram Agarwal Non-Executive Nominee Director



Annu Aggarwal Independent Director



Rohitt Mutthoo Non-Executive Nominee Director



Kabir Thakur Non-Executive Nominee Director

INTERNAL AUDIT

STATUTORY AUDIT

ESG

Protiviti

SRBC & Co LLP

Assisted by PWC

SHAREHOLDING PATTERN



Shareholding Pattern (As on 30 th Sept 2024)	% Holding
Promoters & Promoter Group	26.2
Foreign Portfolio Investors / Non-Resident Indians	31.9
Domestic – Mutual Funds Insurance Companies	35.8
AIF, Resident Individuals & Others	6.2
Total	100.0

















THANK YOU

Company:



Sapphire Foods India Limited

CIN: L55204MH2009PLC197005

Mr. Kaushik Vankadkar

Email ID: kaushik.vankadkar@sapphirefoods.in

www.sapphirefoods.in

Investor Relations Partner:



Vogabe Advisors Private Limited

Ms. Himani Singla

Email ID: sapphirefoods@vogabe.com

+91 9569926021

www.vogabe.com