

एन एम डी सी लिमिटेड NMDC Limited (भारत सरकार का उद्यम) (A GOVT. OF INDIA ENTERPRISE)

पंजीकृत कार्यालय : 'खनिज भवन', 10-3-311/ए, कैसल हिल्स, मासाब टैंक, हैदराबाद - 500 028. Regd. Office : 'Khanij Bhavan' 10-3-311/A, Castle Hills, Masab Tank, Hyderabad - 500 028. नैगम पहचान संख्या / Corporate Identity Number : L13100TG1958 GOI 001674

#### No.18(5)/2025-Sectt.

#### 6<sup>th</sup> February 2025

<b>BSE Limited</b> Phiroze Jeejeebhoy Towers	National Stock Exchange of India Limited	Calcutta Stock Exchange Limited
Dalal Street, Mumbai – 400001	Exchange Plaza, C-1, Block G, Bandra-Kurla Complex, Bandra	7, Lyons Range, Murgighata, Dalhousie, Kolkata, West
Equity Scrip ID: 526371	(East), Mumbai – 400051	Bengal 700001
	Scrip ID: NMDC	Scrip ID: 24131

Dear Sir / Madam,

#### Sub: <u>Corporate Investors' Presentation on the Company's Performance for the</u> <u>quarter and nine months ended 31<sup>st</sup> December 2024.</u>

#### Ref: <u>Regulation 30 of SEBI (Listing Obligations and Disclosure Requirements)</u> <u>Regulations, 2015.</u>

With regard to the captioned subject, please find enclosed the Corporate Investors' Presentation on the Company's Performance for the quarter and nine months ended 31<sup>st</sup> December 2024.

This is for your kind information.

Yours faithfully,

for NMDC Limited

(Pravin Shekhar) Company Secretary & Compliance Officer

Encl:- As above.

# NMDC Limited Financial Results FY 2024-25 (9M)



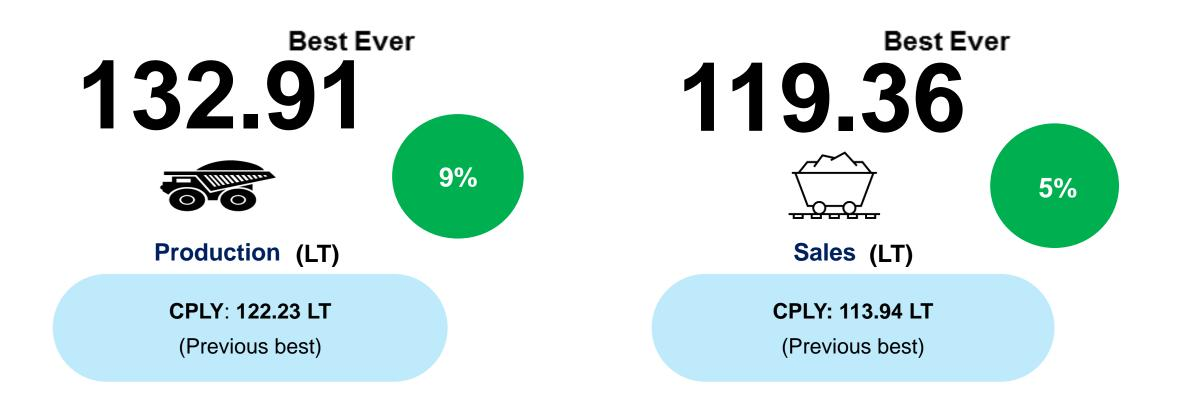
STATIST HIS CONTRACT LA LA LA



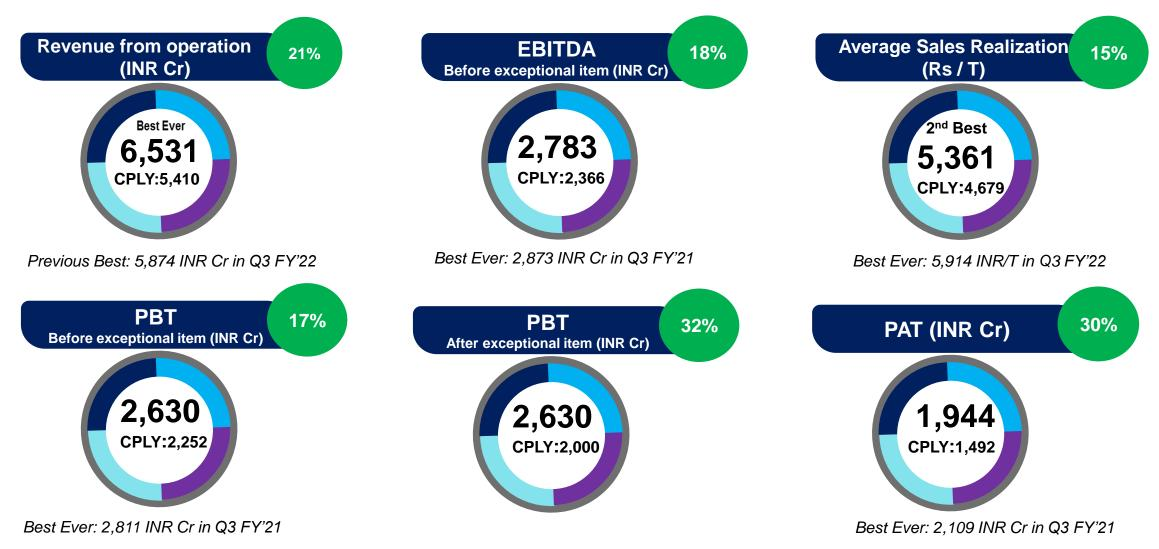
#### **Disclaimer**

- This presentation is issued by NMDC Limited (the "**Company**") for general information purposes only, without regard to specific objectives, suitability, financial situations and needs of any particular person and does not constitute any recommendation or form part of any offer or invitation or inducement to sell or issue, or any solicitation of any offer to purchase or subscribe for, any securities of the Company, nor shall it or any part of it or the fact of its distribution form the basis of, or be relied on in connection with, any contract or commitment therefor. This presentation does not solicit any action based on the material contained herein. Nothing in this presentation is intended by the Company to be construed as legal, accounting or tax advice.
- This presentation has been prepared by the Company based upon information available in the public domain. This presentation has not been approved and will not or may not be
  reviewed or approved by any statutory or regulatory authority in India or by any Stock Exchange in India. This presentation may include statements which may constitute forward-looking
  statements. The actual results could differ materially from those projected in any such forward-looking statements because of various factors. The Company assumes no responsibility to
  publicly amend, modify or revise any forward-looking statements, on the basis of any subsequent developments, information or events, or otherwise.
- This presentation contains certain forward-looking statements relating to the business, financial performance, strategy and results of the Company and/or the industry in which it operates. Forward-looking statements are statements concerning future circumstances and results, and any other statements that are not historical facts, sometimes identified by the words "believes", "expects", "predicts", "intends", "projects", "plans", "estimates", "aims", "foresees", "anticipates", "targets", and similar expressions. The forward-looking statements, including those cited from third party sources, contained in this presentation are based on numerous assumptions and are uncertain and subject to risks. A multitude of factors including, but not limited to, changes in demand, competition and technology, can cause actual events, performance or results to differ significantly from any anticipated development. Neither the Company nor its affiliates or advisors or representatives nor any of its or their parent or subsidiary undertakings or any such person's officers or employees guarantees that the assumptions underlying such forward-looking statements are free from errors nor does either accept any responsibility for the future accuracy of the forward-looking statements contained in this Presentation or the actual occurrence of the forecasted developments. Forward-looking statements speak only as of the date of this presentation. As a result, the Company expressly disclaims any obligation or undertaking to release any update or revisions to any forward-looking statements in this presentation as a result of any change in expectations or any change in events, conditions, assumptions or circumstances on which these forward looking statements are based.
- The information contained in these materials has not been independently verified. None of the Company, its Directors, Promoter or affiliates, nor any of its or their respective employees, advisers or representatives or any other person accepts any responsibility or liability whatsoever, whether arising in tort, contract or otherwise, for any errors, omissions or inaccuracies in such information or opinions or for any loss, cost or damage suffered or incurred howsoever arising, directly or indirectly, from any use of this document or its contents or otherwise in connection with this document, and makes no representation or warranty, express or implied, for the contents of this document including its accuracy, fairness, completeness or verification or for any other statement made or purported to be made by any of them, or on behalf of them, and nothing in this document or at this presentation shall be relied upon as a promise or representation in this respect, whether as to the past or the future. Past performance is not a guide for future performance. The information contained in this presentation as a result of new information, future events or otherwise. Any person/ party intending to provide finance/ invest in the shares/ businesses of the Company shall do so after seeking their own professional advice and after carrying out their own due diligence procedure to ensure that they are making an informed decision.
- This presentation is strictly confidential and may not be copied or disseminated, in whole or in part, and in any manner or for any purpose. No person is authorized to give any information or to make any representation not contained in or inconsistent with this presentation and if given or made, such information or representation must not be relied upon as having been authorized by any person. Failure to comply with this restriction may constitute a violation of the applicable securities laws. This presentation is not intended for distribution or publication in the United States. Neither this document nor any part or copy of it may be distributed, directly or indirectly, in the United States. The distribution of this document in certain jurisdictions may be restricted by law and persons in to whose possession this presentation comes should inform themselves about and observe any such restrictions. By reviewing this presentation, you agree to be bound by the foregoing limitations. You further represent and agree that (i) you are located outside the United States and you are permitted under the laws of your jurisdiction to receive this presentation or (ii) you are located in the United States and are a "qualified institutional buyer" (as defined in Rule 144A under the Securities Act of 1933, as amended (the "Securities Act").
- This presentation is not an offer to sell or a solicitation of any offer to buy the securities of the Company in the United States or in any other jurisdiction where such offer or sale would be unlawful. Securities may not be offered, sold, resold, pledged, delivered, distributed or transferred, directly or indirectly, in to or within the United States absent registration under the Securities Act, except pursuant to an exemption from, or in a transaction not subject to, the registration requirements of the Securities Act and in compliance with any applicable securities laws of any state or other jurisdiction of the United States. The Company's securities have not been and will not be registered under the Securities Act.

### Physical Performance in FY25 (Q3 V/S Q3 CPLY)




## Financial Performance in FY25 (Q3 V/S Q3 CPLY)



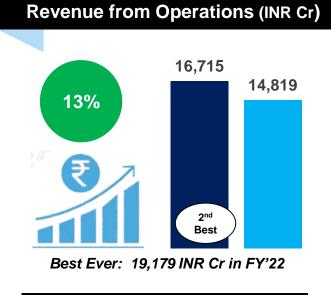
## *Performance of FY25 (Q3) v/s FY24 (Q3)*

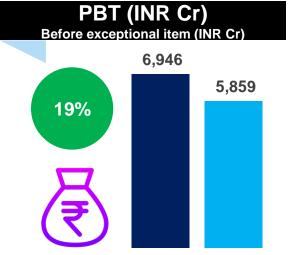
Financials Rs. Crore **Particulars** 2024-25 2023-24 Variance (%) (Q3) (Q3) Iron Ore Production (LT) 132.91 122.23 10.68 9% Iron Ore Sales (LT) 119.36 113.94 5.42 5% Average Domestic Realisation (Rs./T) 5,361 4,679 682 15% Iron ore Sales 6,399 5,331 1,068 20% **Revenue from Operations** 6,531 5,410 1121 21% Interest Income from Deposits with Banks 266 247 19 8% Other Income 108 89 19 21% Total Income 6,905 5,746 1,159 20% Royalty & Other Levy 1.404 1.086 318 29% 1.628 1.235 393 Additional Royalty 32% **Operational Expenses** 1.582 1.252 330 26% Stock Adjustment (79) (339) (260) 329% Total Expenses (including discontinued operations) 4,275 3,495 22% 780 EBITDA & Margin (%) 2,783 (43%) 2,366 (44%) 417 18% Profit Before Tax and exceptional item 2,630 2,252 378 17% **Exceptional expenditure** (252) 252 (100%) -Profit Before Tax and after exceptional item 2,630 2,000 630 32% **Profit After Tax** 1,944 1,492 452 30%

## Physical Performance in FY25 (9M V/S 9M CPLY)

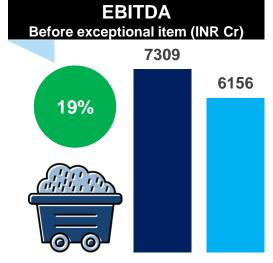


### Financial Performance in FY25 (9M v/s 9M CPLY)

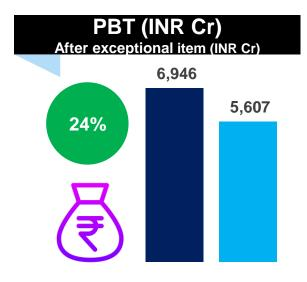


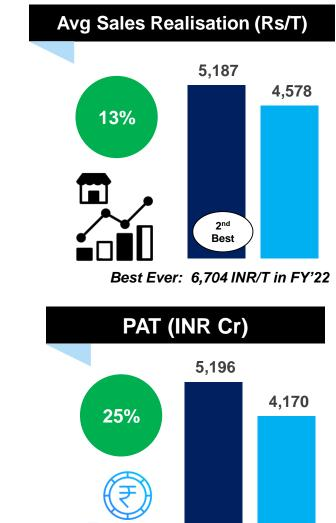


Best Ever: 10,101 INR Cr in FY'22



Best Ever: 10,290 INR Cr in FY'22





Best Ever: 7,583 INR Cr in FY'22 FY'25 FY'24

#### Performance of FY25 (9M) v/s FY24 (9M) Financials Rs. Crore

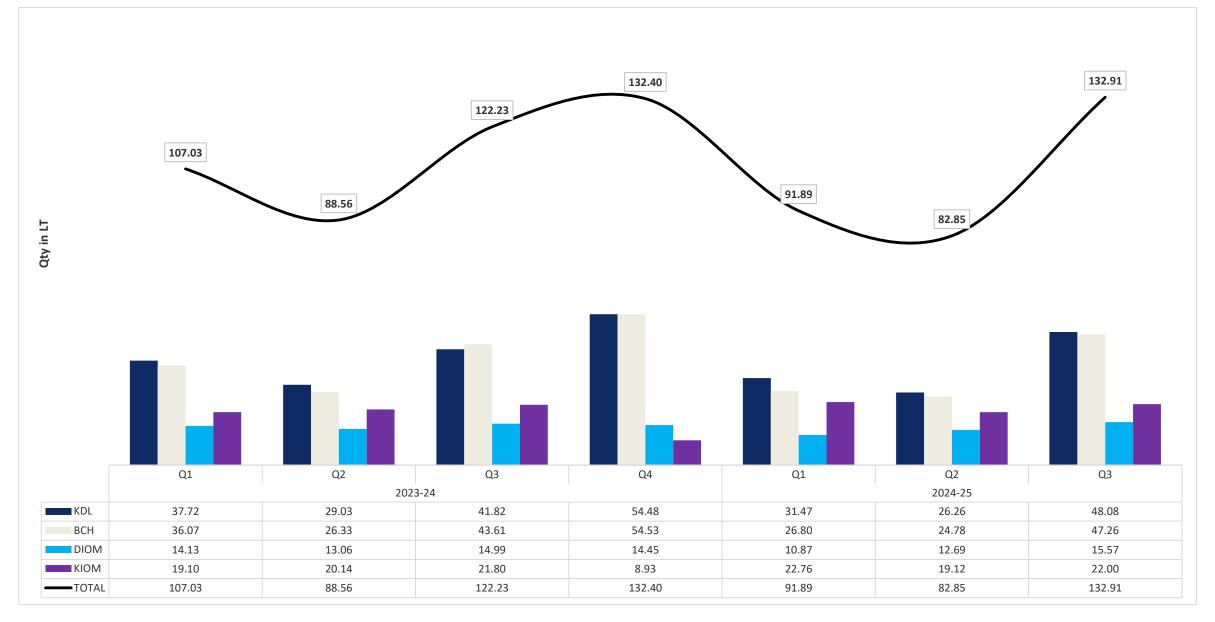
Particulars	2024-25 (9M)	2023-24 (9M)	Variance	(%)
Iron Ore Production (LT)	307.65	317.82	(10.17)	(3%)
Iron Ore Sales (LT)	317.36	319.40	(2.04)	(1%)
Average Domestic Realisation (Rs./T)	5,187	4,578	609	13%
Iron ore Sales	16,461	14,622	1,839	13%
Revenue from Operations	16,715	14,819	1,896	13%
Interest Income from Deposits with Banks	774	679	95	14%
Other Income	326	259	67	26%
Total Income	17,815	15,757	2,058	13%
Royalty & Other Levy	3,174	2,877	297	10%
Additional Royalty	3,631	3,268	363	11%
Operational Expenses	3,965	3,475	490	14%
Stock Adjustment	99	277	(178)	(64%)
Total Expenses (including discontinued operations)	10,869	9,897	972	10%
EBITDA & Margin (%) before exceptional item	7,309 (44%)	6,156 (42%)	1,153	19%
PBT before exceptional item	6,946	5,859	1,087	19%
Exceptional item	-	(252)	252	(100%)
PBT after exceptional item	6,946	5,607	1,339	24%
Profit After Tax	5,196	4,170	1,026	25%

### Performance of FY25 (Q3) v/s FY25 (Q2) Finar

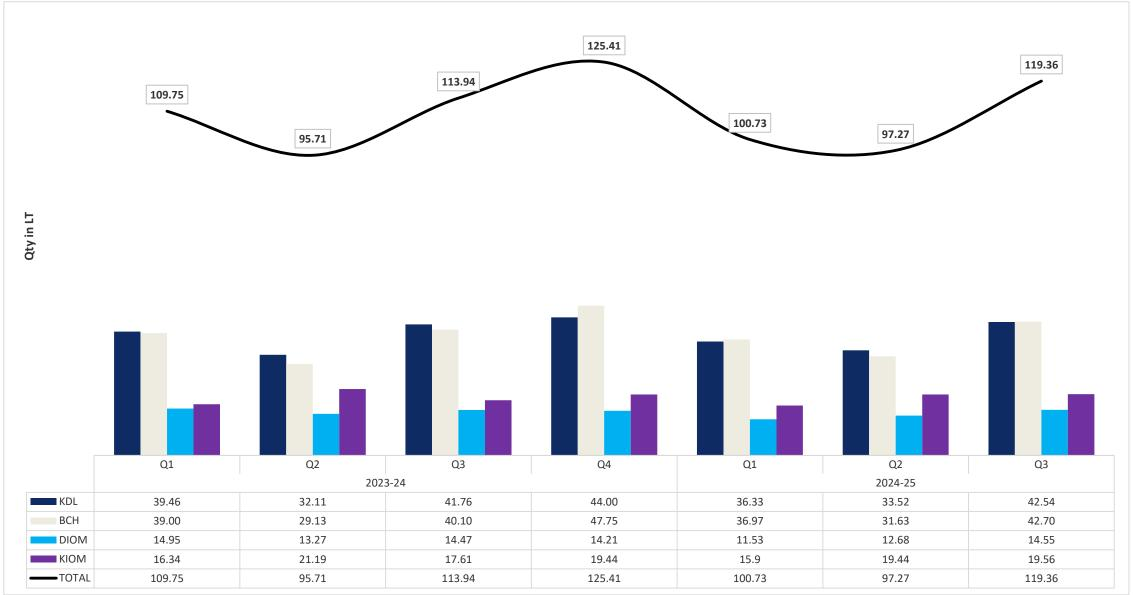
Financials Rs. Crore
----------------------

Particulars	2024-25 (Q3)	2024-25 (Q2)	Variance	(%)
Iron Ore Production (LT)	132.91	82.85	50.06	60%
Iron Ore Sales (LT)	119.36	97.27	22.09	23%
Average Domestic Realisation (Rs./T)	5,361	4,852	509	10%
Iron ore Sales	6,399	4,720	1679	36%
Revenue from Operations	6,531	4,807	1,724	36%
Interest Income	266	263	3	1%
Other Income	108	97	11	11%
Total Income	6,905	5,167	1,738	34%
Royalty & Other Levy	1,404	823	581	71%
Additional Royalty	1,628	927	701	76%
Operational Expenses	1,582	1,250	332	27%
Stock Adjustment	(339)	480	(819)	(171%)
Total Expenses (including discontinued operations)	4,275	3,480	795	23%
EBITDA & Margin (%)	2,783 (43%)	1,801 (37%)	982	55%
Profit Before Tax	2,630	1,687	943	56%
Profit After Tax	1,944	1,269	675	53%

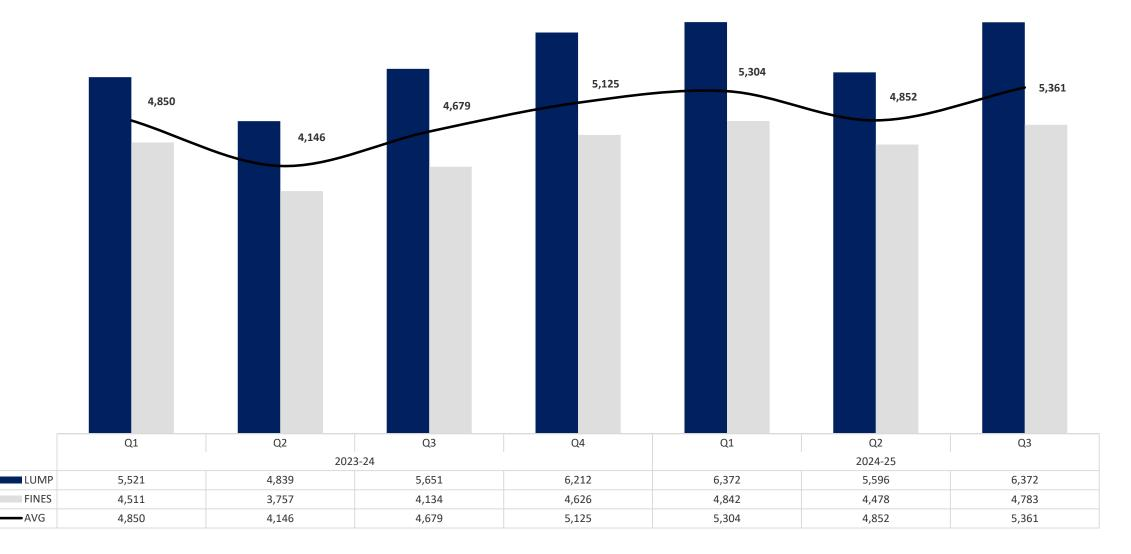
### **Quarterly Iron Ore Production Trend**



#### **Quarterly Iron Ore Sales Trend**



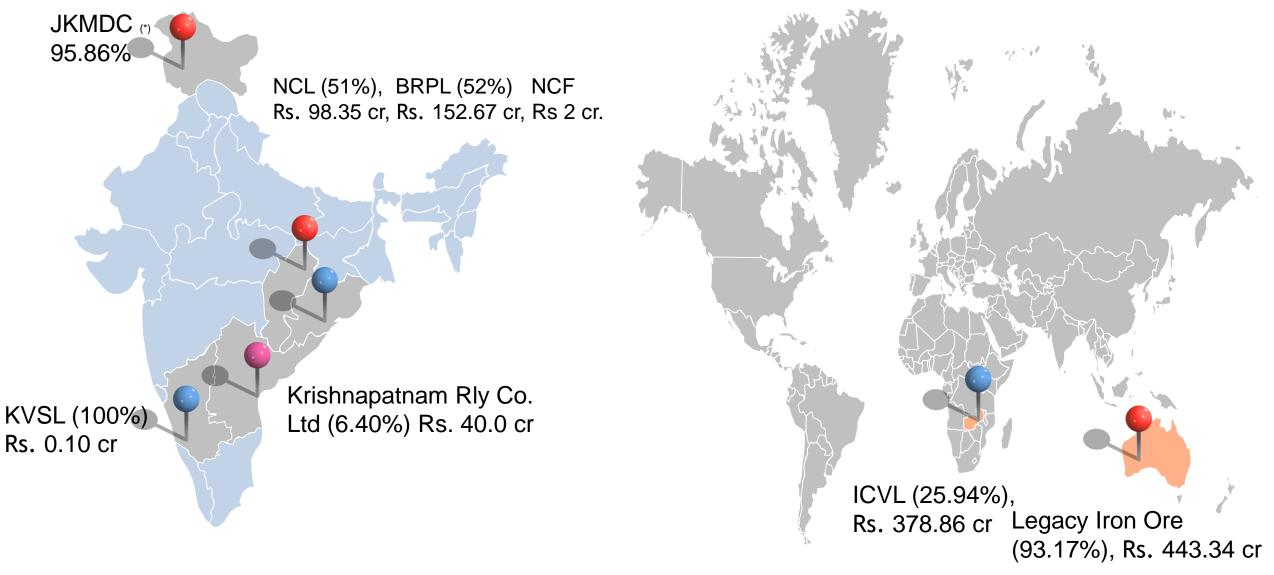
### Average Domestic Price of Iron Ore (Overall)



### Details of Top 25 Shareholders as on 31-12-2024

SI. No.	Shareholder	No. of Shares	% Holding
1	PRESIDENT OF INDIA	5344900713	60.79
2	LIFE INSURANCE CORPORATION OF INDIA	488273121	5.55
3	SBI CONTRA FUND	93299084	1.06
4	ADITYA BIRLA SUN LIFE TRUSTEE PRIVATE LIMITED A/C ADITYA BIRLA SUN LIFE MANUFACTURING EQUITY FUND	77875809	0.89
5	MIRAE ASSET NIFTY MIDCAP 150 ETF	62927522	0.72
6	UTI LARGE & MID CAP FUND	51416951	0.58
7	VANGUARD TOTAL INTERNATIONAL STOCK INDEX FUND	48354279	0.55
8	ICICI PRUDENTIAL LIFE INSURANCE COMPANY LIMITED	45719263	0.52
9	VANGUARD EMERGING MARKETS STOCK INDEX FUND, A SERIES OF VANGUARD INTERNATIONAL EQUITY INDEX FUNDS	43366419	0.49
10	SBI LIFE INSURANCE CO. LTD	39370263	0.45
11	EDELWEISS NIFTY500 MULTICAP MOMENTUM QUALITY 50 ETF	38918007	0.44
12	QUANT MUTUAL FUND - QUANT MID CAP FUND	37242000	0.42
13	ICICI PRUDENTIAL MANUFACTURING FUND	34843967	0.4
14	BANDHAN MULTI ASSET ALLOCATION FUND	30699869	0.35
15	NIPPON LIFE INDIA TRUSTEE LTD-A/C NIPPON INDIA GROWTH FUND	30240419	0.34
16	MIRAE ASSET MIDCAP FUND	29357121	0.33
17	GOVERNMENT OF SINGAPORE	27600651	0.31
18	ISHARES CORE MSCI EMERGING MARKETS ETF	27249990	0.31
19	VANGUARD FIDUCIARY TRUST COMPANY INSTITUTIONAL TOTAL INTERNATIONAL STOCK MARKET INDEX TRUST II	24645104	0.28
20	WISDOMTREE INDIA INVESTMENT PORTFOLIO, INC.	23867385	0.27
21	DSP EQUITY SAVINGS FUND	23341696	0.27
22	KOTAK MAHINDRA TRUSTEE CO LTD A/C KOTAK NIFTY MIDCAP 150 MOMENTUM 50 INDEX FUND	22593028	0.26
23	TATA NIFTY MIDCAP 150 MOMENTUM 50 INDEX FUND	22533901	0.26
24	ARTEMIS SMARTGARP GLOBAL EMERGING MARKETS EQUITY FUND	20820000	0.24
25	ISHARES MSCI INDIA ETF	20609157	0.23
	Total:	6710065719	76.31

#### Major Investment in Subsidiaries, JVs & Associates



(\*) Investment derated

#### Total Investments - Rs. 1,115.36 crore

Map is for general reference purpose only

Chhattisgarh Mega Steel Ltd - Rs 0.01 cr, JNMDC - Rs 0.01 cr, Investment in co-operative society - Rs 0.02 cr



# MDC Mines India Shines



#Ispati Irada